# Appendix A Organizational Element Supporting Documents

# **Appendix A: Organizational Element Supporting Documents**

# **Appendix A Documents**

- 1. Table of sewer staff names and phone numbers
- 2. City of Los Altos organization chart (February 2015)

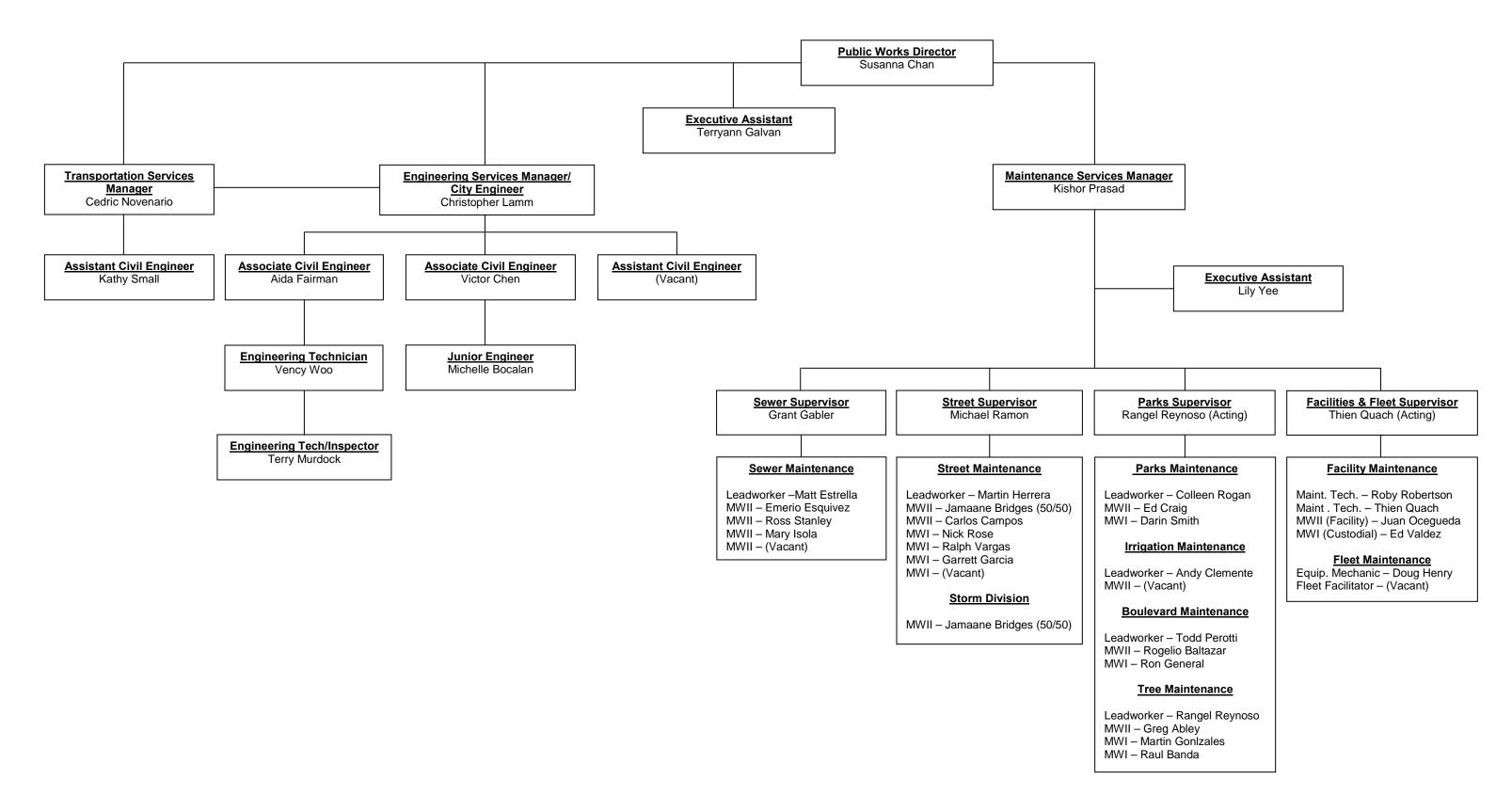
# 1. Names and phone numbers of Sewer Staff


Position	Name	Telephone Number
Public Works Director	Susanna Chan	(650) 947-2621
Engineering Services Manager/City Engineer	Chris Lamm	(650) 947-2624
Associate Civil Engineer	Aida Fairman	(650) 947-2603
Maintenance Services Manager	Kishor Prasad	(650) 947-2871
Sewer Supervisor	Grant Gabler	(650) 947-2873
Sewer Leadworker	Matt Estrella	(650) 947-2785
Maintenance Worker II	Emerio Esquivez	(650) 947-2785
	Mary Isola	"
	Ross Stanley	"
	(Vacant)	"



# **PUBLIC WORKS DEPARTMENT**

February 2015





Appendix B Legal Authority Element Supporting Documents

# **Appendix B: Legal Authority Element Supporting Documents**

# **Appendix B Documents**

- 1. Title 10 (Public Services) of the City Municipal Code
- 2. Diagram illustrating lateral maintenance responsibilities
- 3. Agreement between the City of Lost Altos and the City of Mountain View
- 4. Agreement between the City of Los Altos and the Town of Los Altos
- 5. Agreement between the City of Los Altos and Santa Clara County

Appendix B – Document 1
Title 10 (Public Services) of the City Municipal Code



# Los Altos, CA

Browse

**Q** Results

- ← Los Altos, California Code of Ordinances
- SUPPLEMENT HISTORY TABLE

# ► Title 10 - PUBLIC SERVICES

- **■** Chapter 10.04 SEWER SERVICE SYSTEM GENERALLY
- Chapter 10.08 SEWER SYSTEM PROTECTION REGULATIONS
- **■** Chapter 10.12 SEWER SYSTEM FEES AND CHARGES
- Chapter 10.16 STORMWATER POLLUTION PREVENTION MEASURES

# Title 10 - PUBLIC SERVICES

# Chapter 10.04 - SEWER SERVICE SYSTEM GENERALLY

Article 1. - General Provisions

10.04.010 - Rules and regulations.

10.04.020 - Purpose.

10.04.030 - Violation.

10.04.040 - Relief on application.

10.04.050 - Relief on own motion.

10.04.060 - Superintendent, compensation.

10.04.070 - Permits and fees.

Article 2. - Use of Public Sewers Required

10.04.080 - Disposal of wastes.

10.04.090 - Treatment of wastes required.

10.04.100 - Unlawful disposal.

10.04.110 - Occupancy prohibited.

10.04.120 - Sewer required.

Article 3. - Private Sewage Disposal

- 10.04.130 Sewer not available.
- 10.04.140 Permit required.
- 10.04.150 Inspection required.
- 10.04.160 Design requirements.
- 10.04.170 Abandonment of facilities.
- 10.04.180 Cost of maintenance by owner.
- 10.04.190 Additional requirements.
- Article 4. Building Sewer, Lateral Sewers, and Connections
- 10.04.200 Permit required.
- 10.04.210 Construction requirements.
- 10.04.220 Minimum size and slope.
- 10.04.230 Separate sewers.
- 10.04.240 Old building sewers.
- 10.04.250 Cleanouts.
- 10.04.260 Sewer too low.
- 10.04.270 Connection to public sewer.
- 10.04.280 Protection of excavation.
- 10.04.290 Maintenance of sewer laterals.
- 10.04.300 Testing.
- Article 5. Permits and Fees
- 10.04.310 Permits required.
- 10.04.320 Applications for permits.
- 10.04.330 Compliance with permits.
- 10.04.340 Agreement.
- 10.04.350 Disposition of fees.
- 10.04.360 All work to be inspected.
- 10.04.370 Notification.
- 10.04.380 Condemned work.
- 10.04.390 All costs paid by owner.
- 10.04.400 Outside sewers.
- 10.04.410 Permit optional.
- 10.04.420 Special outside agreements.

10.04.430 - Street excavation permit.

10.04.440 - Liability.

10.04.450 - Time limit on permits.

Article 6. - Enforcement

10.04.460 - Violation.

10.04.470 - Public nuisance.

10.04.480 - Disconnection.

10.04.490 - Public nuisance, abatement.

10.04.500 - Liability for violation.

Article 7. - Miscellaneous Provisions

10.04.510 - Protection from damage.

10.04.520 - Powers and authorities of superintendent.

# Chapter 10.08 - SEWER SYSTEM PROTECTION REGULATIONS

10.08.010 - Purpose.

10.08.020 - Definitions.

10.08.030 - Responsibility of the engineer.

10.08.040 - Industrial waste discharge permit.

10.08.050 - Industrial waste discharge permit procedure.

10.08.060 - Compliance schedule.

10.08.070 - New sources.

10.08.080 - Reporting requirements for all permitted discharges.

10.08.090 - Personnel orientation.

10.08.100 - Modification, suspension or revocation of industrial wastes discharge permit.

10.08.110 - Permit issuance, denial, modification, revocation, or suspension hearing.

10.08.120 - Waste sampling locations.

10.08.130 - Discharger monitoring.

10.08.140 - Trucker's discharge permit.

10.08.150 - Limitations on point of discharge.

10.08.160 - Storage of hazardous materials above sinks or drains.

10.08.170 - Confidentiality.

10.08.180 - Accidental discharge prevention.

10.08.190 - Discharger self-monitoring.

- 10.08.200 Prohibitions.
- 10.08.210 Copper-based root control chemicals.
- 10.08.220 Grease disposal prohibited.
- 10.08.230 Unpolluted water.
- 10.08.240 Standards.
- 10.08.250 Requirements for photographic materials processing.
- 10.08.260 Requirements for dental facilities that remove or place amalgam fillings.
- 10.08.270 Vehicle service facilities.
- 10.08.280 Grease removal device required.
- 10.08.290 Prohibition against dilution.
- 10.08.300 Standards for other industrial wastes.
- 10.08.310 Damage to facilities.
- 10.08.320 Enforcement.
- 10.08.330 Compliance with the pretreatment regulations.
- 10.08.340 City right to terminate discharge.
- 10.08.350 Noncompliance and increased loading reporting.
- 10.08.360 Construction requirements.
- 10.08.370 Use of storm sewers required.
- 10.08.380 Swimming pools.
- 10.08.390 Non-stormwater discharges.
- 10.08.400 Requirements for machine shops.
- 10.08.410 Requirements for cooling systems, pools, spas and fountains.
- 10.08.420 Additional copper limitations for industrial waste.
- 10.08.430 Requirements for construction operations.
- 10.08.440 Enforcement—Criminal penalties.
- 10.08.450 Enforcement—Judicial civil penalties.
- 10.08.460 Enforcement—Administrative civil penalties.
- 10.08.470 Enforcement—Notice of noncompliance.
- 10.08.480 Public notification of violations.
- 10.08.490 Alternate materials and methods.

# Chapter 10.12 - SEWER SYSTEM FEES AND CHARGES

Article 1. - General

- 10.12.010 Permit required.
- 10.12.020 Fee schedule—Inspections.
- 10.12.030 Connection charges.
- 10.12.040 Violation.
- Article 2. Method of Computing and Collecting Special Sewer Connection Charges for Connection
- to Sewer Mains and Facilities Constructed Pursuant to Special Assessment Proceedings
- 10.12.050 Purpose of article.
- 10.12.060 Special connection charge.
- 10.12.070 Computation of special connection charge.
- 10.12.080 Effect of article.
- Article 3. Sewer Service Charges
- 10.12.090 Short title.
- 10.12.100 Authority.
- 10.12.110 Definitions.
- 10.12.120 Sewer service charge imposed.
- 10.12.130 Rate.
- 10.12.135 Assignment of equivalent dwelling units.
- 10.12.140 Estimation of sewer use.
- 10.12.150 Election to collect on tax roll.
- 10.12.160 Preparation of report.
- 10.12.170 Consideration of report and approval of charges.
- 10.12.180 Effect of approval and filing of charges.
- 10.12.190 Compensation of county.
- 10.12.200 Alternative collection method.
- 10.12.210 Appeal of sewer use estimation.
- 10.12.220 Use of proceeds.
- 10.12.230 Reserved.
- Article 4. Mandatory Sewer Service
- 10.12.240 Connections mandatory.
- 10.12.250 Disconnections.
- 10.12.260 Abatement.

# Chapter 10.16 - STORMWATER POLLUTION PREVENTION MEASURES

- 10.16.010 Purposes and intent.
- 10.16.020 Definitions.
- 10.16.030 Permanent stormwater pollution prevention measures required.
- 10.16.031 Hydromodification management measures required.
- 10.16.034 Limitations on use of infiltration devices.
- 10.16.036 Required site design measures for small projects and detached single-family home projects.
- 10.16.038 Administrative guidelines.
- 10.16.040 Inspection and maintenance.
- 10.16.050 Monitoring and reporting.
- 10.16.060 Enforcement and penalties.

#### Source:

https://www.municode.com/library/#!/ca/los\_altos/codes/code\_of\_ordinances?nodeId=SUHITA\_TIT10PUSE

#### Chapter 10.04 - SEWER SERVICE SYSTEM GENERALLY

Sections:

**Article 1. - General Provisions** 

#### 10.04.010 - Rules and regulations.

- A. The rules and regulations contained in this chapter respecting sewer construction and disposal of sewage and drainage of buildings and connection to the sewage works of the city are hereby adopted. All work in respect thereto shall be performed as herein required and not otherwise.
- B. All plumbing systems shall be designed and constructed so that the connection with the building sewer shall be at either the side or front of the house.
- C. In all cases where a public sewer is not available, the applicant shall construct a dry building sewer extending from the plumbing system to the front property line. All dry building sewers shall be tested and capped in accordance with applicable laws. Precise measurements shall be taken in order to locate accurately the property line end of the dry building sewers and shall be filed with the city engineer.
- D. In addition a two inch by two inch redwood stake shall be placed vertically over the property line end of the dry building sewer and extend to within six inches of the ground surface.
- E. All plumbing systems shall be designed so that sewage may be handled through the building sewer to the property line at a minimum depth of four feet. Depths greater than four feet shall be in accordance with the sewer master plan and shall be approved by the city engineer. Where the plumbing system terminates at the side of the house, the applicant shall install such fittings, as are acceptable to the building inspector, which fittings shall be easily adaptable to connecting the plumbing system to the building sewer when public sewers become available.

(Prior code § 5-5.201)

#### 10.04.020 - Purpose.

This chapter is intended to provide rules and regulations for the use and construction of sanitary sewer facilities hereafter installed, altered or repaired within the city. This chapter shall not apply retroactively and, in the event of an alteration or repair hereafter made, it shall apply only to the new materials and methods used therein.

(Prior code § 5-5.202)

#### 10.04.030 - Violation.

It shall be unlawful for any person to connect to, construct, install or provide, maintain or use any means of sewage disposal from any building in the city other than by connection to a public sewer, except in the manner as in this chapter provided.

(Prior code § 5-5.203)

#### 10.04.040 - Relief on application.

A. When any person, by reason of special circumstances, is of the opinion that any provision of this chapter is unjust or inequitable as applied to his premises, he may make written application to the council stating the special circumstances, citing the provision complained of, and requesting suspension

- of modification of that provision as applied to his premises.
- B. If such application is approved, the council, by resolution, may suspend or modify the provision complained of, as applied to such premises, to be effective as of the date of the application and continuing for such period as it finds necessary.

(Prior code § 5-5.04)

# 10.04.050 - Relief on own motion.

The council, on its own motion, may find that by reason of special circumstances any provision, of this regulation and chapter should be suspended or modified as applied to a particular premise and, by resolution, may order such suspension or modification for such premises during the period of such special circumstances, or any part thereof.

(Prior code § 5-5.205)

# 10.04.060 - Superintendent, compensation.

The council shall employ a fit and qualified person to perform the duties of inspecting the installation, connection, maintenance and use of all side sewers, public sewers, private sewers and facilities in connection therewith to be known as the sewer superintendent. The person so employed shall receive as compensation for his services a sum to be fixed by the council for making inspections required to be made by the orders and regulations enacted and ordered by the council from time to time and as required by this chapter. He shall serve at the pleasure of the council and may be another official of the city.

(Prior code § 5-5.206)

#### 10.04.070 - Permits and fees.

No public sewer, side sewer, building sewer or other sewerage facility shall be installed, altered or repaired within the city until a permit for the work has been obtained from the city and all fees paid in accordance with the requirements of Article 5 of this chapter.

(Prior code § 5-5.207)

#### Article 2. - Use of Public Sewers Required

#### 10.04.080 - Disposal of wastes.

It shall be unlawful for any person to place, deposit, or permit to be deposited upon public or private property within the city any human or animal excrement, garbage or other objectionable waste.

(Prior code § 5-5.301)

# 10.04.090 - Treatment of wastes required.

It shall be unlawful to discharge into any stream or watercourse any sewage, industrial wastes, or other polluted waters, except where suitable treatment has been provided in accordance with the provisions of this chapter.

(Prior code § 5-5.302)

#### 10.04.100 - Unlawful disposal.

Except as herein provided, it shall be unlawful to construct or maintain any privy, privy vault, septic tank, cesspool, seepage pit or other facility intended or used for the disposal of sewage.

(Prior code § 5-5.303)

# 10.04.110 - Occupancy prohibited.

No building, industrial facility or other structure shall be occupied until the owner of the premises has complied with all rules and regulations of the city.

(Prior code § 5-5.304)

# 10.04.120 - Sewer required.

Except as herein provided, the maintenance or use of cesspools or other local means of sewage disposal constitutes a public nuisance. All buildings inhabited or used by human beings shall be connected, at the owner's expense, with the sewerage system of the city within ninety (90) days from the time when such connection can be made, if the building to be served is within one hundred (100) feet of the system.

(Prior code § 5-5.305)

# **Article 3. - Private Sewage Disposal**

#### 10.04.130 - Sewer not available.

Where a public sewer is not available under the provisions of <u>Section 10.04.120</u> of this chapter, the building sewer shall be connected to a private sewage disposal system, complying with the provisions of this chapter.

(Prior code § 5-5.401)

# **10.04.140 - Permit required.**

Before commencement of construction of a private sewage disposal system, the owner shall first obtain a written permit signed by the superintendent. The application for the permit shall be made on a form furnished by the city which the applicant shall supplement by any plans, specifications and other information as are deemed necessary by the superintendent. A permit and inspection fee shall be paid to the city at the time application is filed in accordance with the provisions of Article 5 of this chapter.

(Prior code § 5-5.402)

# 10.04.150 - Inspection required.

A permit for a private sewage disposal system shall not become effective until the installation is completed to the satisfaction of the superintendent. He shall be allowed to inspect the work at any stage of construction and, in any event, the applicant for the permit shall notify the superintendent when the work is ready for final inspection and before any underground portions are covered. The inspection shall be made within forty-eight (48) hours, Sundays and holidays excluded, of the receipt of the notice by the superintendent.

(Prior code § 5-5.403)

# 10.04.160 - Design requirements.

The type, capacities, locations and layout of a private sewage disposal system shall comply with all recommendations of the department of public health of the state. No permit shall be issued for any private sewage disposal system employing subsurface soil absorption facilities where the area of the lot is less than ten thousand (10,000) square feet. No septic tank or cesspool shall be permitted to discharge into any public sewer or any stream or watercourse.

(Prior code § 5-5.404)

#### 10.04.170 - Abandonment of facilities.

At such time as a public sewer becomes available to a property served by a private sewage disposal system, as provided by <u>Section 10.04.120</u> of this chapter, a direct connection shall be made to the public sewer in compliance with the rules and regulations of the city and this code. Any septic tanks, cesspools, and similar private sewage disposal facilities shall be abandoned and filled with suitable material as determined by the superintendent.

(Prior code § 5-5.405)

# 10.04.180 - Cost of maintenance by owner.

The owner shall operate and maintain the private sewage disposal facilities in a sanitary manner at all times at no expense to the city.

(Prior code § 5-5.406)

# 10.04.190 - Additional requirements.

No statement contained in this article shall be construed to interfere with any additional requirements that may be imposed by any law, this code, rule or regulation or by the health officer of the county.

(Prior code § 5-5.407)

# Article 4. - Building Sewer, Lateral Sewers, and Connections

# 10.04.200 - Permit required.

In accordance with Article 5 of this chapter, no person shall construct a building sewer, lateral sewer or make a connection with any public sewer without first obtaining a written permit from the city and paying all fees and connection charges as required therein.

(Prior code § 5-5.501)

#### 10.04.210 - Construction requirements.

Construction of building sewers and lateral sewers shall be in accordance with the requirements of the county and the requirements of the city. In case of conflict, the more stringent shall apply.

(Prior code § 5-5.502)

# 10.04.220 - Minimum size and slope.

The minimum size of a building sewer shall be four inches in diameter. The minimum slope of a building sewer shall be one and one-quarter feet per one hundred (100) feet (1.25 percent slope). Not more than one hundred eighty (180) fixture units shall be connected to a four inch diameter building or side sewer.

(Prior code § 5-5.503)

# 10.04.230 - Separate sewers.

Adjacent buildings fronting on the same street shall not be permitted to join in the use of the same side sewer. Every building or industrial facility must be separately connected with a public sewer if such public sewer exists in the street upon which the property abuts or in an easement which will serve said property. However, one or more buildings located on property belonging to the same owner may be served with the same side sewer during the period of said ownership. Upon the subsequent subdivision and sale of a portion of said lot, the portion not directly connected with such public sewer shall be separately connected with a public sewer, and it shall be unlawful for the owner thereof to continue to use or maintain such indirect connection.

(Prior code § 5-5.504)

# 10.04.240 - Old building sewers.

Old building sewers may be used in connection with new buildings only when they are found, upon examination and test by the superintendent, to meet all requirements of the city.

(Prior code § 5-5.505)

#### 10.04.250 - Cleanouts.

- A. Cleanouts in building sewers shall be provided where the building sewer joins the lateral sewer and in accordance with the rules, regulations and laws of the city. All cleanouts shall be maintained watertight.
- B. A sewer cleanout box shall be installed directly above the cleanout, the top of the cleanout box being set flush with the existing ground surface. The cleanout box shall be of a type approved by the city engineer and in accordance with the rules, regulations and laws of the city.

(Prior code § 5-5.506)

#### 10.04.260 - Sewer too low.

In all buildings in which any building sewer is too low to permit gravity flow to the public sewer, sanitary sewage carried by such building sewer shall be lifted by artificial means, approved by the superintendent, and discharged to the public sewer at the expense of the owner.

(Prior code § 5-5.507)

# 10.04.270 - Connection to public sewer.

The connection of the building sewer into the public sewer shall be made at the lateral or "Y" branch if such lateral or "Y" branch is available at the suitable location. Where no properly located "Y" branch is available, a neat hole may be cut into the public sewer to receive the building or lateral sewer, with entry in the downstream direction at an angle of about forty-five (45) degrees. A Wye saddle shall be used for the connection and in no case shall the pipe protrude inside the main sewer. The invert of the building or lateral sewer at the point of connection shall be at a higher elevation than the invert of the public sewer. A smooth, neat joint shall be made, and the connection made secure and watertight by encasement in concrete. The connection to the public sewer shall be made in the presence of the superintendent and under his supervision and direction. Any damage to the public sewer shall be repaired at the cost of the applicant to the satisfaction of the superintendent.

(Prior code § 5-5.508)

#### 10.04.280 - Protection of excavation.

All excavations for a side sewer installation shall be adequately guarded with barricades or lights so as to protect the public from hazard. Streets, sidewalks, parkways and other property disturbed in the course of the work shall be restored in a manner satisfactory to the city and the county or any other person having jurisdiction thereover.

(Prior code § 5-5.509)

#### 10.04.290 - Maintenance of sewer laterals.

The city shall be responsible for the reconstruction and repair of all lateral sewers subject to compliance with <u>Section 10.04.250</u> of this article. The property owner shall be responsible for maintaining the street and house lateral all the way to the main sewer, except for reconstruction and repair. The city shall not be responsible for any plumbing bills whatsoever, except when a street lateral requires reconstruction or repair.

(Prior code § 5-5.510)

# 10.04.300 - Testing.

All building sewers and lateral sewers shall be tested in the presence of the superintendent by filling the line with water and inspecting for excessive leakage. The fittings, plugs, water, and labor for testing shall be furnished by the person constructing the sewer. All lines showing excessive leakage shall be repaired or replaced at the expense of the person doing the work and shall be done at the direction of, and to the satisfaction of, the superintendent.

(Prior code § 5-5.511)

#### Article 5. - Permits and Fees

# 10.04.310 - Permits required.

Unauthorized persons shall not uncover, make any connection with or opening into, use, alter, or disturb any public sewer or appurtenance or perform any work on any lateral or building sewer without first obtaining a written permit from the city.

(Prior code § 5-5.701)

# 10.04.320 - Applications for permits.

- A. Any person legally entitled to apply for and receive a permit shall make such application on forms provided by the city for that purpose. He shall give a description of the character of the work proposed to be done and the location, ownership, occupancy, and use of the premises in connection therewith. The superintendent may require plans, specifications, or drawings and such other information as he may deem necessary.
- B. If the superintendent determines that the plans, specifications, drawings, descriptions, or information furnished by the applicant is in compliance with the laws, rules, and regulations of the city, he shall issue the permit applied for upon the payment of the required fees.

(Prior code § 5-5.702)

#### 10.04.330 - Compliance with permits.

After approval of the application, evidenced by the issuance of a permit, no change shall be made in the location of the sewer or the grade, materials, or other details from those described in the permit or as shown on the plans and specifications for which the permit was issued, except with written permission from the city, the superintendent, or other authorized representatives.

(Prior code § 5-5.703)

# 10.04.340 - Agreement.

The applicant's signature on an application for any permit shall constitute an agreement to comply with all the provisions, terms, and requirements of this code, and any other laws, rules, and regulations of the city, and with the plans and specifications he has filed with his application, if any, together with such corrections or modifications as may be made or permitted by the city, if any. Such agreement shall be binding upon the applicant and may be altered only by the city upon a written request for the alteration from the applicant.

(Prior code § 5-5.704)

# 10.04.350 - Disposition of fees.

All fees collected on behalf of the city shall be deposited with the proper authority provided by the city to receive such funds.

(Prior code § 5-5.707)

# 10.04.360 - All work to be inspected.

All sewer construction work, building sewers, plumbing and drainage systems shall be inspected by the superintendent acting for the city to insure compliance with all requirements of the city. No sewer shall be covered at any point until it has been inspected and passed for acceptance. No sewer shall be connected to the city's public sewer until the work covered by the permit has been completed, inspected and approved by the superintendent. If the test proves satisfactory and the sewer has been cleaned of all debris accumulated from construction operations, the Superintendent shall issue a certificate of satisfactory completion.

(Prior code § 5-5.708)

#### 10.04.370 - Notification.

It shall be the duty of the person doing the work authorized by permit to notify the office of the city in writing that said work is ready for inspection. Such notification shall be given not less than twenty-four (24) hours before the work is to be inspected. It shall be the duty of the person doing the work to make sure that the work will stand the tests required by the city before giving the above notification.

(Prior code § 5-5.709)

# 10.04.380 - Condemned work.

When any work has been inspected and the work condemned and no certification of satisfactory completion given, a written notice to that effect shall be given instructing the owner of the premises, or the agent of such owner, to repair the sewer or other work authorized by the permit in accordance with the laws, rules and regulations of the city.

(Prior code § 5-5.710)

# 10.04.390 - All costs paid by owner.

All costs and expenses incident to the installation and connection of any sewer or other work for which a permit has been issued shall be borne by the owner. The owner shall indemnify the city from any loss or damage that may directly or indirectly be occasioned by the work.

(Prior code § 5-5.711)

#### 10.04.400 - Outside sewers.

Permission shall not be granted to connect any lot or parcel of land outside the city to any public sewer in or under the jurisdiction of the city unless a permit therefor is obtained. The applicant shall first enter into a contract in writing whereby he shall bind himself, his heirs, successors and assigns to abide by all laws, rules and regulations in regard to the manner in which such sewer shall be used, the manner of connecting therewith, and the plumbing and drainage in connection therewith and also shall agree to pay all fees required for securing the permit and a monthly fee in the amount set by the city for the privilege of using such sewer.

(Prior code § 5-5.712)

# 10.04.410 - Permit optional.

The granting of permission for an outside sewer in any event shall be optional with the council.

(Prior code § 5-5.713)

# 10.04.420 - Special outside agreements.

Where special conditions exist relating to an outside sewer, they shall be the subject of a special contract between the applicant and the city.

(Prior code § 5-5.714)

# 10.04.430 - Street excavation permit.

A separate permit must be secured from the city, the county or any other person having jurisdiction thereover by the owners or contractors intending to excavate in a public street for the purpose of installing sewers or making sewer connections in accordance with <u>Chapter 9.04</u> of this code.

(Prior code § 5-5.715)

# 10.04.440 - Liability.

The city and its officers, agents and employees shall not be answerable for any liability or injury or death to any person or damage to any property arising during or growing out of the performance of any work by any such applicant. The applicant shall be answerable for, and shall save the city and its officers, agents and employees harmless from any liability imposed by law upon the city or its officers, agents or employees, including all costs, expenses, fees and interest incurred in defending same or in seeking to enforce this provision. Applicant shall be solely liable for any defects in the performance of his work or any failure which may develop therein.

(Prior code § 5-5.716)

# 10.04.450 - Time limit on permits.

If work under a permit is not commenced within six months from the date of issuance, or, if after partial completion, the work is discontinued for a period of one year, the permit shall thereupon become void, and no further work shall be done until a new permit shall have been secured. A new fee shall be paid upon the issuance of a new permit.

(Prior code § 5-5.717)

#### Article 6. - Enforcement

#### 10.04.460 - Violation.

Any person found to be violating any provision of this chapter or any rule or regulation of the city, except Section 10.04.510 of this chapter, shall he served by the superintendent or other authorized person with written notice stating the nature of the violation and providing a reasonable time limit for the satisfactory correction thereof. Said time limit shall not be less than two nor more than seven working days. The offender shall permanently cease all violations within the period of time stated in the notice. All persons shall be held strictly responsible for any and all acts of agents or employees done under the provisions of this chapter or any rule or regulation of the city. Upon being notified by the superintendent of any defect arising in any sewer or of any violation of this chapter, the person having charge of the work shall immediately correct the same.

(Prior code § 5-5.801)

#### 10.04.470 - Public nuisance.

Continued habitation of any building or continued operation of any industrial facility in violation of the provisions of this chapter or any rule or regulation of the city is hereby declared to be a public nuisance. The city may cause proceedings to be brought for the abatement of the occupancy of the building or industrial facility during the period of such violation.

(Prior code § 5-5.802)

#### 10.04.480 - Disconnection.

As an alternative method of enforcing the provisions of this chapter or any rule or regulation of the city, the superintendent shall have the power to disconnect the user or subdivision sewer system from the sewer mains of the city. Upon disconnection, the superintendent shall estimate the cost of disconnection from and reconnection to the system, and such user shall deposit the cost, as estimated, of disconnection and reconnection before such user is reconnected to the system. The superintendent shall refund any part of the deposit remaining after payment of all costs of disconnection and reconnection.

(Prior code § 5-5.803)

#### 10.04.490 - Public nuisance, abatement.

During the period of disconnection, habitation of the premises by human beings shall constitute a public nuisance, whereupon the city shall cause proceedings to be brought for the abatement for the occupancy of the premises by human beings during the period of disconnection. In such event, and as a condition of reconnection, there shall be paid to the city a reasonable attorney's fee and cost of suit arising in the action.

(Prior code § 5-5.804)

# 10.04.500 - Liability for violation.

Any person violating any of the provisions of this chapter or any rule or regulation of the city shall become liable to the city for any expense, loss or damage occasioned by the city by reason of such violation.

(Prior code § 5-5.805)

#### **Article 7. - Miscellaneous Provisions**

# 10.04.510 - Protection from damage.

Unauthorized persons shall not maliciously, wilfully or negligently break, damage, destroy, uncover, deface or tamper with any structure, appurtenance or equipment which is a part of the city's sewage works. Any person violating this provision shall be subject to the penalties provided by law.

(Prior code § 5-5.901)

# 10.04.520 - Powers and authorities of superintendent.

The officers, superintendents and any duly authorized employees of the city shall carry evidence establishing their positions as authorized representatives of the city and, upon exhibiting the proper credentials and identification, shall be permitted to enter in and upon any and all buildings, industrial facilities and properties for the purposes of inspection, re-inspection, observation, measurement, sampling, testing or otherwise performing such duties as may be necessary in the enforcement of the provisions of this chapter or the rules and regulations of the city.

(Prior code § 5-5.902)

#### **Chapter 10.08 - SEWER SYSTEM PROTECTION REGULATIONS**

Sections:

#### 10.08.010 - Purpose.

The overall goal of this chapter and the city's water quality control program is to prevent and control pollution and protect and foster human health and the environment. The specific purpose of this chapter is to prevent the discharge of any pollutant into the sewers which would: (1) obstruct or damage the collection system, (2) interfere with, inhibit, or disrupt the Palo Alto Regional Water Quality Control Plant (the "plant"), its treatment processes, operations, sludge processes, use, or disposal, (3) pass through the treatment system and contribute to violations of the regulatory requirements placed upon the plant, or (4) result in or threaten harm to or deterioration of human health or the environment. It is the intent of the city to update and modify this chapter as needed to continue to provide a program for the pretreatment of industrial wastes which is approved by federal and state regulatory agencies. Therefore, this chapter is designed to be no less stringent than the U.S. Environmental Protection Agency's "General Pretreatment Regulations for Existing and New Sources of Pollution" published at Title 40 of the Code of Federal Regulations, Part 403, as applicable and as such regulations may be amended from time to time (hereinafter the "pretreatment regulations").

(Prior code § 5-5.601)

#### 10.08.020 - Definitions.

The following words and phrases, whenever used in this chapter, shall be as defined herein. Words, terms, and phrases used in this chapter not otherwise defined shall be as defined, interpreted, or used in the pretreatment regulations. Terminology for analytical testing shall be that contained in "Guidelines Establishing Test Procedures for the Analysis of Pollutants," published at 40 CFR Part 136.

"Average concentration" of a substance means the total daily discharge weight of the substance divided by the total daily wastewater volume at the point of discharge.

"Berm" means a barrier to the flow of liquid which is not rendered ineffective by the liquid, and is sufficiently high to contain anticipated fluid amounts, or which causes sufficient grade to prevent migration of anticipated fluid amounts.

"Cesspool" means a lined or partially lined underground pit into which raw sanitary sewage is discharged.

"Collection system" means the pipes, junction boxes, channels, and other conveyance apparatus used to move stormwater or sewage.

"Contaminated ground water" means water found beneath the earth's surface which does not meet state or federal standards for drinking water supplies or other specified beneficial uses.

"Contaminated water" means water that does not meet state or federal standards for discharge to navigable waters.

"Cooling water" means water which is used to cool fluids or equipment in commercial or industrial processes or air-conditioning systems.

"Cooling water system" means the pipes, heat exchanger, and other appurtenances used to convey cooling water in cooling towers, direct-contact cooling systems, and similar fixed cooling systems.

"Cycles of concentration" means the flow rate of water added to a cooling tower water system divided by the flow rate of water discharged from a cooling system.

"Development" means any activity which requires a permit or approval from the city, and also includes grading, planting of trees and shrubs, and/or erection of fences, piers, or other man-made obstructions which raise the level of flowing water, concentrate, impede or accelerate its flow, or cause erosion or any thing other than water to be deposited in any watercourse.

"Discharge" means the discharge, addition, placement, deposit, release, or dumping of any pollutant or combination of pollutants to surface waters from any point source. This definition includes, but is not limited to, additions of pollutants into waters from surface runoff and discharges through pipes, sewers, channels, or other conveyances owned by a state, municipality, or other person which do not lead to a treatment work.

"Discharger" means any person who discharges, causes, or permits the discharge of industrial waste

into a city sewer.

"Domestic waste" means the liquid and waterborne wastes derived from the ordinary living processes, free from industrial wastes and of such character as to permit satisfactory disposal, without special treatment, into the city's sewerage system.

"Engineer" means the city engineer, his or her designee, or such other person as may be designated by the city manager.

"EPA" means the United States Environmental Protection Agency.

"Exceptional waste" means that subset of industrial waste specified in Section 10.08.040(C)(2).

"Fail-safe valve" means an electrically driven valve that is normally closed. The valve can be opened by continuously depressing a switch mechanism that automatically closes the valve when not in use or depressed.

"Food service facility" means any nonresidential establishment that uses or generates grease when preparing food. Food service facility does not mean any facility that prepares food for off-site cooking and consumption, or any facility that does not use or generate grease in cooking or preparing food.

"Grease" means and includes fats, oils, waxes or other related constituents. Grease may be of vegetable or animal origin, including butter, lard, margarine, vegetable fats and oils, and fats in meats, cereals, seeds, nuts, and certain fruits. Grease may also be of mineral origin, including kerosenes, lubricating oil, and road oil. Grease in the wastewater collection system is generally present as, but need not be, a floatable solid, a liquid, a colloid, an emulsion, or in a solution.

"Grease-generating activity" means any commercial or industrial activity that uses or produces grease on an ongoing basis.

"Grease removal device" means an interceptor, trap, or other mechanical device designed, constructed, and intended to remove, hold, or otherwise prevent the passage of grease to the sanitary sewer.

"Hazardous material" means any material so designated by Section 25316 of the California Health and Safety Code.

"Hazardous waste" means a material designated as a hazardous waste by 40 CFR Part 261 or California Code of Regulations (CCR) Title 22, Division 4.5, Chapter 11.

"Industrial user" means any person who discharges, causes, or permits the discharge of industrial waste into a city sewer or storm drain.

"Industrial waste" means the waste and wastewater from any production, manufacturing or processing operation of whatever nature including institutional and commercial operations where wastewater is used for the removal of significant quantities of waste other than domestic waste. "Industrial waste" shall include contaminated water from construction operations, contaminated water from erosion of disturbed land, and

contaminated water from irrigation runoff.

"Instantaneous maximum" means the highest concentration or other measure of pollutant magnitude taken at any discrete point in time.

"Instantaneous minimum" means the lowest concentration or other measure of pollutant magnitude taken at any discrete point in time.

"Interceptor" means a receptacle designed and constructed to intercept, separate, and prevent the passage of prohibited substances into the sewer system.

"Machine shop" means a fixed facility which cuts, grinds, polishes, deburrs, or machines metal parts but does not conduct metal finishing as that term is defined by the EPA in 40 CFR Part 433.

"Metal fabrication facility" means a fixed facility that forms, welds, and assembles metal pieces, but does not conduct metal finishing as that term is defined by the EPA in 40 CFR Part 433.

"Monthly average measurement" means the sum of all measurements taken during a month divided by the number of measurements taken during a month. The "monthly average measurement" shall be taken on a minimum of three measurements, provided that if the measured value of any measurement is below the analytic detection limit, then the detection limit shall be used in calculating the monthly average.

"Municipal storm drain system" means and includes, but shall not be limited to, those facilities within the municipality by which stormwater may be conveyed to waters of the United States, including any roads with drainage systems, municipal streets, catch basins (regardless of location), curbs, gutters, ditches, manmade channels, or storm drains, which are not part of the sanitary sewer system.

"NPDES permit" means a valid National Pollutant Discharge Elimination System permit issued by the California Regional Water Quality Control Board, San Francisco Bay Region, in accordance with regulations promulgated by the U.S. Environmental Protection Agency to implement the requirements of the Federal Clean Water Act.

"Organic solvent" means any solvent which contains carbon in its molecular structure.

"Person" means any individual, partnership, firm, association, corporation, or public agency.

"Plant" means the Palo Alto Regional Water Quality Control Plant.

"Point of discharge" means the point or points designated as such in the permit. Where no designation is made, it shall mean the point where the private sewer joins a public sewer.

"Pollutants" means and includes all sewage, sewage sludge, garbage, debris, construction debris, biological materials, radioactive materials, and chemical, industrial, and agricultural waste discharged into water. "Pollutants" shall include any material potentially harmful to stormwater quality or wildlife or which threatens to contribute to a violation of applicable water quality standards.

"Pretreatment system" means a treatment system at an industrial or commercial facility that is designed

to treat water prior to entering the city's sewer system.

"Sanitary sewage" or "sewage" means water-carried wastes from residences, businesses, properties, institutions, and industrial properties excluding ground water, surface water, and stormwater.

"Secondary containment" means and shall have the meaning specified by Section 25316 of the California Health and Safety Code.

"Seepage pit" means a device comprised of one or more pits extending into porous strata, lined with open-jointed masonry or similar walls, capped and provided with a means of access such as a manhole cover, and into which wastewater disposal system effluent is discharged.

"Sewage treatment plant" means any arrangement of devices and structures used for treating sanitary sewage.

"Sewer" means a pipe conduit for carrying sewage.

"Sewer system" or "sanitary sewer system" means all sewers owned or operated by the city and treatment plants and other facilities owned or operated by the city for carrying, collecting, treating, and disposing of sanitary sewage and industrial wastes.

"Simple payback period" means the number of years required to allow the dollar value of an investment in water pollution control to be exceeded by cost savings resulting from the investment.

"Storm drains" or "storm drain system" means the system of pipes and channels used to collect and convey stormwater.

"Stormwater" means all rainfall runoff, surface runoff, and drainage.

"Superintendent" means the manager of the Palo Alto Regional Water Quality Control Plant, the director of public works, or his or her designee.

"Unpolluted water" means water to which no constituent has been added, either intentionally or accidentally, that would render such water unacceptable for disposal to storm drains or natural drainage or directly to surface waters.

"Watercourses" means and includes all natural waterways and definite channels and depressions in the earth that may carry water, even though such waterways may only carry water during rains and storms and may not carry stormwater at and during all times and seasons. Watercourses include facilities owned and operated by the Santa Clara Valley Water District.

(Ord. 05-275 § 2; Ord. 05-274 § 2; prior code § 5-5.602)

# 10.08.030 - Responsibility of the engineer.

The engineer shall be responsible for the administration and enforcement of the provisions of this chapter, for conducting an industrial waste source control program, and for promulgating such orders, rules, and regulations as are necessary to accomplish the purpose of this article in accordance with the

requirements that are or may be promulgated by the Environmental Protection Agency, the state of California Water Resources Control Board, the State Department of Health Services, the California Regional Water Quality Control Board for the San Francisco Bay Region, or other duly authorized boards or agencies.

(Prior code § 5-5.603)

#### 10.08.040 - Industrial waste discharge permit.

- A. It shall be unlawful for any person or organization to discharge or cause to be discharged any industrial waste whatsoever directly or indirectly into the sewer system without first obtaining a permit for industrial waste discharge. Furthermore, it shall be unlawful for any person or organization to discharge any industrial waste in excess of the quantity or quality limitations or to violate any other requirement set forth in this article or in a permit for industrial waste discharge.
- B. A discharger may submit an advance written request to discharge prohibited wastes not in conformance with this chapter or wastes containing concentrations of substances or characteristics in excess of those permitted by this chapter. Discharge of such wastes shall not be allowed without an exceptional waste permit duly issued.
- C. The engineer may authorize a discharger by permit to discharge "exceptional wastes" when the permit will neither result in a violation of any of the provisions effects described in <u>Section 10.08.190</u> of this chapter nor any violation of the city pretreatment regulations. The city shall be compensated for any costs it incurs in authorizing such discharge including any expense in determining whether such discharge is compatible with the sewer system and is in compliance with the pretreatment regulations.
  - 1. Permission to discharge exceptional waste may either be given as an addendum to a current permit or by a separate permit. In the case of third parties requesting permission to discharge waste generated by another party, or the products of treating waste generated by another party, the waste generator or responsible party must submit a "designation of authorized representative" (DOAR) to the engineer to authorize the third party to conduct business and sign reports on their behalf. However, certification that the waste as discharged does not constitute a hazardous waste and the permit and permit application must be signed by such waste generator or responsible party.
  - 2. Exceptional wastes are aqueous wastes that may include but are not limited to (i) construction site dewatering where soil or groundwater contamination is present, (ii) groundwater contaminated with organic solvents generated as a result of pump tests in preparation for a groundwater cleanup or water generated during sampling events, (iii) aqueous wastes generated by either permanent or mobile hazardous waste treatment units used to treat hazardous waste at the generator's site, (iv) and aqueous wastes generated as a result of site cleanup activities. A permit must be obtained prior to commencement of discharge, and requests for such permits shall be submitted no later than twenty (20) working days prior to intended discharge. The letter of application shall include the name, address, phone number and title of the responsible party, on-site contact person's name, address, and twenty-four (24) hour contact phone number, analytical data on the contaminants and characteristics of the intended discharge, the intended point of discharge, the duration and volume, dates of intended discharge, and a site plan.
  - A separate charge for processing such requests shall be established by the engineer to recover the city's costs in processing and administering such permits.

- D. The permit for any industrial waste discharge may include, but is not limited to, requiring pretreatment of wastes before discharge; restriction of peak flow discharges, prohibition of discharge of certain wastewater components; restriction of discharge to certain hours of the day; requiring payment of additional charges to defray increased costs to the city created by the wastewater discharge; requiring sampling and monitoring before and during discharge and other conditions as may be required to effectuate the purpose of this chapter. The permit may also require specific investigations or studies to determine methods of reducing toxic constituents in the discharge.
- E. No permit for industrial waste discharge is transferable without the prior written consent of the engineer. A change of ownership (including a transfer of the majority of shares in a corporate discharger) of the waste generating facility requires a new permit application.
- F. Any person or organization desiring to change the quantity or degree or reduce the quality of waste discharged to the sewer system or to discharge wastes or use facilities which are not in conformance with their industrial waste permit shall apply for and obtain an amended permit prior to any such discharge or use. An application for an amended permit must be filed sixty (60) days in advance of the proposed commencement of such discharge or use of such facilities.

(Prior code § 5-5.604)

#### 10.08.050 - Industrial waste discharge permit procedure.

- A. Application for discharge permit and determination of Federal pretreatment category. Applicants for a permit for any industrial waste discharge shall complete and submit an application form for each point of discharge. The engineer shall establish the contents of said form and may require additional information on the characteristics of the wastewater discharge beyond that required on the application form. Interested parties shall be notified of the filing of the application via posting at City Hall. Completed application forms shall be filed by the discharger not less than sixty (60) days in advance of commencing discharge. The discharger shall not commence discharge prior to permit approval.
- B. Determination of pretreatment category according to the pretreatment regulations. Prior to approval of a discharge permit, the engineer shall determine whether the discharge is subject to the categorical standards provided in the pretreatment regulations. The determination will be made by the engineer following the guidelines and procedures of that subpart.
- C. The engineer may impose terms and conditions on the permit which the engineer deems reasonable or necessary to carry out the purposes of this article. The application shall be approved if: (i) the applicant has complied with all requirements of this chapter and all applicable city ordinances, state and federal regulations; (ii) the applicant has furnished all requested information; (iii) the city determines that there are adequate devices, equipment, chemicals, and other facilities to sample, meter where desirable, convey, treat, and dispose of the industrial wastes; and (iv) the person(s) to be responsible for treatment and control are adequately trained and capable of consistently meeting permit requirements.
- D. Interested parties shall be notified of the issuance of permits via posting at City Hall. Interested parties and other members of the public may appeal the issuance of a permit within forty-five (45) days of issuance and request a hearing on the matter. The hearing procedures contained in <u>Section 10.08.110</u> shall be followed. The permit effective date shall not be postponed solely because of the filing of an appeal.

(Prior code § 5-5.605)

# 10.08.060 - Compliance schedule.

In the event that an industrial waste discharge permit holder or applicant should be affected by a newly promulgated waste discharge standard or an existing discharge permit holder is reclassified as being subject to the categorical standards provided in the pretreatment regulations due to process changes, or an inspection reveals the presence of regulated processes, or new information becomes available that justified or requires a reclassification, the discharger shall, within ninety (90) days of the effective date of a categorical standard or reclassification, file a baseline monitoring report (BMR). If additional pretreatment or additional operation at and maintenance procedures or installation of facilities, equipment or improvements will be required to meet the pretreatment regulations, the discharger shall include a compliance time schedule which specifies the shortest schedule by which the discharger will provide such additional pretreatment procedures of facilities, equipment or improvements to attain compliance. For purposes of pretreatment regulations, the completion date in this schedule shall not be later than the established compliance date provided by the applicable pretreatment regulations.

(Prior code § 5-5.606)

#### 10.08.070 - New sources.

- A. New sources of industrial waste discharges shall be in full compliance with the provisions of this title at the time of commencement of discharge. Dischargers of new sources, upon request of the superintendent, shall complete a waste minimization study in accordance with guidelines published by the superintendent, and shall certify that measures have been taken to minimize toxic constituents in the discharge.
- B. The following requirements shall apply to remodeled or converted facilities to the extent that the portion of the facility being remodeled or converted is related to the subject of the requirements. The owner of every newly constructed, remodeled, or converted commercial or industrial facility shall comply with the following requirements upon commencement of discharge:
  - 1. Interior (indoor) floor drains to the sewer system may not be placed in areas where hazardous materials, hazardous wastes, industrial wastes, industrial process water, lubricating fluids, vehicle fluids or vehicle equipment cleaning wastewater are used or stored, unless secondary containment is provided for all such materials and equipment. The superintendent may allow an exception to this requirement under the following circumstances:
    - When the drain is connected to a wastewater treatment unit approved by the superintendent;
    - b. (For safety showers) When the drain is installed with a temporary plug which remains closed except when the shower is in use, or when the drain is protected from spills by either a covered sump or berm system. If a sump is used, the capacity shall be at least as large as the largest chemical container in the laboratory;
    - c. (For industrial process equipment) If the equipment does not contain hazardous waste and if all floor drains are equipped with fail safe valves which shall be kept closed during periods of operation.
  - 2. Exterior (outdoor) drains may be connected to the sewer only if the area in which the drain is located is covered or protected from rainwater run-on by berms and/or grading, and appropriate wastewater treatment approved by the superintendent is provided. Any loading dock area with a

- sanitary sewer drain shall be equipped with a fail-safe valve, which shall be kept closed during periods of operation.
- 3. Interior floor drains shall not be connected to the storm drain.
- 4. Exterior drains shall be connected to the storm drain. Such connections shall not be permitted within the following areas:
  - a. Equipment or vehicle washing areas;
  - b. Areas where chemicals, hazardous materials, or other uncontained materials are stored, unless secondary containment is provided;
  - c. Equipment or vehicle fueling areas or fluid changing areas;
  - d. Loading docks where chemicals, hazardous materials, grease, oil, or waste products are handled.
- 5. Fueling areas shall have impermeable floors and rain covers that extend a minimum of ten (10) feet in each direction from each pump.
- 6. Roof drains may discharge to the storm drain system, provided that all roof equipment, tanks, and pipes containing other than potable water, cooling system water, or heating system hot water, have secondary containment.
- 7. Boiler drain lines shall be connected to the sewer system and may not be discharged to the storm drain system.
- 8. Condensate lines shall not be connected or allowed to drain to the storm drain system.
- Copper, copper alloys, lead and lead alloys, including brass, shall not be used in the sewer lines, connectors or seals, coming in contact with sewage, except for sink traps and associated connecting pipes.
- 10. Secondary containment shall be provided for exterior work areas where motor oil, brake fluid, gasoline, diesel fuel, radiator fluid or other hazardous materials or hazardous wastes are used or stored. Drains shall not be installed within the secondary containment areas. The superintendent may allow a drain for work areas (but not for hazardous storage areas) if the secondary containment area is covered and if the drain is connected to a wastewater treatment facility approved by the superintendent.
- 11. Sacrificial zinc anodes are not permitted to be in contact with the water supply in a water distribution system.
- 12. Aspirators connected to laboratory sink faucets are prohibited; however, aspirators designed and used for transferring acids and bases from stationary permanent laboratory sinks to treatment facilities shall be allowed.
- 13. Laboratory countertops and laboratory sinks shall be separated by a lip which prevents hazardous materials spilled on the countertop from draining to the sink.
- 14. Sewer traps below laboratory sinks shall be made of glass or other approved transparent materials to allow inspection and to determine frequency of cleaning. Alternatively, a removable plug for cleaning the trap may be provided, in which case a cleaning frequency shall be established by the superintendent. In establishing the cleaning frequency, the superintendent shall consider the recommendations of the facility. The superintendent will grant an exception to this requirement for

- areas where mercury will not be used; provided, that in the event such an exception is granted and mercury is subsequently used in the area, the sink trap shall be retrofitted to meet this requirement prior to use of the mercury.
- 15. Swimming pool discharge drains shall not be connected directly to the storm drain system or to the sewer system. When draining is necessary, a hose or other temporary system shall be directed into a sewer (not storm drain system) clean out. A sewer clean out shall be installed in a readily accessible area.
- 16. Food service facilities shall have a sink or other area for cleaning floor mats, containers, and equipment, which is connected to a grease interceptor and the sanitary sewer.

The sink or cleaning area shall be large enough to clean the largest mat or piece of equipment to be cleaned. After January 1, 1996, new buildings constructed to house food service facilities shall include a covered, bermed area for a dumpster.

17. Parking garage floor drains on interior levels shall be connected to an interceptor and to the sanitary sewer system.

(Prior code § 5-5.607)

# 10.08.080 - Reporting requirements for all permitted discharges.

- A. All permit holders shall be required to submit periodic reports to the engineer. Specific reporting requirements shall be specified in the permit, or in compliance directives or in notices of violation, but the minimum reports required for all permitted dischargers of nondomestic waste are as follows:
  - Baseline monitoring reports (BMR);
  - Compliance reports which shall be submitted within ninety (90) days of the compliance date
    calculated pursuant to the applicable pretreatment standards or local standards. These reports
    shall state whether applicable standards or requirements are being met on a consistent basis;
  - 3. Periodic reports of continued compliance (PRCC), which permitted dischargers, including those not classified under the pretreatment regulations, shall be required to submit semiannually. These reports shall indicate whether applicable pretreatment standards and/or local discharge standards have been met during the reporting period.
- B. Failure to submit required reports by the specified due date shall be considered a violation of the provisions of this article.

(Prior code § 5-5.608)

#### 10.08.090 - Personnel orientation.

- A. Holders of industrial waste discharge permits shall take necessary steps to inform appropriate personnel employed by such permit holders of the provisions of this chapter.
- B. Such personnel shall include workers and supervisors whose duties pertain in any manner to the production or removal of waste discharges regulated by this chapter.
- C. Steps to inform such personnel include:
  - 1. Orientation of newly employed or assigned personnel;
  - 2. Annual orientation of all appropriate personnel; and
  - 3. Posting of work stations with signs or equally effective methods of indicating approved methods for

disposition of wastes and reporting requirements and instructions for accidental spills and increased loadings.

(Prior code § 5-5.609)

# 10.08.100 - Modification, suspension or revocation of industrial wastes discharge permit.

- A. Any permit for industrial wastes discharge may be revoked, made subject to additional terms or conditions, modified or suspended by the engineer in addition to other remedies provided by law, when such action is necessary in order to stop a discharge or a threatened discharge which presents a hazard or a threat of hazard to the public health, safety, welfare, natural environment, sewer system, or which violates this chapter, or which action is intended to implement programs or policies required or requested of the city by appropriate state or federal regulatory agencies.
- B. Any discharger notified of the city's intent to revoke, make subject to additional terms or conditions, modify, or suspend the discharger's permit shall immediately comply with directives of the engineer or cease and desist the discharge of all industrial wastes or such portion of said wastes as will eliminate the wrongful discharge to the sewer system pending any hearing that the discharger may request as set forth in <u>Section 10.08.110</u> of this chapter.
- C. The engineer shall reissue or reinstate any industrial wastes permit or modified permit upon proof of satisfactory ability to comply and/or compliance with all discharge requirement, and the payment of any costs, fines, or penalties which may be assessed. The engineer may require any permit holder to develop and implement a compliance schedule for any proposed modification to permit terms and conditions.

(Prior code § 5-5.610)

# 10.08.110 - Permit issuance, denial, modification, revocation, or suspension hearing.

- A. Every industrial waste discharger shall have, at its request, a hearing before the city manager, or his designee, before the industrial wastes permit application is issued, denied, or the permit is revoked, made subject to additional terms or conditions, modified or suspended.
- B. The engineer shall give the industrial waste discharger applicant or permit holder ten (10) calendar days written notice of intent to issue or deny the application, or to revoke, make subject to additional terms or conditions, modify or suspend the discharger's permit. The engineer shall post a copy of such notice at city Hall for interested permits. The notice shall set forth specifically the grounds for the engineer's intention to deny, revoke, or suspend and shall inform the applicant or permit holder or members of the public that they have ten (10) days from the date of receipt of the notice to file a written request for a hearing. The application shall be issued or denied of the permit shall be revoked, modified or suspended if a hearing request is not received within the ten (10) day period.
- C. If the applicant or permit holder or interested party or parties file(s) a timely hearing request, the city manager, or his designee, shall within ten (10) calendar days from the receipt of the request, set a time and place for the hearing. All parties involved shall have the right to offer testimonial, documentary, and tangible evidence bearing on the issues and to be represented by counsel. The decision of the city manager, or his designee, whether to issue or deny the application or revoke, make subject to additional terms and conditions, modify or suspend the permit shall be final.

(Prior code § 5-5.611)

#### 10.08.120 - Waste sampling locations.

Every establishment from which industrial wastes are discharged to the sewer system shall provide and maintain one or more outside manholes, access boxes, junction chambers, metering devices or volume and flow measuring methodologies or other sampling and measuring points approved by the engineer which will allow the separate measuring and sampling of industrial and domestic wastes. The engineer may approve sampling points and measuring devices or methodologies which will permit the combined sampling and measuring of industrial and domestic wastes only for establishments discharging prior to the effective date of the ordinance codified in this chapter. Unless otherwise approved by the engineer, domestic and industrial wastes shall be kept completely separated upstream of such sampling and/or measuring points. Establishments that are billed for sewer service on the basis of sewage effluent constituents shall provide a suitable means for sampling and/or measurement of flow to determine billing constituents. Sampling points shall be so located that they are safe and accessible to city inspectors at any reasonable time during which discharge is occurring.

(Prior code § 5-5.612)

# 10.08.130 - Discharger monitoring.

- A. The engineer, or his or her authorized representatives, may conduct all inspection, surveillance, and monitoring procedures necessary to assure compliance with applicable sections of this or with federal or state regulations.
- B. Representatives of the engineer shall be authorized to enter without unreasonable delay, during hours of discharge from the facility or hours of operation, any premises of any discharger in which an industrial waste source or treatment system is located or in which records are required to be kept to assure compliance with this chapter and applicable federal, state of California, and county of Santa Clara regulations. Records shall be available to city personnel for inspection and copying.
- C. In addition to any other remedy available to city, city inspectors may issue compliance directives at the time of the inspection to require the discharger to implement actions which will correct violations of this chapter or the permit. Such directive shall be considered as an additional condition on the dischargers' permit and may be reviewed as provided in <u>Section 10.08.110</u>

(Prior code § 5-5.613)

# 10.08.140 - Trucker's discharge permit.

- A. All persons operating vacuum or "cesspool" pump trucks or other liquid waste transport trucks desiring to discharge septic tank, seepage pit, interceptor or cesspool contents, or other liquid wastes to the sewer system shall first acquire a trucker's discharge permit from the city.
- B. Truck transported industrial wastes shall be discharged only at the locations specified for the specific waste. The city shall require payment for treatment and disposal costs or may refuse permission to discharge certain prohibited wastes in accordance with city's utilities rules and regulations. Denial, suspension, or revocation of such permit shall be in accordance with Sections 10.08.100 and 10.08.110 of this chapter.

(Prior code § 5-5.614)

## 10.08.150 - Limitations on point of discharge.

No person shall discharge any substances directly into a manhole or other opening in a city sewer, other than through an approved building sewer, or other location approved by the engineer.

(Prior code § 5-5.615)

#### 10.08.160 - Storage of hazardous materials above sinks or drains.

No person shall store hazardous materials above a sink that is connected to the sewer in a commercial or industrial facility. The superintendent may allow an exception for facilities existing as of January 1, 1995, when the hazardous materials are secondarily contained and when constrained to prevent accidental spills caused by earthquakes and other occurrences.

(Prior code § 5-5.616)

#### 10.08.170 - Confidentiality.

- A. Any information submitted to engineer pursuant to this chapter may be claimed as confidential by the submitter. Any such claim must be asserted at the time of submission in the manner prescribed on the application form or, in the case of other submissions, by stamping the words "confidential business information" on each page containing such information. Information submitted prior to the inclusion of this section in the ordinance codified in this chapter may be withdrawn and replaced by submittals stamped "confidential business information." If no such claim is made at the time of submission or within ninety (90) days after this section becomes effective, the information may be made available to the public without further notice.
- B. Upon receipt of a request for the release of information to the public which includes information which the discharger has notified the engineer is claimed to be a trade secret as provided herein, the engineer shall notify the discharger in writing of the request by certified mail, return receipt requested. The superintendent shall release the information to the public, but not earlier than thirty (30) days after the date of mailing the notice of the request for information, unless, prior to the expiration of the thirty (30) day period, the discharger files an action in an appropriate court for a declaratory judgment that the information is subject to protection under the laws of the state of California or for an injunction prohibiting disclosure of the information to the public and promptly notifies the engineer of that action. This section does not permit a discharger to refuse to disclose the information required pursuant to this chapter to the engineer.
- C. Information and data provided to the engineer pursuant to this section which constitute effluent or flow data shall be available to the public without restriction.
- D. A discharger may be prohibited from discharging a substance unless its composition is made known to the engineer.

(Prior code § 5-5.617)

# 10.08.180 - Accidental discharge prevention.

Each discharger shall provide adequate protection to prevent accidental discharge of hazardous or prohibited materials or other wastes regulated by this chapter. Where directed by the engineer, or his or her designee, the discharger shall install retention basins, dikes, storage tanks, or other facilities designed to eliminate, neutralize, offset, or otherwise negate the effects of prohibited materials or wastes which may be accidentally discharged in violation of this chapter.

(Prior code § 5-5.618)

## 10.08.190 - Discharger self-monitoring.

- A. As a condition of discharge, the superintendent may require the discharger to conduct a sampling and analysis program of the discharger's industrial waste of a frequency and type required by the superintendent to demonstrate compliance with the requirements of this chapter. This discharge permit shall specify the minimum frequency and type of samples, flow monitoring, measuring, and analyses to be conducted by the discharger. The permit may also specify the type of sampling equipment and flow-monitoring equipment which must be installed and used. The required self-monitoring program will depend on factors such as flow, potential for the discharge to cause interference, pass through, or upset of treatment processes, pollutants present, and prior compliance history (if any) of the discharger. Additional monitoring may be required by the superintendent for violation follow-up, assisting the city in evaluating effects of the discharge, or as part of a compliance directive or notice of violation.
- B. Information to be included in reports of self-monitoring and acceptable sampling and analytical methods are specified in 40 CFR Part 403.12 (g) and 40 CFR Part 136. Samples shall be analyzed at the discharger's expense by a laboratory accredited by the state of California Department of Health for such analysis. The detection limit used by the discharger shall be no greater than one-tenth of the lowest applicable effluent limit for those substances reported as nondetectable.
- C. The self-monitoring reports and notices required by the pretreatment regulations shall be submitted to the superintendent or his or her designee on the dates specified.
- D. The superintendent may require self-monitoring for facilities for which a permit has not been issued. In addition, the superintendent may require investigations or studies to determine methods of reducing toxic constituents in the discharge. The superintendent may also request that information be submitted within a reasonable time concerning the chemical or biological constituents of any substance or chemical product which could potentially be discharged into the sewer system or into the storm drain system, or which the superintendent determines may, alone or in accumulation with other discharges, contribute to a violation by the plant of any applicable water quality standards or of any of its NPDES permits or contribute to an upset of plant processes.

(Prior code § 5-5.619)

# 10.08.200 - Prohibitions.

Wastes discharged into the sewer system shall not have characteristics which by themselves or by interaction with other wastes may:

- A. Endanger the health and safety of the public or city personnel;
- B. Cause damage to the sewer system;
- C. Create nuisance such as odors or coloration;
- D. Result in extra cost of collection, treatment, or disposal;
- E. Interface with, inhibit, or disrupt any wastewater treatment process the plant, its treatment processes, sludge processes, or operations in such manner to cause violations of the plant's NPDES permit, or any regulatory requirements, or result in the use of sludge in noncompliance with any applicable requirements. This shall include instances due to flow rate and/or pollutant concentration and applies to increases in magnitude or duration of violation by the plant;
- F. Exit the plant into waters of the United States in quantities or concentrations which contribute to a violation of any regulatory requirement applicable to the plant. This shall include increases in

- magnitude or duration of any violation or period of noncompliance;
- G. Cause the temperature of the influent flow to the plant to exceed forty (40) degrees Celsius (one hundred four (104) degrees Fahrenheit);
- H. Prevent, hinder, delay, or impede compliance with effluent quality requirements established by regulatory agencies, or exceed the same;
- I. Cause wastewater quality to fall outside reclamation feasibility limits.

(Prior code § 5-5.620)

# 10.08.210 - Copper-based root control chemicals.

No person shall discharge, dispose of, or add to the sanitary sewer system or to the storm drain system any substance containing greater than five percent copper by weight, to control roots or for any other purpose.

(Prior code § 5-5.621)

# 10.08.220 - Grease disposal prohibited.

No person shall dispose of any grease, or cause any grease to be disposed, by discharge into any drainage piping, by discharge into any public or private sanitary sewer, by discharge into any storm drainage system, or by discharge to any land, street, public way, river, stream, or other waterway.

(Prior code § 5-5.622)

## 10.08.230 - Unpolluted water.

Unpolluted water shall not be discharged through direct or indirect connection into the sanitary sewer system unless a permit is issued by the city. As used in this section, unpolluted water shall include stormwater from roofs, yards, foundation, or under-drainage, which meets all state and federal requirements for discharge to surface waters of the United States. The city may approve the discharge of such water into the sewer system only when no reasonable alternative method of disposal is available. If a permit is granted for the discharge of such water into the sewer system, the user shall pay the applicable charges and fees and shall meet such other conditions imposed by the superintendent.

(Prior code § 5-5.623)

#### 10.08.240 - Standards.

The following standards shall apply to all discharges to the sewer at a designated sampling location determined by the engineer to be consistent with the dilution prohibition contained in <u>Section 10.08.210</u> of this chapter:

- A. The categorical standards set forth in 40 CFR Chapter I, subchapter N, Parts 405 through 471 shall apply to all applicable sources. The definitions and procedures for establishing individual effluent limitations shall be as specified therein. Nothing in this chapter shall be construed as allowing less stringent limitations.
- B. Local limitations, in addition to those specified in this section, shall be developed by the superintendent based upon the prohibitions contained in <u>Section 10.08.190</u> of this chapter. These limitations will be imposed on appropriate dischargers via industrial waste discharge permits or

- modifications to existing permits.
- C. In addition to the requirements of subsections A and B of this section, the following requirements shall apply where they are more stringent:

Parameter		Instantaneous
	Average Concentration	Maximum Minimum
Chemical oxygen demand (COD, mg/L)	1000	2000
Oil and grease* (mg/L)	<del></del>	20 —-
Oil and grease (total), (mg/L)	<del></del>	200
Suspended solids (mg/L)	3000	6000
Total dissolved solids (mg/L)	5000	10000
Temperature (degrees F)		
<30 gpm and < 30 minutes		150 F
All other times:		120 F
Fluoride (mg/L)	65	65
рН		11.0 5.0

- D. Dyes. Wastes showing excessive coloration shall not be discharged into the sewer system. Excessive coloration shall be defined as any coloration in a waste which, for any wavelength, displays less than sixty (60) percent of the light transmissibility of distilled water under the following conditions:
  - 1. After filtration through a 0.45-micron membrane filter;
  - 2. In the pH range of 5.5 to 11.0;
  - 3. Through a one-centimeter light path;
  - 4. A maximum spectrum band width of ten (10) crons nanometers;
  - 5. Through the wavelength range from four hundred (400) to eight hundred (800) nanometers.
- E. Explosives. No solids, liquids, or gases, which by themselves or by interaction with other substances may create fire or explosion hazards, including waste streams with a closed cup flashpoint of less than one hundred forty (140) degrees Fahrenheit (sixty (60) degrees Celsius), shall be discharged. Flammable substances including, but not limited to, acetone, alcohol, benzene, gasoline, xylene, hexane, and naphtha shall not be discharged into the sewer system except where present in contaminated groundwater discharges being discharged under an exceptional waste permit issued by the city. Where groundwater discharges contain such contaminants, the discharger shall monitor the

<sup>\*</sup> Gravity separation at a temperature of twenty (20) degrees Celsius and a pH of 4.5.

<sup>\*\*</sup>Where the pH is monitored continuously, no individual deviation from the above range shall exceed twenty (20) minutes in length for discharges less than ten thousand (10,000) gallons per day nor ten (10) minutes in length for discharges greater than ten thousand (10,000) gallons per day. The total time of deviations during any seven-calendar-day period shall not exceed a total of sixty (60) minutes. Any pH reading less than or equal to 2.0 or greater than or equal to 12.5 is prohibited.

sewer atmosphere for explosivity and flammability using a properly calibrated meter designed for such purpose. The frequency of such monitoring shall be defined in the permit. Whenever ten (10) percent of the lower explosive level is exceeded, the discharger shall immediately notify the superintendent of the potential hazard in the sewer within fifteen (15) minutes of making the determination of threatened explosivity. The discharger shall follow verbal notification with a written explanation of the cause of the explosive hazard within five working days, with corrective actions taken to alleviate the situation and measures taken to prevent a reoccurrence. The discharger shall not recommence without prior written approval of the superintendent or his or her designated representative. Where flammable substances are used in processes, separate collection and disposal outside the sewer system shall be provided.

- F. Grease and oil. Grease and/or oil shall not be discharged into the sewer system if the average concentration of floatable oil and/or grease (defined as that which is subject to gravity separation at a temperature of twenty (20) degrees Celsius at a pH of 4.5) exceeds twenty (20) milligrams per liter; nor shall the total oil and/or grease concentration exceed two hundred (200) milligrams per liter. In addition, the discharge of petroleum oil, nonbiodegradable cutting oil, or products of mineral origin in amounts that cause interference or pass through, as defined by EPA regulations, shall be prohibited.
- G. Hazardous, noxious, or malodorous substances. No industrial waste shall be discharged which, alone or in combination with other wastes, may create a public nuisance or hazard, make human entry into the sewers unsafe, or constitute a discharge of hazardous waste.

Permitted dischargers shall be required to certify at least every six months in their periodic report of continued compliance (PRCC) that their waste does not constitute a hazardous waste and that during the previous six months, no discharge of hazardous waste has occurred. Dischargers shall be required (as a condition to permission to discharge) to file with the Los Altos fire department a current hazardous materials management plan (HMMP) and to have on-site copies of material safety data sheets for all hazardous materials stored, generated, or used at the discharger's site. Should any discharge of a hazardous waste occur, the discharger shall verbally notify appropriate agencies, including the EPA, the Regional Water Quality Control Board and the superintendent as soon as possible, but in no event later than twenty-four (24) hours after such discharge.

Appropriate records of hazardous waste disposal, manifest inventories of stored virgin and used hazardous materials, and other documentation required by the HMMP shall be kept and made available for inspection and/or copying at the city's request.

Mercaptans and dissolved sulfides shall not be discharged in concentrations exceeding 0.1 milligram per liter.

H. Organic solvents. Except as permitted by other sections of this chapter, the sewer shall not be used as a means of disposal for organic solvents. Wastewater discharged into the sewer shall not contain a sum total greater than one thousand (1,000) milligrams per liter of acetone, ethanol, methanol, or isopropyl alcohol, in any combination. Dischargers having organic solvents on-site or using the same shall provide and use a separate collection and disposal system outside the sewer system and shall provide safeguards against their accidental discharge into the sewer. An approved solvent management plan to prevent entry to the sanitary sewer and accidental spill prevention plans shall be filed by the discharger as a condition of permission to discharge to the sanitary sewer. Records of appropriate

disposal and handling shall be maintained by the discharger and shall be available for inspection and copying by city personnel.

Organic solvents shall include, but shall not be limited to, those used in dry cleaning establishments, and shall also include separator water generated by dry cleaning equipment. Neither the organic solvent nor the separator water may lawfully be discharged into the sewer or storm drain system.

I. Total toxic organics. The prohibition against the disposal of organic solvents contained in subsection G of this section may be replaced by a specific limitation on total toxic organics (TTO). Any such limitation must be contained in an industrial waste permit and be based either on the appropriate categorical standard of the pretreatment regulations or the following:

Total toxic organics (TTO) is the sum of all quantifiable values greater than 0.01 milligram per liter from the list of toxic organic pollutants contained in 40 CFR Part 433.11(e). The sum of the TTO shall be less than 1.0 milligram per liter as an instantaneous maximum. No individual toxic organic compound (except for phenol) shall exceed 0.75 milligram per liter as an instantaneous maximum. These limitations are subject to change in the future as the requirements placed on the plant become more stringent and as the process for establishing the industrial waste limitations is refined.

- J. Radioactivity. The discharge of radioactive wastes into the sewer system shall conform to the requirements of California Radiation Control Regulations, Title 17, California Code of Regulations, Chapter 5, subchapter 4, and as subsequently amended.
- K. Solids. No material shall be discharged into the sanitary sewer that will obstruct or damage the collection system, treatment system, or appurtenances. Specific prohibitions are as follows:
  - 1. Inert solids. The discharge of inert solids including, but not limited to, sand, glass, metal chips, bone, plastics, etc., into the sewer is prohibited. Settling chambers or treatment works shall be installed where necessary to prevent the entry of inert solids into the sewer system.
  - Solid particles. Industrial wastes shall not contain particulate matter that will not pass through a
    one-half-inch screen; this subsection shall not apply to domestic sewage from industrial
    establishments.
- L. Stored liquid wastes. Liquid, aqueous-based wastes that have been collected and held in tanks or containers shall not be discharged into the sewer system except at locations authorized by the engineer to collect such wastes. Wastes of this category include but are not limited to:
  - 1. Chemical toilet wastes;
  - 2. Industrial wastes collected in containers or tanks;
  - Pleasure boat wastes;
  - 4. Septic tank pumping;
  - 5. Trailer, camper, housecar, or other recreational vehicle wastes.
- M. Toxicity. The following is a nonexclusive list of toxic substances and the maximum concentration allowed for each discharge:

Toxicant	Instantaneous	
	Maximum	
	Concentration	
	Allowable (mg/L)	

Arsenic	0.1
Barium	5.0
Beryllium	0.75
Boron	1.0
Cadmium	0.1
Chromium, hexavalent	1.0
Chromium, total	2.0
Cobalt	1.0
Copper	2.0
Cyanide	1.0
Formaldehyde	5.0
Lead	0.5
Manganese	1.0
Mercury	0.01
Methyl Tertiary Butyl Ether (MTBE)	0.75
Nickel	0.5
Phenols	1.0
Selenium	1.0
Silver	0.25
Zinc	2.0

For discharges greater than fifty thousand (50,000) gallons per day through any single sampling location, the maximum concentration will be one-half the values listed in the table, with the exception of silver, nickel, and mercury, for which the limits shall remain 0.25 milligram per liter, 0.5 milligram per liter, and 0.01 milligram per liter, respectively, regardless of flow.

The maximum concentration allowable for mercury set forth in this section shall not be applicable to dental facilities using mercury-containing amalgam. Dental facility requirements are set forth in <u>Section 10.08.260</u> of this chapter.

The maximum concentration allowable for silver set forth in this section shall not be applicable to photographic materials processing. Silver limitations for photo processors are set forth in <u>Section 10.08.250</u> of this chapter.

The maximum concentration allowable for copper, set forth in this section shall apply to all discharges except where more stringent maximum concentration limitations are specified elsewhere in this code.

These limitations are subject to change in the future as the requirements placed on the plant become more stringent and as the process for establishing the industrial waste limitations is refined.

N. Discharge limitations at the point of sampling shall be specified in each discharge permit based on flow and waste stream information supplied in the discharger's permit application, applicable federal categorical limitations on process wastewaters, and other pertinent information. Discharge limitations may be expressed both in terms of total mass discharged and concentration.

(Ord. 05-275 § 3: Ord. 05-274 § 3: prior code § 5-5.624)

# 10.08.250 - Requirements for photographic materials processing.

A. All photoprocessors shall comply with either subsection (2) or subsection (3) of this subsection (A). Persons who fully comply with subsection (3) shall not be required to obtain an industrial waste discharge permit pursuant to <u>Section 10.08.040</u> unless required to do so pursuant to other sections of this chapter, but shall be required to meet all applicable wastewater discharge limits and requirements.

#### 1. Definitions.

- a. Photographic materials processing. For the purposes of this section, "photographic materials processing" shall mean developing silver-bearing film, including x-ray film, or photographic paper.
- b. Photoprocessor. For the purposes of this section, "photoprocessor" shall mean any person who owns a photographic materials processing system, or conducts photographic materials processing, including a business that does photographic materials processing, or any person who engages in photographic materials processing.
- c. Spent solutions. For the purposes of this section, "spent solutions" shall mean spent fixer, bleach fix, stabilizer from washless systems, silver-bearing cleaning solutions, and functionally similar solutions other than washwater.
- d. Regeneration. For the purposes of this section, "regeneration" shall mean the treatment of washwater, fix, or bleach fix for re-use.
- e. Washwater. For the purposes of this section, "washwater" shall mean water that has been used to rinse fix or bleach fix from photographic film or paper.
- 2. Silver removal system. Persons who comply with this subsection (2) shall install and operate in their facilities a silver removal system, in a manner which shall ensure consistent compliance with the following effluent standards:
  - a. The maximum allowable discharge concentration of silver shall be 1.0 milligram per liter for photoprocessors that submit documentation satisfactory to the engineer evidencing utilization of one or more of the following technologies:
    - (i) Washless minilab equipment; or
    - (ii) A water recirculating system that reduces washer consumption by a minimum of sixty (60) percent. The reduction shall be based on manufacturers' minimum recommended washwater rates; and achievement of such reduction shall be documented by the photoprocessor to the satisfaction of the engineer.
  - b. The maximum allowable discharge concentration of silver shall be 0.5 mg/liter for all silver removal facilities not covered by subsection (2) (a) of this section.
  - c. All spent solutions and washwater that are not sent off-site shall be treated to ensure consistent compliance with the effluent standards set forth in this subsection (2). Silver removal from washwater shall be conducted in a manner that does not reduce the effectiveness of the treatment of spent solutions.
  - d. The photoprocessor shall sample the discharge at a frequency determined by the engineer, based upon the flow rate from the facility. However, in no event shall sampling be done less

frequently than once a month. A duplicate of each sample collected shall be kept for the use of city inspectors. A sampling port shall be installed in accordance with specifications set forth in the wastewater discharge permit.

- e. Every person owning or operating a silver removal system shall cause such system to be serviced at least once per year by the manufacturer, equipment distributor, or qualified consultant who shall certify that all equipment in the system is functioning in accordance with the manufacturer's standards for such equipment. A record of system service shall be maintained at the facility where the system is located, and be available for inspection by inspectors upon request.
- f. Every person intending to comply with the provisions of this subsection (2), shall submit a compliance plan to the engineer on or before April 1, 1991. The compliance plan shall contain a description of the silver removal system and any regeneration systems to be used to meet the discharge limits set forth in this subsection (2). The compliance plan shall include, but not be limited to, equipment specifications, waste volume estimates, and proposed procedures for sampling and testing. No person shall commence operating a silver removal system after June 30, 1991 without having submitted a compliance plan to the engineer at least forty-five (45) days prior to commencing operation of such system.

Every person intending to comply with the provisions of this subsection (2) shall submit an annual report to the engineer on or before February 1, 1992, and annually thereafter. The annual report shall contain the following information for the preceding calendar year:

- Type and description of silver removal processes and any regeneration systems employed;
- (ii) Amount of spent solutions generated;
- (iii) Amount of washwater generated;
- (iv) Dates of equipment servicing;
- (v) Description of any major changes in equipment or operation; and
- (vi) All wastewater sampling data.
- Off-site disposal. Persons who comply with this subsection shall ship or cause to be shipped offsite, for recovery or appropriate disposal, all spent solutions or shall regenerate all spent solutions on-site.

Storage, shipment and disposal of spent solutions shall be in accordance with all state, federal, and local requirements.

Every person who complies with this subsection (3) shall maintain, or cause to be maintained, records that detail the purchase data and quantity of all new fixer, bleach fix, stabilizer and functionally similar solutions kept or used by such person. Such person shall also maintain, or cause to be maintained, detailed disposal records that include the date, type, and amount of waste solution disposed of; the name, address, and identification number of the shipper; and the ultimate destination of each batch of waste solution shipped off-site. Such person shall also maintain, or cause to be maintained, a record of the amount of spent solutions regenerated on-site.

All records required to be kept pursuant to this subsection shall be kept for a period of three years at the photoprocessing site, and shall be available for immediate inspection upon request therefor by city inspectors during normal business hours.

Beginning on or before February 1, 1992, and annually thereafter, every photoprocessor intending to comply with this subsection shall submit to the engineer a summary of the required records maintained by such photoprocessor relating to purchase and disposition of photographic solutions. The summary shall be on a form provided by the engineer. Along with the summary, every photoprocessor shall submit a statement certifying that it is in compliance with this subsection and that the required records are available for inspection.

Photoprocessors that comply with this subsection need not meet the silver discharge limitations set forth in subsections (2)(a) or (2)(b) of this section, nor the silver discharge limitations set forth in <u>Section 10.08.240(m)</u> with respect to the photographic materials processing portion of their operations; provided, however, that those photoprocessors generating a total of one hundred (100) gallons or more per month of spent solutions shall be required to meet the silver limitations of subsection (2) of this section with respect to washwater, even if all spent solutions are shipped off-site.

- B. Compliance schedule. The dates by which compliance with either subsection (A)(2) or (A)(3) of this section shall be achieved as follows:
  - 1. All photoprocessors generating less than twenty (20) gallons per month of spent solutions shall meet the subject requirements on or before September 31, 1991.
- 2. All other photoprocessors shall meet the subject requirements on or before June 30, 1991. (*Prior code § 5-5.625*)

## 10.08.260 - Requirements for dental facilities that remove or place amalgam fillings.

A. Definitions. For the purposes of this section, the following words and phrases shall be as defined herein:

"Amalgam separator" is a device that employs filtration, settlement, centrifugation, or ion exchange to remove amalgam and its metal constituents from a dental office vacuum system before it discharges to the sewer.

"Amalgam waste" means and includes noncontact amalgam (amalgam scrap that has not been in contact with the patient); contact amalgam (including, but not limited to, extracted teeth containing amalgam); amalgam sludge captured by chairside traps, vacuum pump filters, screens, and other amalgam-trapping devices; used amalgam capsules; and leaking or unusable amalgam capsules.

"ISO 11143" is the International Organization for Standardization's standard for amalgam separators.

- B. All owners and operators of dental facilities that remove or place amalgam fillings shall comply with the following waste management practices:
  - 1. No person shall rinse chairside traps, vacuum screens, or amalgam separators equipment in a sink or other connection to the sanitary sewer.
  - 2. Owners and operators of dental facilities shall ensure that all staff members who handle amalgam

- waste are trained in the proper handling, management, and disposal of mercury-containing material and fixer-containing solutions, and shall maintain training records that shall be available for inspection by the superintendent or designee during normal business hours.
- 3. Amalgam waste shall be stored and managed in accordance with the instructions of the recycler or hauler of such materials.
- 4. Bleach and other chlorine-containing disinfectants shall not be used to disinfect the vacuum line system.
- 5. The use of bulk mercury is prohibited. Only precapsulated dental amalgam is permitted.
- C. All owners and operators of dental vacuum suction systems, except as set forth in subsections D and E of this section, shall comply with the following:
  - 1. An ISO 11143-certified amalgam separator device shall be installed for each dental vacuum suction system on or before March 31, 2005; provided, however, that all dental facilities that are newly constructed on and after the effective date of the ordinance codified in this section shall include an installed ISO 11143-certified amalgam separator device. The installed device must be ISO 11143-certified as capable of removing a minimum of ninety-five (95) percent of amalgam. The amalgam separator system shall be certified at flow rates comparable to the flow rate of the actual vacuum suction system operation. Neither the separator device nor the related plumbing shall include an automatic flow bypass. For facilities that require an amalgam separator that exceeds the practical capacity of ISO 11143 test methodology, a noncertified separator will be accepted, provided that smaller units from the same manufacturer and of the same technology are ISO-certified. Alternative materials and methods may be proposed to the superintendent for approval, pursuant to Section 10.08.490 of this chapter.
  - 2. Proof of certification and installation records shall be submitted to the superintendent within thirty (30) days of installation.
  - 3. Amalgam separators shall be maintained in accordance with the manufacturer's recommendations. Installation, certification, and maintenance records shall be available for immediate inspection upon request therefor by the superintendent or designee during normal business hours.
- D. Facilities with vacuum suction systems that meet all of the following conditions may apply to the superintendent for an exemption to the requirements of subsection C of this section:
  - 1. The system was installed before October 1, 2003.
  - 2. The system is a dry vacuum pump system with an air-water separator.
  - 3. The sedimentation tank is non-bottom draining, with the drain above the anticipated maximum level of accumulated sludge.
  - 4. Evidence of regular pumpouts (a minimum of once a year, or more often if either directed by the manufacturer or necessary to keep solids from exiting through the drain) is maintained and open to inspection by the superintendent during normal business hours.
  - 5. The system has no direct discharge pipe to the sewer on the bottom of the sedimentation tank.

An owner or operator whose facility meets conditions (1) through (5) of this subsection may apply for exemption by written letter to the superintendent. The superintendent or designee will review the system and, if the exemption is approved, shall provide a written letter of exemption.

An exemption obtained pursuant to this subsection shall expire upon installation of a new vacuum system. Upon expiration of the exemption, the facility shall comply with subsection C of this section before commencing further operation.

- E. The following types of dental practice are exempt from this section, provided that the removal or placement of amalgam fillings occurs at the facility no more than three days per year:
  - 1. Orthodontics;
  - 2. Periodontics;
  - 3. Oral and maxillofacial surgery;
  - 4. Radiology;
  - 5. Oral pathology or oral medicine;
  - Endodontistry and prosthodontistry.

(Ord. 05-275 § 4: Ord. 05-274 § 4: prior code § 5-5.626)

#### 10.08.270 - Vehicle service facilities.

- A. Definitions. For the purposes of this section, the following words and phrases shall be as defined herein:
  - "Commercial vehicle washing facility" means a commercial facility where vehicle washing is a
    primary business activity. Commercial vehicle washing facilities include, but are not limited to,
    mobile washing rigs.
  - 2. "Fleet washing facility" means a facility for washing vehicles, at a location where a business maintains six or more vehicles.
  - 3. "Ground surfaces" means and includes dirt, gravel, or other unpaved surfaces.
  - 4. "Vehicle" means a mode of transporting people or things. Vehicles include, but are not limited to, automobiles, trucks, recreational vehicles, tractors, airplanes, and boats.
  - 5. "Vehicle fluid" means a liquid used in or drained from a motor vehicle. Vehicle fluids include, but are not limited to, gasoline, diesel fuel, motor oil, brake fluid, radiator fluid, hydraulic fluid, transmission fluid, and coolant.
  - 6. "Vehicle service facility" means a commercial or industrial facility that conducts one or more of the following operations with respect to vehicles or components of vehicles: vehicle repair, fuel dispensing, vehicle fluid replacement, engine and parts cleaning, body repair, vehicle salvage and wrecking or vehicle washing.
- B. All vehicle service facilities shall be operated, on and after October 1, 1992, in accordance with the following standards:
  - 1. No person shall dispose of, nor permit the disposal, directly or indirectly, of vehicle fluids, hazardous materials, or rinsewater from parts cleaning operations into storm drains.
  - 2. All owners and operators of vehicle service facilities shall ensure that any vehicle fluid, hazardous material, or rinsewater from parts cleaning operations that comes into contact with any floor, pavement or ground surface is cleaned up immediately from such surface.
  - 3. No person shall dispose of vehicle fluids, hazardous material, or rinsewater from parts cleaning operations into the sanitary sewer system except pursuant to an industrial waste discharge permit

- obtained in accordance with this chapter.
- 4. No vehicle service facilities shall contain floor drains, excepting only such floor drains as are connected to wastewater pretreatment systems for which an industrial waste discharge permit has been obtained in accordance with this chapter.
- 5. No tanks, containers or sinks used for parts cleaning or rinsing shall be connected to the storm drain system, or to the sanitary sewer system except pursuant to an industrial waste discharge permit obtained in accordance with this chapter.
- 6. No person shall perform vehicle fluid removal outside a building, nor on asphalt or ground surfaces, whether inside or outside a building, except in such a manner as to ensure that any spilled fluid will be in an area of secondary containment.
- 7. Leaking vehicle fluids shall be contained or drained immediately.
- 8. No person shall leave unattended drip pans or other open containers containing vehicle fluid, unless such containers are in use or in an area of secondary containment.
- 9. No person shall discharge wastewater from vehicle washing operations or wash racks to the sanitary sewer system except pursuant to an industrial waste discharge permit obtained in accordance with this chapter. Nothing in this subsection shall be construed to prohibit the proper reuse of wastewater.
- 10. No person shall discharge into the storm drain water from vehicle washing operations, except from rinsing of vehicle exterior surfaces, with water only, for appearance purposes. This exception does not apply to commercial vehicle washing facilities or fleet washing facilities.
- 11. Vehicle service facilities shall be cleaned using only those methods of cleaning that ensure that no materials are discharged to the storm drain or to the sanitary sewer system, except for wastewater which is discharged to the sanitary sewer system pursuant to an industrial waste discharge permit obtain in accordance with this chapter; provided, however, that a permit shall not be required for facilities that use the following three-step sequence for cleaning floors.
  - a. Clean up spills with rags or other absorbent materials;
  - b. Sweep floor using dry absorbent material;
  - c. Mop floor. Mop water must be discharged to the sanitary sewer via a toilet or sink.
- 12. All owner and operators of vehicle service facilities shall ensure that spill prevention and clean-up equipment and absorbent materials are kept in stock at all times and are readily available for use.
- 13. No acid-containing batteries shall be stored except within secondary containment.
- 14. All owners and operators of vehicle service facilities shall ensure that all employees of such facilities are trained, upon hiring and annually thereafter, regarding best management practices in accordance with guidelines issued and published by the superintendent of the plant.
- 15. All owners and operators of vehicle service facilities shall post or cause to be posted signs on all storm drains located on the property of the facility notifying persons that the discharge of wastes into the storm drain is illegal. In the case of any conflict between the provisions of this section and other provisions of this chapter, this section will apply.

(Prior code § 5-5.627)

10.08.280 - Grease removal device required.

- A. The owner of every newly constructed, remodeled, or converted commercial or industrial facility with one or more grease generating activities, including food service facilities with new or replacement kitchens, for which a building permit is issued on or after January 1, 1992, shall install or cause to be installed a grease interceptor for each grease generating activity, of a size equal to or greater than the minimum size meeting the definition of "grease removal device," as set forth in Section 108 of the then currently adopted edition of the Uniform Plumbing Code.
- B. The owner of every commercial or industrial generator of grease, including food service facilities, serviced by a sewer collection line found to have a grease blockage, a history of grease blockage, or accelerated line maintenance resulting from grease disposal shall install or cause to be installed, upon notification by the superintendent of the plant, a grease removal device.
- C. The owner of every commercial or industrial generator of grease, including food service facilities, for which installation of grease removal devices is not required pursuant to subsections (a) or (b) of this section, shall install or cause to be installed a grease removal device for each grease generating activity, on or before January 1, 1997.
- D. All grease removal device(s) shall be installed on the premises where grease is used or generated and shall be sized in conformance with Chapter 7 of the then currently adopted edition of the Uniform Plumbing Code. The contents of all grease removal devices shall be removed periodically as necessary to prevent violations of this chapter. At a minimum, the contents shall be removed every six months. All grease removal devices shall be kept in good repair, and shall be maintained in continuous operation. A log of all grease removal activities shall be maintained at the facility showing the date of removal, the amount removed and the disposition of the removed contents. The log shall be retained for a period of three years, and shall be available for inspection by city inspectors upon request.

(Prior code § 5-5.628)

## 10.08.290 - Prohibition against dilution.

Except where expressly authorized to do so by an applicable categorical standard provided in the pretreatment regulations, no discharger shall ever increase the use of process water, or in any other way, dilute a discharge as a partial or complete substitute for adequate treatment to achieve compliance with such categorical standard or any other requirement of this chapter.

(Prior code § 5-5.629)

#### 10.08.300 - Standards for other industrial wastes.

The engineer may establish standards for any industrial wastes not specifically referred to in this article. Said standards shall be published and shall be made available to any person requesting a copy of said standards.

(Prior code § 5-5.630)

# 10.08.310 - Damage to facilities.

When a discharge causes any obstruction, damage, or any other impairment to city facilities, the city may assess a charge against the discharger to reimburse the city for costs incurred to clean or repair said facility.

(Prior code § 5-5.631)

#### 10.08.320 - Enforcement.

- A. Civil penalties. Any person who intentionally or negligently violates any provision of this article or any provision of any permit issued pursuant to this chapter shall be civilly liable to the city in a sum not to exceed twenty-five thousand dollars (\$25,000.00) for each day in which such violation occurs. The city may petition the Superior Court pursuant to Section 54740 of the Government Code of the State to impose, assess, and recover such sums. The remedy provided in this section shall be cumulative and not exclusive and shall be in addition to all other remedies available to the city.
- B. Notice of noncompliance. Unless the engineer finds that the severity of the violation warrants immediate action under subsection (A) or (B) of this section or permit revocation or suspension, he shall issue a notice of noncompliance which:
  - 1. Enumerates the violations found; and
  - 2. Orders compliance by a date certain.
- C. If the violations are not abated in the time period identified further action may be taken by the engineer, including, but not limited to, suspension, revocation or modification of the discharger's permit pursuant to <u>Section 10.08.100</u>

(Prior code § 5-5.632)

## 10.08.330 - Compliance with the pretreatment regulations.

All industrial dischargers subject to city pretreatment regulations shall be in conformance with such, including but not limited to, effluent standards, monitoring requirements, and reporting requirements. In the event of any apparent conflicts between the requirements established in this article and federal EPA requirements, the most restrictive limitation shall apply.

(Prior code § 5-5.633)

## 10.08.340 - City right to terminate discharge.

The city reserves the right to terminate sewer service for noncompliance with the provisions of this chapter which reasonably appear to present an imminent endangerment to the health, safety, and welfare of persons. The discharger shall immediately cease discharge of any waste presenting such a hazard, upon verbal and/or written notice of the engineer or his designated representative. Such termination shall be effective immediately, but shall be reviewable pursuant to the hearing process provided in <u>Section 10.08.110</u>.

(Prior code § 5-5.634)

# 10.08.350 - Noncompliance and increased loading reporting.

- A. Noncompliance with the provisions of this chapter that are known to the discharger shall be reported verbally as soon as possible but no later than twenty-four (24) hours of the discharger's knowledge of the noncompliance. A written report to the engineer shall be submitted within five days explaining the nature, volume and duration of the noncompliance, mitigation measures taken to correct the noncompliance and to prevent recurrence.
- B. Such notification will not relieve any discharger of liability for any expense, including but not limited to, costs for counter measures; loss or damage to the sewer system and/or treatment plant or treatment process; or liability to reimburse any fines imposed on the city on the account thereof; or for damages

- incurred by any third party.
- C. The reporting requirements of subsection (A) of this section shall also apply to any short term, large or unusual increase in flow or concentration or waste constituents regardless of whether noncompliance has resulted. In addition, the cause of the incident (e.g., accidental spill) shall be reported. Notices shall be posted in process areas (or other equally effective notification procedures used) giving instruction on reporting such increases.

(Prior code § 5-5.635)

#### 10.08.360 - Construction requirements.

The owner of every new commercial and industrial building or portion thereof for which a building permit is issued on or after July 1, 1992, must cause such building to be constructed so that industrial waste is segregated, by means of separate plumbing, from domestic waste prior to converging with other wastestreams in the sanitary sewer system. For the purposes of this section only, the term "new" shall mean and apply to all of the following: newly constructed buildings; building additions that require plumbing for industrial waste; and remodeling of existing buildings to accommodate expansion of or change to a use that requires plumbing for industrial waste.

(Prior code § 5-5.636)

# 10.08.370 - Use of storm sewers required.

Stormwater and all other unpolluted drainage shall be discharged into such sewers as are specifically designated as storm sewers or into a natural outlet approved by the engineer.

(Prior code § 5-5.637)

#### 10.08.380 - Swimming pools.

It shall be unlawful for any person to discharge the contents of a swimming pool into a sanitary sewer except in the manner set forth in this section. The size of the pipe carrying the discharge water shall not be larger than two inches and shall not be under a head to exceed twenty (20) feet. If the water is discharged by pumping, the rate of flow shall not exceed one hundred (100) gallons per minute. Each swimming pool discharging into a sanitary sewer shall be equipped with an approved separator to preclude any possibility of a backflow of sewage into the swimming pool or piping system.

(Prior code § 5-5.638)

# 10.08.390 - Non-stormwater discharges.

- A. Unlawful discharges. It shall be unlawful to discharge any domestic waste or industrial waste into storm drains, gutters, creeks, or San Francisco Bay. Unlawful discharges to storm drains shall include, but not be limited to, discharge from toilets; sinks; industrial processes; cooling systems; boilers; fabric cleaning; equipment cleaning; vehicle cleaning; construction activities, including, but not limited to, painting, paving, concrete placement, sawcutting and grading; swimming pools; spas; and fountains, unless specifically permitted by a discharge permit or unless exempted pursuant to guidelines published by the superintendent.
- B. Threatened discharges. It shall be unlawful to cause hazardous materials, domestic waste, or industrial waste to be deposited in such a manner or location as to constitute a threatened discharge into storm

drains, gutters, creeks or San Francisco Bay. A "threatened discharge" is a condition creating a substantial probability of harm, when the probability and potential extent of harm make it reasonably necessary to take immediate action to prevent, reduce or mitigate damages to persons, property or natural resources. Domestic or industrial wastes that are no longer contained in a pipe, tank or other container are considered to be threatened discharges unless they are actively being cleaned up.

- C. Interior floor drains shall not be connected to storm drains.
- D. Exterior drains located in the following areas shall not be connected to storm drains:
  - Equipment or vehicle washing areas;
  - 2. Areas where equipment fluids are routinely changed;
  - 3. Areas where hazardous materials, chemicals or other uncontained materials that are easily transported by wind or water are stored and are not secondarily contained;
  - 4. Loading dock areas, except that loading dock drains to the storm drain system may be allowed if a valve or equivalent device is provided, which remains closed except when it is raining.

Secondary containment shall be provided for any rooftop equipment, tanks or pipes containing other than potable water, cooling water, heating system hot water, steam, water condensate or equivalent substances, which the superintendent determines will otherwise cause a probable discharge to the storm drain system.

E. Storm drain inlets shall be clearly marked with the words "No dumping! Flows to Bay" or equivalent. (*Prior code* § 5-5.639)

#### 10.08.400 - Requirements for machine shops.

All machine shops shall be operated in accordance with the following standards.

- A. No person shall dispose of, nor permit the disposal, directly or indirectly, of machine shop fluids, hazardous materials, mop water, or rinsewater from parts cleaning or deburring/tumbling operations into storm drains.
- B. No person shall dispose of machine shop fluids or rinsewater from parts cleaning or deburring/tumbling operations into the sanitary sewer system except pursuant to an industrial waste discharge permit obtained in accordance with this chapter.
- C. No machine shop shall contain floor drains, excepting only such floor drains as are connected to wastewater pretreatment systems for which an industrial waste discharge permit has been obtained in accordance with this chapter.
- D. Machine shops shall be cleaned using only those methods of cleaning which ensure that no materials are discharged to the storm drain or to the sanitary sewer system, except for wastewater that is discharged to the sanitary sewer system pursuant to an industrial waste discharge permit obtained in accordance with this chapter; provided, however, that a permit shall not be required for facilities that use the following three-step sequence for cleaning floors, or an approved equivalent:
  - 1. Clean up spills with rags or other absorbent materials;
  - 2. Sweep floor using dry absorbent material; and
  - Mop floor. Mop water shall be discharged to the sanitary sewer via a toilet or sink.
- E. All owners and operators of machine shops shall ensure that spill prevention, clean-up equipment

- and absorbent materials are kept in stock at all times and are readily available for use.
- F. All owners and operators of machine shops shall post or cause to be posted signs on all storm drain inlets located on the property of the facility with the words "No Dumping! Flows to Bay" or equivalent.
- G. All owners and operators of machine shops shall ensure that all employees who work directly on machine operations or clean up of such facilities are trained, upon hiring and annually thereafter, regarding best management practices for machines shops in accordance with guidelines issued and published by the superintendent.

(Prior code § 5-5.640)

#### 10.08.410 - Requirements for cooling systems, pools, spas and fountains.

- A. It shall be unlawful to discharge water from cooling systems, pools, and spas to the storm drain system.
- B. No person shall discharge or add to the sewer or storm drain, or add to a cooling system, pool, spa or fountain, any substance that contains any of the following:
  - 1. Copper in excess of 2.0 mg/liter;
  - 2. Tributyl tin compound in excess of 0.1 mg/liter; or
  - 3. Chromium in excess of 2.0 mg/liter.

The above concentration limitations shall apply to any of the above listed substances prior to dilution with the cooling system, pool, spa or fountain water.

- C. Cooling system discharges.
  - 1. As of July 1, 1998, cooling system discharges exceeding two thousand (2,000) gallons per day shall not exceed a maximum copper concentration in excess of 0.25 mg/liter. The superintendent may impose an alternative requirement to the 0.25 limit when the cycles of concentrations routinely exceed ten (10). The alternative requirement may consist of an alternative limit, or a specified maintenance program, a mass limit, or a combination of these.
  - 2. Notwithstanding the effective date of the limits set forth in subsection (C)(1) of this section, cooling system discharge operations commencing on or after July 1, 1997, shall not be required to comply with those limits until one year after the date of such commencement.
- D. Cooling system cleaning. Wastewater from cooling system cleaning where a chemical cleaner or physical scouring is used in the cleaning process shall be sampled prior to discharge to the sewer to ensure compliance with the maximum concentration limits contained in <u>Section 10.08.240</u>. For purposes of this section, "physical scouring" does not include the use of water at typical water supply pressure. The wastewater shall be analyzed for copper and any other constituents specified by the superintendent. The results of such analysis shall be reviewed by the cooling system operator prior to discharge.
- E. Devices using electricity to dissolve copper or silver into water distribution systems, cooling systems, pools, spas or fountains are prohibited.

(Prior code § 5-5.641)

## 10.08.420 - Additional copper limitations for industrial waste.

A. Industrial waste discharges to the sewer are subject to the copper limitations contained in this section

except for industrial waste from the following facilities, including facilities that are components of larger facilities, which are subject to specific limitations set forth in other provisions of this chapter.

- 1. Vehicle service facilities;
- 2. Photoprocessing facilities;
- 3. Machine shops; and
- 4. Metal fabrication facilities.
- B. No later than July 1, 1996, industrial waste discharge to the sewer from metal finishing facilities, as defined by the EPA in 40 CFR part 413 and part 433, shall meet the requirements of either subsection (1) or (2) of this subsection (B). These requirements shall apply to process wastes containing copper or nickel prior to dilution by non-metal finishing process wastes, domestic waste, and cooling water.
  - The annual average copper concentration for any twelve (12) month period shall not exceed 0.4
    mg/liter. In addition all reasonable control measures specified in accordance with standards
    published by the superintendent shall be installed and implemented; or
  - 2. The annual average pounds/day of copper shall not exceed an amount specified by the superintendent in the industrial waste discharge permit, which is based upon a pollution prevention review conducted by the city. The limitation shall be based upon those control measures having a simple payback period of five years or less. The average annual pounds per day shall be a "rolling" measurement, calculated by multiplying the flow-weighted average copper concentration for all samples taken during any twelve (12) month period by the total flow for that twelve (12) month period. The average annual pounds per day limit may be increased by the superintendent in proportion to increases in production at the discharger's facility to the extent that such production increases are within the growth allocation specified in the document prepared by Montgomery Watson, and published by the city of Palo Alto, entitled "City of Palo Alto Local Limits Development Proposed Local Limits-April, 1994."
- C. As of July 1, 1998, the maximum copper concentration in industrial waste discharges to the sewer other than those covered by subsections (A) or (B) of this section shall not exceed 0.25 mg/liter. (Prior code § 5-5.642)

## 10.08.430 - Requirements for construction operations.

- A. A spill response plan for hazardous waste, hazardous materials and uncontained construction materials shall be prepared and available at the construction sites for all projects where the proposed construction site is equal to or greater than one acre of disturbed soil and for any other projects for which the city engineer determines that it is necessary to protect surface waters. Preparation of the plan shall be in accordance with guidelines published by the city engineer.
- B. A stormwater pollution prevention plan shall be prepared and available at the construction sites for all projects greater than one acre of disturbed soil and for any other projects for which the city engineer determines that a stormwater management plan is necessary to protect surface waters. Preparation of the plan shall be in accordance with guidelines published by the city engineer.
- C. Prior approval shall be obtained from the city engineer or designee to discharge water pumped from construction sites to the storm drain. The city engineer or designee may require gravity settling and filtration upon a determination that either or both would improve the water quality of the discharge. Contaminated groundwater or water that exceeds state or federal requirements for discharge to

- navigable waters may not be discharged to the storm drain. Such water may be discharged to the sewer, provided that the requirements of <u>Section 10.08.240</u> are met and the approval of the superintendent is obtained prior to discharge.
- D. No cleanup of construction debris from the streets shall result in the discharge of water to the storm drain system; nor shall any construction debris be deposited or allowed to be deposited in the storm drain system.

(Ord. 03-247 § 2; Prior code § 5-5.643)

# 10.08.440 - Enforcement—Criminal penalties.

As provided in <u>Chapter 1.20</u> of this code, violations of the provisions of this chapter shall be subject to criminal penalties. The following designated employee positions may enforce the provisions of this chapter by the issuance of citations: Persons employed in such positions are authorized to exercise the authority provided in Penal Code Section 836.5 and are authorized to issue citations for violations of this chapter. The designated employee positions are: peace officers; community service officers; chief building official; director of public works; assistant engineer; industrial waste inspector; industrial waste investigator; manager of environmental control programs; supervisor of industrial waste; and manager of environmental compliance division.

(Prior code § 5-5.645)

# 10.08.450 - Enforcement—Judicial civil penalties.

Any person who intentionally or negligently violates any provision of this chapter or any provision of any permit issued pursuant to this chapter shall be civilly liable to the city in a sum of not to exceed twenty-five thousand dollars (\$25,000.00) per day for each day in which such violation occurs. The city may petition the Superior Court pursuant to Government Code Section 54740 to impose, assess, and recover such sums. The remedy provided in this section is cumulative and not exclusive, and shall be in addition to the penalty provisions of <u>Section 10.08.460</u> of this chapter and all other remedies available to the city under state and federal law.

(Prior code § 5-5.646)

# 10.08.460 - Enforcement—Administrative civil penalties.

- A. Complaint. The superintendent may cause to be served an administrative complaint on any person who has violated any provision of this chapter. The complaint shall state:
  - 1. The act or failure that constitutes the violation;
  - 2. The provisions of law authorizing the civil liability to be imposed; and
  - 3. The proposed civil penalty.

The complaint shall be served by personal delivery or certified mail on the person subject to requirements that the superintendent alleges were violated, and shall inform the person served that a hearing on the complaint shall be conducted within sixty (60) days after service, unless the person charged with the violation waives his or her right to a hearing.

B. Hearing. Unless the person charged with the violation(s) waives his or her right to a hearing, the city manager or designee of the city manager shall conduct a hearing within sixty (60) days. If the Hearing

officer finds that the person has caused a violation, he or she may assess administrative penalties against the person. In determining the amount of the civil penalty, the hearing officer may take into consideration all relevant circumstances, including, but not limited to, the extent of harm caused by the violation, the economic benefit derived through any noncompliance, the nature and persistence of the violation, the length of time over which the violation occurs and corrective action, if any, attempted or taken by the discharger. Civil penalties that may be imposed are as follows:

- 1. An amount not to exceed two thousand dollars (\$2,000.00) per day for failing or refusing to furnish technical or monitoring reports;
- 2. An amount not to exceed three thousand dollars (\$3,000.00) per day for failing or refusing to comply in a timely fashion with any compliance schedule established by the city;
- 3. An amount not to exceed five thousand dollars (\$5,000.00) per day of violation for discharges in violation of any waste discharge limitation, permit condition or retirement issued by the city; and
- 4. An amount not to exceed ten dollars (\$10.00) per gallon for discharges in violation of any suspension, cease and desist order or other orders, or prohibition issued, reissued or adopted by the city.

The decision of the hearing officer shall be final.

C. Lien. The amount of any civil penalties imposed under this section which have remained delinquent for a period of sixty (60) days shall constitute a lien against the real property of the discharger from which the violation occurred resulting in imposition of the penalty. The superintendent shall cause the amount of uncollected penalty to be recorded with the county recorder, in accordance with Section 54740.5 of the California Government Code, as the same from time to time may be amended.

(Prior code § 5-5.647)

## 10.08.470 - Enforcement—Notice of noncompliance.

- A. Unless the superintendent finds that the severity of the violation warrants immediate action under this chapter, or permit revocation or suspension, he or she shall issue a notice of noncompliance which:
  - 1. Enumerates the violations found; and
  - 2. Orders compliance by a date certain.
- B. If the violations are not abated in the time period identified further action may be taken by the Superintendent including, but not limited to, suspension, revocation or modification of the discharger's permit.

(Prior code § 5-5.648)

# 10.08.480 - Public notification of violations.

At least annually, notice shall be provided in the largest local daily newspaper listing those industrial users that were found to have significantly violated the provisions of this code during the previous twelve (12) months. For the purpose of this provision, a significant violation is as defined by the EPA in 40 CFR part 403.8, or a violation meeting criteria established by the superintendent.

(Prior code § 5-5.649)

#### 10.08.490 - Alternate materials and methods.

- A. Practical difficulties. The Superintendent is authorized to modify any of the provisions of this chapter upon application in writing by the owner, a lessee or a duly authorized representative where there are practical difficulties in the way of carrying out the provisions of this chapter; provided that the purpose of this chapter, as set forth in <u>Section 10.08.010</u> shall be complied with, and substantial justice done. The particulars of such modification and the decision of the superintendent shall be entered upon the records of the plant and a signed copy shall be furnished to the applicant.
- B. Alternate materials. The Superintendent, upon application in writing by the owner, a lessee or a duly authorized representative, and on notice to the chief building official, is authorized to approve alternate materials or methods; provided, that the Superintendent finds that the proposed design, use or operation satisfactorily complies with the intent of this chapter and that the material, method of work performed or operation is, for the purpose intended, at least equivalent to that prescribed in this chapter in quality and effectiveness in meeting the purposes of this chapter. Approvals under the authority herein contained shall be subject to the approval of the Chief building official whenever the alternate material or method involves matters regulated by any code administered by the Chief building official. The particulars of any approval made by the Superintendent under this subsection shall be entered upon the records of the city and a signed copy shall be furnished to the applicant.

(Prior code § 5-5.650)

#### **Chapter 10.12 - SEWER SYSTEM FEES AND CHARGES**

Sections:

Article 1. - General

# 10.12.010 - Permit required.

No sewer connection of any kind may be made to any municipal sewer system without first making application for a permit to the city and paying the required fees in accordance with the schedules provided for in this article.

(Prior code § 5-6.101)

#### 10.12.020 - Fee schedule—Inspections.

Fees for inspection of any sewer connection to the sewer system in the city shall be required as follows:

- A. In the event a lateral sewer pipe exists commencing at the property line and connecting to the main sewer system, a fee of one hundred twenty-five dollars (\$125.00) shall be paid for each such connection to reimburse the city for the inspection of same;
- B. In the event the connection is required to be made to any collector pipe requiring trenching in the public way, an inspection fee of two hundred fifty dollars (\$250.00) shall be paid for each such connection to reimburse the city for the inspection of said connection and proper trenching, fill, and repaving as required.

The collection of fees scheduled in this section shall not be deemed to be mutually exclusive.

(Ord. 04-263 § 1 (part): prior code § 5-6.102)

## 10.12.030 - Connection charges.

- A. Los Altos Sewer System.
  - 1. Connection charges to connect to the Los Altos sewer system for property located in the city limits shall be ninety-five dollars (\$95.00) per connection unit.
  - 2. Connection charges to connect to the Los Altos sewer system for property located outside the city limits shall be one hundred ninety dollars (\$190.00) per connection unit unless another rate is specifically agreed upon prior to connection by resolution of the council.
- B. Capacity rights. No charge shall be made by the city for connections to the sanitary sewer system where the property has been assessed for, and has paid, or a lien has been established for capacity rights in the system in connection with assessment proceedings conducted by the city. Such charge for capacity rights shall be at least equal to the amount which would otherwise be charged pursuant to this section for each connection unit. Any connections over and above the number charged for the parcel in the assessment proceedings shall be paid, prior to issuance of a permit, in accordance with the then established connection charge.
- C. Determination of connection units. Connection units shall be determined in accordance with the following schedule:

Type of Connection	Number of
	Connection Units
Residential	1 per residence, residential unit, or apartment
All other	1 plus 1 additional unit for each 10 plumbing
	fixtures or fraction thereof over 10 ("plumbing
	fixtures" shall be as defined in the Uniform
	Plumbing Code)

- D. St. Joseph Sewer System. Connection charges for connections to the St. Joseph sewer system and tributary sewers covered by reimbursing contracts, including, but not limited to, the Vista Los Altos sewer system, shall be as follows:
  - 1. For each single-family residence connection, ninety-five dollars (\$95.00);
  - 2. For other than residence connections, two hundred fifty dollars (\$250.00) per acre, or fraction thereof;
  - 3. In the event such system is used as a collector by the individual connecting, an additional connection charge of two dollars (\$2.00) per lineal foot of frontage shall be made for each connection from property directly fronting on such sewer line extension; provided, however, the minimum charge for each connection with any such property having a frontage of eighty (80) feet or less shall be one hundred sixty dollars (\$160.00); the maximum charge for each connection with any such property having a frontage greater than eighty (80) feet but less than two hundred (200) feet shall be four hundred dollars (\$400.00); and the charge for each connection with any such property having a frontage of more than two hundred (200) feet shall be fixed by negotiation at the time of connection. In the event any system or tributary is used as a trunk rather than as a collector, the only charge shall be ninety-five dollars (\$95.00) for each single-family residence connection or for all others two hundred fifty dollars (\$250.00) per acre, or fraction thereof.

(Prior code § 5-6.103)

#### 10.12.040 - Violation.

Any person found to be violating any provision of this article shall be served by the city with written notice stating the nature of the violation and providing a reasonable time limit of at least fifteen (15) days for the satisfactory correction thereof. The offender shall permanently cease all violations within the period of time stated in such notice. Any person who shall continue any violation beyond the time limit provided for in such written notice shall be guilty of a misdemeanor.

(Prior code § 5-6.104)

Article 2. - Method of Computing and Collecting Special Sewer Connection Charges for Connection to Sewer Mains and Facilities Constructed Pursuant to Special Assessment Proceedings

#### 10.12.050 - Purpose of article.

It is hereby found and determined that it is necessary to establish conditions of equality as to properties not assessed in the special assessment proceedings conducted by the city for the purpose of constructing sewer mains and facilities to serve properties within the assessment district created therefor when such no assessed properties are permitted to connect to such sewer mains and facilities.

(Prior code § 5-6.201)

# 10.12.060 - Special connection charge.

No permit shall be issued allowing any person to connect, or cause to be connected, any property to any sewer main or facilities constructed pursuant to a special assessment proceeding created for the purpose of financing the cost of such main and facility until a special connection charge in an amount computed in the manner provided in this article has been paid to the city for the privilege of so connecting.

(Prior code § 5-6.202)

# 10.12.070 - Computation of special connection charge.

The connection charge provided for by this article shall be computed by the city engineer based upon what the share of the cost of said sewer main and facilities of the connecting property would have been had it been assessed in said proceeding, using the same formula used in the assessment district for determining the assessments.

(Prior code § 5-6.203)

#### 10.12.080 - Effect of article.

This article shall in no way affect any obligation which may now or hereafter exist pursuant to any law or ordinance of the city making connection to the sewer system of the city mandatory or fixing a connection charge of general application.

(Prior code § 5-6.204)

#### **Article 3. - Sewer Service Charges**

FOOTNOTE(S):

--- (1) ---

**Editor's note—**Ord. No. 2013-394, § 3, adopted July 9, 2013, amended Art. 3 in its entirety, in effect repealing and reenacting said article to read as set out herein. The former Art. 3, §§ 10.12.090—10.12.230, pertained to similar subject matter and derived from Ord. No. 08-324, § 4 (part).

## 10.12.090 - Short title.

This article may be cited as the "City of Los Altos Sewer Service Charge Ordinance."

(Ord. No. 2013-394, § 3, 7-9-2013)

# 10.12.100 - Authority.

This article is adopted pursuant to Article 4 of Chapter 6 of Part 3 of Division 5 of the California Health & Safety Code (Section 5470 et seq.) and Section 7 of Article XI of the California Constitution.

(Ord. No. 2013-394, § 3, 7-9-2013)

#### 10.12.110 - Definitions.

Unless the context otherwise indicates, the terms used in this article shall have the following meanings:

- A. "Actual water consumption," with respect to a parcel, shall mean the water consumption indicated for that parcel on the records of the California Water Service Company (or its successor) or such other water utility as serves the parcel.
- B. "Appeals administrator" shall mean the city manager or his or her designee.
- C. "City" shall mean the City of Los Altos.
- D. "County" shall mean the County of Santa Clara.
- E. "Parcel that is connected to the sewer system" shall mean a parcel that is either (i) located in the city and connected to the city's sewer system, (ii) located in the city and connected to the City of Mountain View's sewer system by arrangement between the city and the City of Mountain View, or (iii) located in an unincorporated area of the county (or a portion of the county that was unincorporated as of July 1, 2013) and connected to the city's sewer system.
- F. "Sewer service charge" shall mean the charge imposed pursuant to <u>Section 10.12.120</u> of this article.
- G. "Wet season months" shall mean, with respect to a specific calendar year, the three (3) monthly billing periods for which the records of the California Water Service Company (or its successor) indicate the lowest total water consumption during that fiscal year by parcels connected to the city's sewer system that are served by the California Water Service Company (or its successor).

(Ord. No. 2013-394, § 3, 7-9-2013)

#### 10.12.120 - Sewer service charge imposed.

There is imposed upon each parcel connected to the sewer system an annual sewer service charge.

(Ord. No. 2013-394, § 3, 7-9-2013)

#### 10.12.130 - Rate.

The rate of the sewer service charge shall be stated as a rate per equivalent dwelling unit, plus a rate per unit of estimated sewer use, and shall be established by ordinance adopted by the city council pursuant

to Section 5471(a) of the California Health & Safety Code.

(Ord. No. 2013-394, § 3, 7-9-2013)

# 10.12.135 - Assignment of equivalent dwelling units.

Each parcel shall be assigned one (1) equivalent dwelling unit for each dwelling unit on the parcel.

Parcels with non-residential structures or improvements shall also be assigned one (1) equivalent dwelling unit for the first one hundred ten (110) units (or fraction thereof) of estimated sewer use for non-residential improvements on the parcel plus a number of additional equivalent dwelling units (or fractions thereof) equal to the remaining estimated sewer use for non-residential improvements on the parcel divided by one hundred ten (110).

Where multiple non-residential parcels share a common water meter, the equivalent dwelling units calculated based on water use measured by that meter shall be divided equally amongst the parcels sharing the meter.

(Ord. No. 2013-394, § 3, 7-9-2013)

#### 10.12.140 - Estimation of sewer use.

The sewer use of a parcel upon which the sewer service charge for that parcel shall be calculated for a fiscal year shall be estimated by multiplying by twelve (12), the average actual monthly water consumption for each water account (excluding water accounts used solely for irrigation) on that parcel during the three (3) wet season months for the prior calendar year. One (1) unit of sewer use shall be assigned for each one hundred (100) cubic feet of water use.

Where actual monthly water consumption data is not available for a water account on a parcel (as when a structure(s) on the parcel is recently connected to a water system), sewer use shall be estimated as the average estimated sewer use for the prior fiscal year of all parcels in the same land use. For purposes of this section, land use classes shall be:

Single-family home.

Condominium unit.

Multifamily residence (two (2) dwelling units).

Multifamily residence (three (3) to four (4) dwelling units).

Multifamily residence (five (5) or more dwelling units).

Church.

Commercial/industrial.

Institutional.

Park.

School.

#### Government.

(Ord. No. 2013-394, § 3, 7-9-2013)

#### 10.12.150 - Election to collect on tax roll.

The city continues its election to have the sewer charges for each forthcoming fiscal year collected on the Santa Clara County tax roll in the same manner as, by the same persons as, and at the same time as, together with and not separately from, the city's general tax.

(Ord. No. 2013-394, § 3, 7-9-2013)

# 10.12.160 - Preparation of report.

The public works director shall annually cause to be prepared and filed with the city clerk the report described in Section 5473 of the California Health and Safety Code.

(Ord. No. 2013-394, § 3, 7-9-2013)

# 10.12.170 - Consideration of report and approval of charges.

The city council shall consider said report at a public hearing noticed and conducted pursuant to Sections 5473.1 through 5473.2 of the California Health and Safety Code, following which hearing it may take action on the report, pursuant to Section 5473.3 of that Code and may direct that the city clerk file the report and the charges contained therein with the Santa Clara County Auditor pursuant to Section 5473.4 of that Code.

(Ord. No. 2013-394, § 3, 7-9-2013)

#### 10.12.180 - Effect of approval and filing of charges.

Upon the approval and filing of charges, such charges shall be subject to the provisions of Section 5473.5 through 5473.9 of the California Health and Safety Code, and other applicable law.

(Ord. No. 2013-394, § 3, 7-9-2013)

#### 10.12.190 - Compensation of county.

The county shall be compensated for services rendered in connection with the levy, collection, and enforcement of sewer service charges for the city in accordance with the usual practices of the county or in accordance with an agreement between the city and the county for the collection of general taxes for the city.

(Ord. No. 2013-394, § 3, 7-9-2013)

#### 10.12.200 - Alternative collection method.

In the event the city cannot, or does not, complete action pursuant to Sections 10.12.160 through 10.12.170 of this code to collect the sewer service charge against a parcel for a fiscal year, the city may collect such sewer service charge for that year with respect to that parcel by mailing a bill to the owner of the parcel. Any charge billed in this manner shall be due and payable upon presentation, but no earlier than December 1 of the fiscal year for which the charge is imposed. If a charge billed in this manner is not paid within thirty (30) days of the due date, then on the first day of each calendar month thereafter a late fee of two (2) percent of the amount of the delinquent sewer service charge shall be added and become due. If any

such charge remains outstanding at the time the report is prepared for a subsequent fiscal year pursuant to <u>Section 10.12.160</u>, the delinquent charge (and accrued late fees) may be included on such report and collected on the tax roll along with the charges for that fiscal year.

(Ord. No. 2013-394, § 3, 7-9-2013)

# 10.12.210 - Appeal of sewer use estimation.

In the event the owner of a parcel subject to the sewer service charge believes that the estimation of sewer use calculated by the city pursuant to Section 10.12.140 for that parcel for a fiscal year does not accurately reflect the amount of effluent introduced into the sewer system via the parcel's connection to the sewer system, then the owner may file a written appeal of the determination (and the sewer service charge against the parcel) with the appeals administrator (or his or her designee). Such written appeal must be filed before December 31st of the fiscal year and must include evidence that (i) due to the unique or unusual nature of water use on the parcel, the estimation method substantially overestimates the sewer usage of the parcel relative to other parcels with similar actual sewer use, (ii) the owner could not have avoided the error in estimation by establishing a separately metered water account for any unusual and intentional nondomestic use, and (iii) use of the standard estimation method is manifestly unfair under the circumstances. If the appeals administrator determines that each of the previous-stated criteria is true, based on the written appeal and on other evidence available to the appeals administrator, then the appeals administrator will reduce the sewer service charge for that parcel for that fiscal year to the amount he or she determines to reflect an accurate estimate of sewer use and shall either transmit a correct charge to the county or issue a refund in the amount of the reduction. The appeals administrator's determination shall be final.

(Ord. No. 2013-394, § 3, 7-9-2013)

# 10.12.220 - Use of proceeds.

Sewer service charge proceeds shall be used only for the acquisition, construction or reconstruction, maintenance and operation of sanitation or sewerage facilities of the city and to repay principal and interest on bonds issued for the construction of such sanitary or sewerage facilities and to repay federal, state, county or other loans or advances made to the city for the construction or reconstruction of sanitary or sewerage facilities; provided, however, that such revenue shall not be used for the acquisition or construction of new local street sewers or laterals, as distinguished from main trunk, interceptor and outfall sewers.

(Ord. No. 2013-394, § 3, 7-9-2013)

10.12.230 - Reserved.

**Article 4. - Mandatory Sewer Service** 

## 10.12.240 - Connections mandatory.

The maintenance or use of cesspools or other local means of sewage disposal constitute a public nuisance. All buildings inhabited or used by human beings shall be connected with the sewerage system of the city within ninety (90) days from the time when such connection can be made, if the building to be served is within one hundred (100) feet of the system.

(Ord. 08-328 § 5 (part))

#### 10.12.250 - Disconnections.

Premises as to which charges have become delinquent shall be disconnected. The person in charge of the sewer system shall estimate the cost of disconnection of such premises from the enterprise and the cost of reconnecting it thereto, and such user shall deposit the cost as estimated of disconnection and reconnection before such premises are reconnected to the sewer system. The amount of the cost of disconnection and reconnection over the deposit shall constitute a charge and be collected as such. The amount of the deposit not used shall be repaid or applied as a deposit.

(Ord. 08-328 § 5 (part))

#### 10.12.260 - Abatement.

During the period of non-connection or disconnection, habitation of such premises by human beings shall constitute a public nuisance, whereupon the council shall cause proceedings to be brought for the abatement of the occupancy of said premises by the human beings. In such event, a reasonable attorney's fee shall become due as a penalty for nonpayment.

(Ord. 08-328 § 5 (part))

# **Chapter 10.16 - STORMWATER POLLUTION PREVENTION MEASURES**

Sections:

## 10.16.010 - Purposes and intent.

This chapter is necessary to protect the health and safety of the residents of the city of Los Altos and the surrounding region from water quality degradation caused by stormwater runoff. This chapter has been enacted and shall be implemented in a manner consistent with the requirements of the California Regional Water Quality Control Board applicable to the city of Los Altos. This chapter shall be supplemental to the requirements of <a href="Chapter 10.08">Chapter 10.08</a> (Sewer System Protection Regulations) with respect to stormwater.

(Ord. 03-254 § 2 (part))

## 10.16.020 - Definitions.

The following words and phrases, whenever used in this chapter, have the meanings as set forth below:

"Development project" means any private or public project under the planning and building authority of the city that creates ten thousand (10,000) square feet or more of impervious surface collectively over the entire project site, including but not limited to, roof area, parking lots, and other hardscape associated with commercial, industrial, residential subdivision, mixed-use and public land development projects. A "development project" shall include the issuance of a permit for building, construction, reconstruction, subdivisions, parcel maps or occupancy, but not a permit to operate. The following development shall not constitute a development project:

 An individual detached single-family home, which is not part of a larger common plan of development, that is designed with appropriate source control and site design measures.

"High impact project" means a project that falls into one of the categories listed below and that creates

and/or replaces five thousand (5,000) square feet or more of impervious surface collectively over the entire project site.

- 1. High Impact Categories. This category includes development projects of the following four types on public or private land that fall under the planning and building authority of the city:
  - a. Auto service facilities, described by the following Standard Industrial Classification (SIC) Codes: 5013, 5014, 5541, 7532—7534 and 7536—7539;
  - b. Retail gasoline outlets;
  - c. Restaurants (SIC Code 5812); or
  - d. Uncovered parking lots that are stand-alone or part of any other development project. This category includes the top uncovered portion of parking structures unless drainage from the uncovered portion is connected to the sanitary sewer along with the covered portions of the parking structure.
- 2. Exceptions. The following development types shall not constitute a high impact project:
  - a. Interior remodels;
  - b. Routine maintenance or repair, such as roof or exterior wall surface replacement and pavement resurfacing within the existing footprint.
- 3. Partial Development. High impact projects that result in an increase of, or replacement of, more than fifty (50) percent of the impervious surface of a previously existing development that was not subject to this chapter shall include permanent stormwater pollution prevention measures sufficient to reduce water quality impacts of stormwater runoff from the entire site for the life of the project.

High impact projects that result in an increase of, or replacement of, fifty (50) percent or less of the impervious surface of a previously existing development that was not subject to this chapter shall include permanent stormwater pollution prevention measures sufficient to reduce water quality impacts of stormwater runoff from the increased or replaced portion of the site for the life of the project.

High impact projects that result in an increase of, or replacement of, fifty (50) percent or less of the impervious surface of a previously existing development that was not subject to this chapter shall include permanent stormwater pollution prevention measures sufficient to reduce water quality impacts of stormwater runoff from the increased or replaced portion of the site for the life of the project.

"Hydromodification management measures" means an approved combination of on-site, off-site, and instream control measures incorporated into specified development projects and significant redevelopment projects in order to reduce stormwater runoff so as to not cause an increase in the erosion potential of the receiving stream over the pre-project condition, in accordance with and as required by Order No. R2-2009-0074 under NPDES Permit No. CAS612008 issued by the California Regional Water Quality Control Board, San Francisco Bay Region (the "water board"), as it may be amended from time to time.

"Impervious surface" means land that has been modified by the action of persons to reduce the land's natural ability to absorb and hold rainfall. This includes any hard surface area which either prevents or retards the entry of water into the soil mantle as it entered under natural conditions pre-existent to development, and/or a hard surface area which causes water to run off the surface in greater quantities or at an increased rate of flow from the flow present under natural conditions pre-existent to development.

Impervious surfaces include, but are not limited to, rooftops, pavement, sidewalks, walkways, patios, driveways and parking lots where such surfaces are not constructed with pervious materials and/or are not designed to have zero stormwater discharge.

"Infiltration device" means any structure that is deeper than wide and designed to infiltrate stormwater into the subsurface and, as designed, bypass the natural groundwater protection afforded by surface soil. Infiltration devices include dry wells, injection wells and infiltration trenches (includes trench drains).

"Low impact development (LID) measures" means an approved combination of source control measures, site design measures, and/or stormwater treatment measures that reduce runoff and mimic a site's predevelopment hydrology by minimizing disturbed areas and impervious cover and then infiltrating, storing, detaining, evapotranspiring, and/or biotreating stormwater runoff close to its source. LID measures embody principles such as preservation and recreation of natural landscape features and minimization of imperviousness to create functional and appealing site drainage that treats stormwater as a resource, rather than a waste product. LID measures include rain barrels and cisterns, green roofs, permeable pavement, preservation of undeveloped open space, and biotreatment through rain gardens, bioretention units, bioswales and planter/tree boxes. The design and implementation of the LID measures must be in accordance with the guidelines and technical specifications provided by the city or other city-approved authority and the requirements of Order No. R2-2009-0074 and any subsequent orders.

"Permanent stormwater pollution prevention measures" or "PSPPM" means an approved combination of source control measures, site design measures, and/or stormwater treatment measures that reduce stormwater pollution to the maximum extent practicable as required by Order No. R2-2009-0074 under NPDES Permit No. CAS612008 issued by the water board, as it may be amended from time to time. The design and implementation of the PSPPM must be in accordance with the guidelines and technical specifications provided by the city or other city-approved authority and the requirements of Order No. R2-2009-0074 and any subsequent orders.

"Road project" means a project to construct new streets or roads, including sidewalks and bicycle lanes built as part of the new streets or roads, that creates ten thousand (10,000) square feet or more of newly constructed contiguous impervious surface and that falls under the building and planning authority of the city.

The following projects are not considered road projects for the purposes of this chapter:

1. Sidewalks built as part of new streets or roads and built to direct stormwater runoff to adjacent vegetated areas.

"Significant redevelopment project" means any private or public project under the planning and building authority of the city that creates ten thousand (10,000) square feet or more of additional or replacement impervious surface collectively over the entire project site, including roof area, parking lots and other hardscape associated with commercial, industrial, residential subdivision, mixed-use and public land development projects. Redevelopment is any land-disturbing activity that results in the creation, addition or replacement of exterior impervious surface area on a site on which some past development has occurred.

1. Exceptions. The following redevelopment shall not constitute a significant redevelopment project:

Interior remodels;

- b. Routine maintenance or repair including, but not limited to, roof or exterior surface replacement, or pavement resurfacing within the existing pavement footprint; or
- c. An individual detached single-family home, which is not part of a larger common plan of redevelopment, that is designed with appropriate source control and site design measures.
- 2. Partial Redevelopment. Significant redevelopment projects that result in an increase of, or replacement of, more than fifty (50) percent of the impervious surface of a previously existing development that was not subject to this chapter shall include permanent stormwater pollution prevention measures sufficient to reduce water quality impacts of stormwater runoff from the entire site for the life of the project.

Significant redevelopment projects that result in an increase of, or replacement of, fifty (50) percent or less of the impervious surface of a previously existing development that was not subject to this chapter shall include permanent stormwater pollution prevention measures sufficient to reduce water quality impacts of stormwater runoff from the increased or replaced portion of the site for the life of the project.

"Site design measures" means any project design features that reduce stormwater pollution by decreasing or slowing stormwater runoff or intercepting the flow of runoff across a series of contiguous impervious surfaces.

"Source control measures" means any project design features that aim to prevent stormwater pollution by eliminating or reducing the potential for contamination at the source of pollution.

"Stormwater treatment measures" means any engineered system designed to remove pollutants from stormwater by simple gravity settling of particulate pollutants, filtration, biological uptake, media adsorption or any other physical, biological or chemical process.

"Street widening" means widening of existing streets or roads with additional traffic lanes.

- 1. Where the addition of traffic lanes results in an alteration of more than fifty (50) percent of the impervious surface of an existing street or road that was not subject to this chapter, the entire project, consisting of all existing, new, and/or replaced impervious surfaces, must be included in the treatment system design.
- 2. Where the addition of traffic lanes results in an alteration of less than fifty (50) percent of the impervious surface of an existing street or road that was not subject to this chapter, only the new and/or replaced impervious surface of the project must be included in the treatment system design. However, if the stormwater runoff from the existing traffic lanes and the added traffic lanes cannot be separated, any onsite treatment system must be designed and sized to treat stormwater runoff from the entire street or road.

"Trail project" means a project to construct new impervious trails greater than ten (10) feet wide or creekside trails (within fifty (50) feet of the top of bank) that creates ten thousand (10,000) square feet or more of newly constructed contiguous impervious surface and that falls under the building and planning authority of the city.

The following projects are not considered trail projects for the purposes of this chapter:

- Impervious trails built to direct stormwater runoff to adjacent vegetated areas, or other non-erodible permeable areas, preferably away from creeks or towards the outboard side of levees.
- 2. Sidewalks, bicycle lanes or trails constructed with permeable surfaces (includes pervious concrete, porous asphalt, unit pavers and granular materials).

(Ord. 06-293 § 2: Ord. 05-284 § 2: Ord. 05-283 § 2: Ord. 03-254 § 2 (part))

(Ord. No. 2011-367, § 1, 5-24-2011)

## 10.16.030 - Permanent stormwater pollution prevention measures required.

- A. Permanent stormwater pollution prevention measures shall be incorporated into the following projects (collectively referred to sometimes in this chapter as "regulated projects"):
  - 1. All development projects;
  - 2. All significant redevelopment projects;
  - 3. All road projects;
  - 4. Effective December 1, 2011, all high impact projects;
  - 5. Effective December 1, 2011, all trail projects; and
  - 6. Effective December 1, 2011, all street widening projects.
- B. Any permanent stormwater pollution prevention measure required by this section must be in effect during the entire life of the project.
- C. Effective December 1, 2011, unless the project is exempt as a special project pursuant to administrative guidelines adopted by the city engineer and approved by the water board, all permanent stormwater pollution prevention measures shall include the following low impact development (LID) measures or other alternative measures to be approved by the city engineer:
  - 1. Source Control Requirements.
    - a. Minimization of stormwater pollutants of concern in urban runoff through measures that may include plumbing of the following discharges to the sanitary sewer, subject to the city's authority and standards as contained in <u>Chapter 10.08</u>
      - i. Discharges from indoor floor mat/equipment/hood filter wash racks or covered outdoor wash racks for restaurants;
      - ii. Dumpster drips from covered trash, food waste and compactor enclosures;
      - iii. Discharges from covered outdoor wash areas for vehicles, equipment and accessories;
      - iv. Swimming pool water, if discharge to onsite vegetated areas is not a feasible option; and
      - Fire sprinkler test water, if discharge to onsite vegetated areas is not a feasible option;
    - b. Properly designed covers, drains and storage precautions for outdoor material storage areas, loading docks, repair/maintenance bays and fueling areas;
    - Properly designed trash storage areas;
    - d. Landscaping that minimizes irrigation and runoff, promotes surface infiltration, minimizes the use of pesticides and fertilizers, and incorporates other appropriate sustainable landscaping practices and programs such as bay-friendly landscaping;
    - e. Efficient irrigation systems; and
    - f. Storm drain system stenciling or signage.

- 2. Site Design and Stormwater Treatment Requirements.
  - Minimization of disturbances of natural water bodies and drainage systems; minimization of compaction of highly permeable soils; protection of slopes and channels; and minimization of impacts from stormwater and urban runoff on the biological integrity of natural drainage systems and water bodies;
  - b. Conservation of natural areas, including existing trees, other vegetation and soils;
  - c. Minimization of impervious surfaces;
  - d. Minimization of disturbances to natural drainages;
  - e. Minimization of stormwater runoff by implementation of one or more of the following site design measures:
    - i. Direct roof runoff into cisterns or rain barrels for reuse.
    - ii. Direct roof runoff onto vegetated areas.
    - iii. Direct runoff from sidewalks, walkways and/or patios onto vegetated areas.
    - iv. Direct runoff from driveways and/or uncovered parking lots onto vegetated areas.
    - v. Construct sidewalks, walkways and/ or patios with permeable surfaces.
    - vi. Construct driveways, bike lanes and/or uncovered parking lots with permeable surfaces.
  - f. Treatment of one hundred (100) percent of the amount of runoff identified in subsection d. below for the regulated project's drainage area with LID treatment measures onsite or with LID treatment measures at a joint stormwater treatment facility.
    - i. LID treatment measures are harvesting and re-use, infiltration, evapotranspiration, or biotreatment.
    - ii. A properly engineered and maintained biotreatment system may be considered only if it is infeasible to implement harvesting and re-use, infiltration, or evapotranspiration at a project site.
    - iii. Infeasibility to implement harvesting and re-use, infiltration, or evapotranspiration at a project site shall be determined in accordance with criteria approved by the water board and the city engineer.
    - iv. Biotreatment systems shall be designed to have a surface area no smaller than what is required to accommodate a five (5) inches/hour stormwater runoff surface loading rate. The planting and soil media for biotreatment systems shall be designed to sustain plant growth and maximize stormwater runoff retention and pollutant removal, and shall conform to material specifications approved by the water board and the city engineer.
    - v. Green roofs may be considered biotreatment systems for treatment of roof runoff only if they conform to specifications approved by the water board and the city engineer.
- D. Stormwater treatment measures proposed as part of a project's permanent stormwater pollution prevention measures shall be designed in accordance with the following hydraulic sizing criteria to treat stormwater runoff.
  - 1. Volume Hydraulic Design Basis. Stormwater treatment measures whose primary mode of action depends on volume capacity, such as detention/retention units or infiltration structures, shall be designed to treat stormwater runoff equal to:

- a. The maximized stormwater quality capture volume for the area, based on historical rainfall records, determined using the formula and volume capture coefficients set forth in Urban Runoff Quality Management, WEF Manual of Practice No. 23/ASCE Manual of Practice No. 87 (1998), pages 175—178 (e.g., approximately the eighty-fifth (85th) percentile twenty-four-hour storm runoff event); or
- The volume of annual runoff required to achieve eighty (80) percent or more capture, determined in accordance with the methodology set forth in the California Stormwater Best Management Practices Handbook for New Development and Redevelopment (2003), using local rainfall data.
- 2. Flow Hydraulic Design Basis. Stormwater treatment measures whose primary mode of action depends on flow capacity, such as swales, sand filters, or wetlands, shall be sized to treat:
  - a. Ten (10) percent of the fifty-year peak flow rate; or
  - b. The flow of runoff produced by a rain event equal to at least two times the eighty-fifth (85th) percentile hourly rainfall intensity for the applicable area, based on historical records of hourly rainfall depths; or
  - c. The flow of runoff resulting from a rain event equal to at least 0.2 inches per hour intensity.
- 3. Combination Flow and Volume Design Basis. Treatment systems that use a combination of flow and volume capacity shall be sized to treat at least eighty (80) percent of the total runoff over the life of the project, using local rainfall data.
- E. All plans and construction are subject to inspection and approval by the city engineer.
- F. Prior to the issuance of a building permit or other discretionary permit for a regulated project, the project applicant shall submit a certification by a qualified third party reviewer acceptable to the city that the design of the project complies with the requirements of this chapter. In addition, no final occupancy permit shall be issued without the written certification by a qualified third party reviewer acceptable to the city that a regulated project was constructed or installed in accordance with the approved plans. The third party reviewer must be a civil engineer, licensed architect or landscape architect registered in the State of California, or staff of another permittee subject to the requirements of the current NPDES permit issued to the city and must have current training on stormwater treatment system design for water quality. Any consultant or contractor hired to design and/or construct a stormwater treatment system for a regulated project shall not perform the third party review for said project. Such certifications shall be in the form prescribed by the city engineer and shall not be issued without payment of all applicable fees which may be imposed for administration of this chapter. At the city's sole election, the city engineer may provide any of the certifications required by this section.

(Ord. 06-293 § 3; Ord. 03-254 § 2 (part))

(Ord. No. 2011-367, § 2, 5-24-2011)

## 10.16.031 - Hydromodification management measures required.

A. All development projects that result in the creation of one acre (forty-three thousand five hundred sixty (43,560) square feet) or more of impervious surface and all significant redevelopment projects that result in the addition or replacement of one acre (forty-three thousand five hundred sixty (43,560) square feet) or more of impervious surface shall implement hydromodification management measures,

except for the following projects:

- Projects that do not create an increase in impervious surface over pre-project conditions.
- Projects located in areas designated as exempt from hydromodification management requirements on the hydromodification management plan applicability map contained in Attachment F of Order No. R2-2009-0074 under NPDES Permit No. CAS612008 issued by the water board, as it may be amended from time to time.
- B. Hydromodification management measures shall be designed and implemented in accordance with guidelines and technical specifications provided by the city or other city-approved authority, the requirements of Order No. R2-2009-0074 under NPDES Permit No. CAS612008 issued by the Water Board, as it may be amended from time to time, and the provisions of the hydromodification management plan for the Santa Clara Valley Urban Runoff Pollution Prevention Program as approved by the water board.
- C. All hydromodification management measures are subject to inspection and approval by the city engineer.

(Ord. 06-293 § 4; Ord. 05-284 § 3: Ord. 05-283 § 3)

(Ord. No. 2011-367, § 3, 5-24-2011)

#### 10.16.034 - Limitations on use of infiltration devices.

Any permanent stormwater pollution prevention measure (PSPPM) which functions primarily as an infiltration device shall be designed such that:

- A. Appropriate pollution prevention and source control measures are implemented to protect groundwater at the project site, including the inclusion of a minimum of two feet of suitable biotreatment media soil to achieve a maximum five inches/hour infiltration rate for the infiltration system;
- B. Adequate maintenance is provided to maximize pollutant removal capabilities;
- C. The vertical distance from the base of any infiltration device to the seasonal high groundwater mark is at least ten feet (or an alternative larger distance if the site is determined by the city engineer to be a high-risk site);
- D. Unless stormwater is first treated by a method other than infiltration, infiltration devices are not approved as treatment measures for runoff from areas of industrial or light industrial activity, areas subject to high vehicular traffic (i.e., twenty-five thousand (25,000) or greater average daily traffic on a main roadway or fifteen thousand (15,000) or more average daily traffic on any intersecting roadway), automotive repair shops, commercial car washes, fleet storage areas, nurseries, and other land uses that pose a high threat to water quality;
- E. Infiltration devices are not placed in the vicinity of known soil or groundwater contamination sites unless it has been demonstrated that increased infiltration will not increase leaching of contaminants from soil, alter groundwater flow conditions affecting contaminant migration in groundwater, or adversely affect remedial activities; and
- F. Infiltration devices are located a minimum of one hundred (100) feet (or an alternative larger distance if the site is determined by the city engineer to be a high-risk site) horizontally away from any known water supply wells, septic systems, and underground storage tanks with hazardous

materials.

(Ord. No. 2011-367, § 4, 5-24-2011)

# 10.16.036 - Required site design measures for small projects and detached single-family home projects.

- A. Effective December 1, 2012, any private or public project under the planning and building authority of the city which creates and/or replaces between two thousand five hundred (2,500) square feet and ten thousand (10,000) square feet of impervious surface, and detached single-family home projects which are not part of a larger plan of development which create and/or replace two thousand five hundred (2,500) square feet or more of impervious surface, shall install one or more of the following site design measures:
  - 1. Direct roof runoff into cisterns or rain barrels for reuse.
  - 2. Direct roof runoff onto vegetated areas.
  - 3. Direct runoff from sidewalks, walkways and/or patios onto vegetated areas.
  - 4. Direct runoff from driveways and/or uncovered parking lots onto vegetated areas.
  - Construct sidewalks, walkways, patios, driveways, bike lanes, and/or uncovered parking lots with permeable surfaces (includes pervious concrete, porous asphalt, permeable concrete unit pavers and granular materials).

(Ord. No. 2011-367, § 5, 5-24-2011)

## 10.16.038 - Administrative guidelines.

The city engineer shall have authority to promulgate administrative guidelines to assist in the implementation of this chapter.

(Ord. No. 2011-367, § 6, 5-24-2011)

## 10.16.040 - Inspection and maintenance.

- A. The property owner(s), its administrators, successors, or any other persons, including any homeowners' association, shall take all necessary actions to ensure that the permanent stormwater pollution prevention measures and hydromodification management measures are properly maintained so that they continue to operate as originally designed and approved. The maintenance of the control measures shall be in accordance with the terms and conditions of a maintenance agreement and shall be in the form of a covenant running with the land, environmental mitigation measures, a use permit, enforceable conditions of approval, or other legal agreement. The agreement shall provide access to the extent allowable by law for representatives or agents of city for the purposes of verification of the proper operation and maintenance of the specific PSPPM and hydromodification management measures. The agreement shall be recorded in the office of the county recorder, shall remain in force until ownership of the developed property has been transferred, and, upon transfer, shall be binding on the new owner(s).
- B. Any property owner who has been required by this chapter to construct or install and maintain permanent stormwater pollution prevention measures and hydromodification management measures shall, upon transferring ownership of such property, provide the new owners with a current copy of this chapter, and shall inform the new owners in writing of their obligation to properly operate and maintain such PSPPM and hydromodification management measures.

C. It shall be unlawful to alter, modify, or change any components of the permanent stormwater pollution prevention measures or hydromodification management measures without first obtaining the written certification of the city engineer that the requirements of this chapter have been satisfied.

(Ord. 05-284 § 4: Ord. 05-283 § 4: Ord. 03-254 § 2 (part))

## 10.16.050 - Monitoring and reporting.

- A. As a condition of approval, the city engineer may require the owner of a development project or significant redevelopment project to establish a self-monitoring and reporting program to ensure all PSPPM and hydromodification management measures are in compliance with the provisions of this chapter. The self-monitoring report must be in accordance with the guidelines approved by the city engineer.
- B. The city engineer, or his or her authorized representatives, may conduct all inspection, surveillance, and monitoring procedures necessary to assure compliance with applicable sections of this chapter or with state regulations.
- C. Representatives of the city engineer shall be authorized to enter, without unreasonable delay, any premises of any project subject to the requirements of this chapter to carry out inspections and monitoring to assure compliance with this chapter and applicable state of California regulations. Records shall be available to city personnel for inspection and copying.
- D. In addition to any other remedy available to the city, city inspectors may issue compliance directives at the time of the inspection to require the owner to implement actions that will correct violations of this chapter.

(Ord. 05-284 § 5: Ord. 05-283 § 5: Ord. 03-254 § 2 (part))

#### 10.16.060 - Enforcement and penalties.

- A. As provided in <u>Chapter 1.20</u> of this code, violations of the provisions of this title shall be subject to criminal penalties. The following designated employee positions may enforce the provisions of this chapter by the issuance of citations. Persons employed in such positions are authorized to exercise the authority provided in Penal Code Section 836.5 and are authorized to issue citations for violations of this chapter. The designated employee positions are: Engineering services manager, senior engineer/city engineer, construction inspector, code enforcement officer, chief building official and building inspector.
- B. Enforcement—Judicial civil penalties. Any person who violates any provision of this chapter or any provision of any certificate issued pursuant to this chapter shall be civilly liable to the city in a sum not to exceed twenty-five thousand dollars (\$25,000.00) per day for each day in which such violation occurs. The city may petition the superior court pursuant to Government Code Section 54740 to impose, assess, and recover such sums. The remedy provided in this section is cumulative and not exclusive, and shall be in addition to the penalty provision of <a href="Chapter 1.20">Chapter 1.20</a> of this code and all other remedies available to the city under state and federal law.
- C. Enforcement—Administrative civil penalties.
  - 1. Complaint. The city engineer may serve an administration complaint on any person who has violated any provision of this chapter. The complaint shall state:
    - a. The act or failure that constitutes the violation:

- b. The provisions of law authorizing the civil liability to be imposed; and
- c. The proposed civil penalty.

The complaint shall be served by personal delivery or certified mail on the person subject to the requirements that the city engineer alleges were violated, and shall inform the person served that a hearing on the complaint shall be conducted within sixty (60) days after service, unless the person charged with the violation waives his or her right to a hearing.

- 2. Hearing. Unless the person charged with the violation(s) waives his or her right to a hearing, the city manager or designee shall conduct a hearing within sixty (60) days. If the hearing officer finds that the person has caused a violation, he or she may assess administrative penalties against the person. In determining the amount of the civil penalty, the hearing officer may take into consideration all relevant circumstances including, but not limited to, the extent of the harm caused by the violation, the economic benefit derived through any noncompliance, the nature and persistence of the violation, the length of time over which the violation occurred, and corrective action, if any, attempted or taken by the discharger. Civil penalties that may be imposed are as follows:
  - a. An amount not to exceed two thousand dollars (\$2,000.00) per day for failing or refusing to furnish technical or monitoring reports;
  - b. An amount not to exceed three thousand dollars (\$3,000.00) per day for failing or refusing to comply in a timely fashion with any compliance schedule established by the city;
  - c. An amount not to exceed five thousand dollars (\$5,000.00) per day of violation for discharges in violation of any permanent stormwater pollution prevention measure certification, permit condition, or requirement issued by the city.
- 3. Appeal. Any person against whom the hearing officer assesses penalties may appeal the decision of the hearing officer within thirty (30) days of notice of the decision. The city council may hear the appeal or deny review of the case. If the city council decides to hear the appeal, it shall conduct the appeal in accordance with procedures established by the council. The decision of the city council shall be in writing and shall be final. All civil penalties imposed in accordance with this section shall be payable within thirty (30) days of the decision of the hearing officer provided, that if the decision is appealed, all penalties shall be payable within thirty (30) days after the city council's decision on the appeal.
- 4. Lien. The amount of any civil penalties imposed under this section, which have remained delinquent for a period of sixty (60) days, shall constitute a lien against the real property for the discharger from which the violation occurred resulting in imposition of the penalty. The city engineer shall cause the amount of uncollected penalty to be recorded with the county recorder, in accordance with Section 54740.5 of the California Government Code, as the same from time to time may be amended.
- D. Enforcement—Notice of noncompliance.
  - 1. Unless the city engineer finds that the severity of the violation warrants immediate action or certificate revocation or suspension, he or she shall issue a notice of noncompliance which:
    - a. Enumerates the violations found; and

- b. Orders compliance by a certain date.
- If the violations are not abated in the time period identified, further action may be taken by the city engineer, including, but not limited to suspension, revocation, or modification of the certificate.
- 2. Subject to the following limitations, and in addition to the provisions of subsection A, the city engineer may require a discharger that has violated any discharge limits contained in this chapter to install a temporary system for the capture, testing, and release of stormwater.

(Ord. 03-254 § 2 (part))

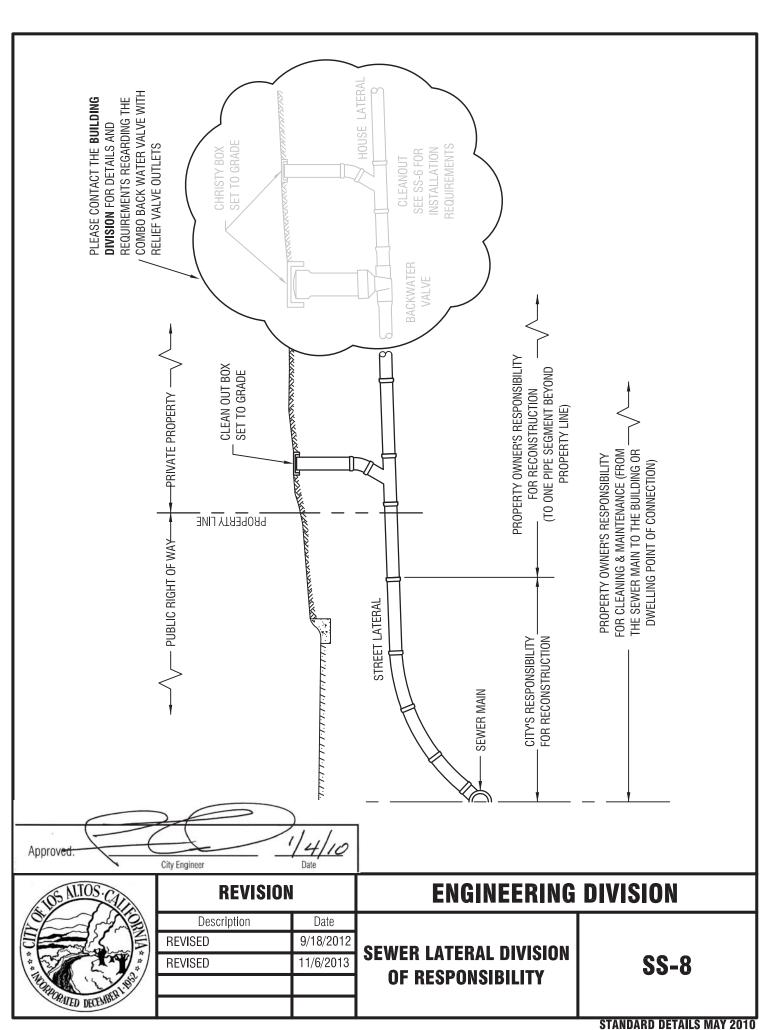
(Ord. No. 2011-367, § 7, 5-24-2011)



Ap	pendix	B: Led	al Authori	y Element Su	pporting	<b>Documents</b>
			,	.,	P P P	,

Appendix B – Document 2 Diagram illustrating lateral maintenance responsibilities







Appendix B – Document 3
Agreement between the City of Los Altos
and the City of Mountain View

LEGHORN TO JUNT METERIA : STATIC AT OLD STP SITE

# MT VIEW CAPACITY IN SAN ANTONIO TRUNK SEWER

AGREEMENT

22990-03/1

	THIS	AGREEMENT	, made and	entered	into th	nis	24th	d	lay of	=	
Ker	ch		, 19_70	, by and	d betwee	en the	CITY OF	LOS A	LTOS,	. а	
nunicip	al cor	poration,	hereinafte	r refer	red to a	s "Los	Altos,	" and	the C	YTI	0F
I ATRUCH	N VIEN	, a munic	ipal corpor	ation, 1	nereinaf	ter re	ferred	to as	<sup>11</sup> Moun	itain	
View.":											

#### WITNESSETH:

WHEREAS, Los Altos and Mountain View are committed to participation in a system of sewage disposal utilizing the enlarged facilities at the Palo Alto Sewage Treatment Plant in lieu of Los Altos and Mountain View Treatment Plants, hereinafter referred to as the "Joint System;" and

WHEREAS, the Agreement of December 28, 1961 between Los Altos and Mountain View whereby Mountain View acquired a two-million gallon per day capacity right in that portion of Los Altos San Antonio Interceptor Sewer, then and now existing in San Antonio Road and extending from Central Expressway (formerly Alma Street) to Leghorn Avenue was predicated upon Mountain View removing from the San Antonio Interceptor Sewer at Leghorn Avenue the same amount of sewage deposited in the interceptor sewer at Central Expressway (Alma Street) and

WHEREAS, upon completion and activation of the Joint System, Mountain View desires that the sewage deposited in the San Antonio interceptor sewer at Central Expressway be conveyed in said interceptor sewer to the Joint System metering station north of Bayshore Freeway and

WHEREAS, Los Altos has surplus capacity in the San Antonio interceptor \( \) sewer between Leghorn Avenue and the Joint System metering station and

WHEREAS, it is the intention of this Agreement to supplement, modify and supersede the provisions of the Agreement dated December 28, 1961 to provide a mutually satisfactory working arrangement whereby Mountain View may utilize a portion of Los Altos' San Antonio Interceptor Sewer between Central Expressway and the Joint System metering station by continuing use of the capacity rights in said interceptor sewer between Central Expressway

and Leghorn Avenue purchased by Mountain View under the Agreement of December 28, 1961 and by purchase of like capacity rights in said interceptor sewer from Leghorn Avenue to the Joint System metering station.

NOW, THEREFORE, IT IS MUTUALLY AGREED as follows:

- 1. That Los Altos does hereby reserve for Mountain View, and upon activation of the Joint System, does vest in Mountain View capacity rights in that portion of Los Altos' San Antonio Interceptor Sewer, existing in San Antonio Road and extending from Leghorn Avenue to the Los Altos meter in the Joint System metering station. Said capacity rights shall be for a maximum peak flow rate in said interceptor sewer of two million gallons per day, which said two million gallons per day represent ten percent (10%) of the total capacity of said San Antonio Interceptor Sewer.
- 2. Mountain View agrees to pay Los Altos, upon activation of the Joint System, the sum of Thirteen Thousand, Nine Hundred Sixty Dollars (\$13,960.00), which amount represents ten percent (10%) of the cost of the Los Altos San Antonio Interceptor Sewer in San Antonio Road from Leghorn Avenue to the Joint System metering station. The total cost of said interceptor sewer was One Hundred Thirty-nine Thousand, Six Hundred Dollars (\$139,600.00).
- 3. Los Altos agrees that the capacity rights in Los Altos San Antonio Interceptor Sewer between Central Expressway and Leghorn Avenue acquired by and vested in Mountain View by Agreement dated December 28, 1961 shall continue under the terms of this Agreement; and that Mountain View may continue to use the connection to said interceptor sewer at San Antonio Road and Central Expressway for the purpose of depositing sewage in said interceptor sewer. Upon activation of the Joint System, Los Altos agrees that Mountain View shall no longer remove from said interceptor sewer at Leghorn Avenue an amount of sewage equal to the amount of sewage deposited in said interceptor sewer at San Antonio Road and Central Expressway.
- 4. Mountain View agrees to design and construct and to pay any and all costs necessary for its alteration or removal of connections to said San Antonio Interceptor Sewer including any and all metering devices and appurtenances necessary to insure the provisions of this Agreement. Any and all engineering

plans for said alteration or removal of connections, metering devices and appurtenances shall be approved by the Los Altos City Engineer.

- Interceptor from Mountain View shall be continuously metered in order to provide a measure of the quantity of Mountain View sewage entering the joint system through the Los Altos meter at the Joint Metering Station. Said measured quantity of Mountain View sewage shall be subtracted from the total measured quantity of Los Altos sewage entering the joint system through the Los Altos meter and added to the total Mountain View metered sewage entering the joint system through the Mountain View meter in determining the Mountain View-Los Altos proportion of the total joint system, maintenance and operation expenses assessed to each City under the provisions of Section 14, paragraphs (b), (c) and (d) of the Joint System Basic Agreement dated October 10, 1968.
- 6. The carrying out of the provisions of this Agreement upon activation of the Joint System shall constitute the termination of the Agreement dated December 28, 1961 by and between Los Altos and Mountain View.
- 7. Mountain View agrees that it shall be responsible for ten percent (10%) of all maintenance, repair or replacement of the portion of said San Antonio Interceptor Sewer in which it has a vested interest. Except in cases of emergency, Mountain View shall have the right of prior approval of any and all maintenance and repair of said interceptor sewer. Billing for said maintenance and repair shall be by the City of Los Altos to Mountain View on an occurrence basis and shall be paid within thirty (30) days after presentation.
- 8. Mountain View agrees to diligently enforce its own ordinance regulating discharge into its sewer system, in order to insure that only sewage of a quality acceptable to the Joint System will be discharged into the Los Altos interceptor sewer. If non-conforming sewage is discharged by Mountain View into the Los Altos interceptor sewer under this Agreement, the Los Altos City Engineer shall give notice to the Mountain View City Engineer to correct the situation so as to discontinue discharge of non-conforming sewage within thirty (30) days of said notice. If not so corrected within sixty (60) days of the date of said notice, this agreement may be terminated, and receipt of all sewage flow ordered discontinued, by resolution of the City Council of Los

The determination of non-conformance of sewage being discharged into the os Altos interceptor shall be made by the Los Altos City Engineer, and said determination shall be final.

9. Unless terminated in accordance with Paragraph 8, this Agreement shall remain in full force and effect until modified, amended, or rescinded by mutual agreement, or terminated as hereinafter provided. Either party may terminate this Agreement by giving to the other a three (3) year notice of its intention to so terminate. Said Agreement shall be terminated at the expiration of said three (3) year period after notice of intention.

Paragraph 8, or Paragraph 9, all rights of Mountain View in said sewer system of Los Altos shall terminate, upon the repayment by Los Altos to Mountain View of the amount hereinafter provided. In the event of such termination, Los Altos shall repay to Mountain View that portion of the Twenty-two Thousand Nine Hundred Twenty-two Dollars (\$22,922.00) paid by Mountain View hereunder which represents the value of the remaining useful life of said San Antonio Interceptor Sewer remaining after such termination. For the purposes of this Agreement, and the calculation of any repayment to be made hereunder, it is mutually agreed that said San Antonio Interceptor Sewer has a useful life of twenty (20) years from the date hereof, and that it depreciates five percent (5%) per year on a straight-line basis. The amount to be so repaid to Mountain View in event of such termination shall be repaid thirty (30) days after such termination.

11. Mountain View shall have the further right to remove all equipment, metering devices, etc., installed by Mountain View at its own expense in furtherance of this Agreement, in the event of any such termination.

IN WITNESS WHEREOF, the parties hereto have executed this Agreement the day and year first hereinabove written.

Approved as to form:

City Attorney of Los Altos

Approved as to form:

-City Attorney of Mountain View

CITY OF LOS ALTOS, a municipal corporation.

a municipal corporation

Mayor

City Clerk

CITY OF MOUNTAIN VIEW, a municipal corporation

a municipal corporation

City Manager

1 / Salar

City Clerk

Appendix B – Document 4
Agreement between the City of Los Altos
and the Town of Los Altos Hills



## AGREEMENT BETWEEN THE CITY OF LOS ALTOS AND THE TOWN OF LOS ALTOS HILLS FOR TRANSPORTATION, TREATMENT AND DISPOSAL OF SEWAGE

This agreement is made and entered into this 26<sup>th</sup> day of January 2007 by and between the CITY OF LOS ALTOS, hereinafter called "CITY," and the TOWN OF LOS ALTOS HILLS, hereinafter called "TOWN."

## RECITALS

- A. CITY is a partner of the Palo Alto Regional Water Quality Control Plant, hereinafter called "PARWQCP," and has constructed a sanitary sewer system within CITY, and a trunk main from CITY to a flow metering station located at or near the former Los Altos sewage treatment plant property at 1275 North San Antonio Road, Los Altos, CA.
- B. CITY and TOWN are parties to an agreement, dated March 26, 1985 and amended June 24, 1993 (copies of which agreement and amendment are attached hereto as Exhibit A and Exhibit B), that, in part, provides for the transportation, treatment, and disposal of sewage emanating from a portion of the TOWN known as the "LOS ALTOS BASIN" ("the Previous Agreement").
- C. The Previous Agreement limited the number of residential sewer connections, or "capacity units," to 1,100. A "capacity unit" was defined as the total flow generated from each single family residential connection, which was 300 gallons per day. Thus, it was estimated that upon the connection of all 1,100 residential units the TOWN would discharge approximately 330,000 gallons per day.
- D. All 1,100 capacity rights available to residents and property owners in the TOWN have been acquired, but only approximately 900 connections to the system have been made.
- E. When all 1,100 capacity rights had been acquired, it imposed a de facto moratorium on new sewer connections, since no capacity rights were available. Therefore, on March 13, 2001, and on February 15, 2006, the parties entered into agreements, which, as an interim measure, allowed the TOWN to authorize, respectively, 125 capacity units and 25 capacity units, for a total of 1,250 capacity units. In exchange, TOWN agreed to accept responsibility for any liability associated with the additional capacity rights acquired in the TOWN
- F. The parties now desire, pursuant to the terms and conditions set forth in this Agreement, to alter their relationship to an arrangement whereby the TOWN is entitled to discharge 339,900 gallons per day, as measured by to-be-installed flow meters, to the CITY's sewer system (notwithstanding the number of capacity rights previously issued either by the TOWN or the CITY) and whereby the TOWN will allocate capacity rights and sewer connections among the residents and property owners in the TOWN.

## NOW, THEREFORE, IT IS HEREBY AGREED AS FOLLOWS:

## 1. Effect of Agreement; Term.

- (a) The Previous Agreement had limited the amount of flow from the TOWN by limiting the number of capacity units available. This agreement instead allocates a certain amount of flow to the TOWN, which will be measured by to-be-installed flow meters, and permits the TOWN to allocate that flow among its customers in any manner it sees fit
- (b) This agreement shall supersede all previous joint sanitary sewerage system maintenance and operations agreements and amendments thereto that have been entered into between the parties. Said agreements are hereby terminated as of the Effective Date.
- (c) This agreement shall commence on January **<u>26</u>**, 2007 ("the Effective Date") and shall continue thereafter from year to year until termination by either party hereto. Either party may terminate this agreement by providing notice. Termination will be effective three (3) years from the date of notice.

## 2. TOWN'S Responsibilities Concerning Capacity Rights

(a) Under the Previous Agreement, some residents and property owners in the TOWN had purchased capacity units from CITY. TOWN hereby accepts responsibility for, and any liability associated with, all sewer capacity rights purchased and fees paid by customers in the TOWN's Urban Service Area prior to the Effective Date, with the exception of any sewer capacity right within the area served by the Summerhill Avenue main as shown on Exhibit C. CITY shall provide copies to TOWN of all records in its possession relating to the sale of sewer capacity rights to customers in TOWN's Urban Service Area. TOWN agrees to defend and hold harmless CITY from all actions taken against CITY relating to the transfer of these capacity rights to TOWN and for all claims arising from the prior issuance of permits and capacity rights and fees collected. Following the Effective Date, TOWN shall be solely responsible for allocating sewer capacity rights and issuing sewer connection permits for connections to TOWN's sewer system. TOWN will provide a summary and supply CITY copies of all sewer permits issued, including number of connections, number of living units for each connection, and new second living unit permits issued for current connections.

# 3. Ownership, Maintenance, and Regulation of Collection Systems.

- (a) Except as noted below, TOWN shall continue to own those portions of the sewer system within TOWN and within its Urban Service Area, and ownership of all CITY-owned sewer facilities (including pipes and other appurtenances) within TOWN and within its Urban Service Area hereby transferred from CITY to TOWN. By July 1, 2007, CITY shall deed (or otherwise provide a permanent right to use) any easements and rights-of-way in which the CITY-owned facilities exist to TOWN. In the meantime, CITY hereby grants an irrevocable license to TOWN for the purposes of operating and maintaining the existing sewer facilities.
- (b) Notwithstanding the previous subsection, the following facilities within the TOWN's Urban Service Area shall be owned by CITY and not by the TOWN, and to the extent the facilities are presently owned by TOWN they shall be transferred to CITY.

- (i) The sewer mains and appurtenances thereto, exclusive of mains and laterals serving TOWN residents and entering from TOWN, that lie within Summerhill Avenue and that portion of Magdalena Avenue between Summerhill Avenue and Hillview Avenue shall vest in and be the property of CITY. The location and property served by these sewer mains are shown on Exhibit C.
- (ii) All easements and rights of way and the pipes and appurtenances thereto, exclusive of laterals serving TOWN residents, in the El Monte Trunk Sewer as defined by City Project No. 1959-8 running from University Avenue in CITY southerly through TOWN to the intersection of Moody Road and Elena Road. The location and property served by these sewer mains are shown on Exhibit D.
- (iii) All easements and rights of way and the pipes and appurtenances thereto, exclusive of laterals serving TOWN residents, in the Adobe Creek Sewer as defined by City Project No. 1962-18 running generally along Adobe Creek downstream of O'Keefe Lane and Upstream of West Edith Avenue, shall vest in and be the property of CITY. The location and property served by these sewer mains are shown on Exhibit E.
- (iv) The sewer mains and appurtenances thereto, exclusive of laterals serving TOWN residents, that lie within O'Keefe Lane easterly of Adobe Creek shall vest in and be the property of CITY. The location and property served by these sewer mains are shown on Exhibit F.
- (c) By July 1, 2007, TOWN shall deed (or otherwise provide a permanent right to use) any necessary easements and rights-of-way in which the transferred TOWN-owned facilities exist to CITY. In the meantime, TOWN hereby grants an irrevocable license to CITY for the purposes of operating and maintaining the existing sewer facilities within the CITY.

The portions of the sewer collection system within TOWN's Sphere of Influence owned by TOWN are hereinafter referred to as "the TOWN Collection System," and the portions of the sewer collection system within TOWN's Sphere of Influence owned by City and the sewer collection system within CITY and CITY's Sphere of Influence are hereinafter referred to as "the CITY Collection System."

- (d) CITY shall continue to be the sole provider of sewer service to Foothill College and shall be responsible for all billings for said service. City will fund the design, construction and maintenance of flow meters to measure flow emanating from Foothill College.
- (e) Effective July 1, 2007, TOWN will assume responsibility for maintenance and operation of the TOWN Collection System. Until July 1, 2007, CITY will bill TOWN for the maintenance and operation of the TOWN Collection System based on the terms and conditions of the Previous Agreement. CITY shall cease such billing upon TOWN's assumption of maintenance responsibilities of the TOWN Collection System on July 1, 2007.
- (f) Effective July 1, 2007, TOWN will assume responsibility for making all necessary arrangements with Santa Clara County to distribute TOWN's sewer user fees to the TOWN. Until such time, CITY shall make such arrangements as had been made under the Previous Agreement and bill TOWN under the terms and conditions of the Previous Agreement.

- (g) TOWN shall be responsible for complying with all local, state, and federal regulations related to the TOWN sewer collection system.
- 4. <u>Right to Discharge</u>. The TOWN's existing right to discharge into CITY's sewer lines domestic sewage emanating from the LOS ALTOS BASIN, which is the territory shown on <u>Exhibit G</u>, attached hereto and incorporated herein by reference, and which includes territory both within and without the TOWN, shall continue and be subjected to all conditions, limitations, restrictions, terms and provisions contained in this Section.
- (a) Maximum Allowable Volume of Discharge. TOWN shall be allowed 339,900 gallons per day total flow ("the Maximum Daily Flow"), or 124.06 million gallons per year ("the Maximum Annual Flow"), as measured by the combination of all flow meters in the LOS ALTOS BASIN, excepting the flow meters installed by CITY to measure flow from Foothill College. This total flow amount is inclusive of base sanitary flow, groundwater infiltration, and rainfall dependent infiltration and inflow. When the sewage flow from the LOS ALTOS BASIN reaches eighty percent (80%) of the allowable maximum volume of discharge, TOWN agrees to notify CITY and to perform an engineering study (Master Plan) to address future capacity needs, which shall include implementation systems to meet the future capacity needs. TOWN and CITY shall agree upon the scope of work for the engineering study (Master Plan) prior to beginning the study.
- (b) Wet Weather Flow Allowance. TOWN will be allowed to exceed the maximum allowable daily flow during wet weather periods in the same proportion as CITY wet weather flow exceeds CITY dry weather flow during the wet weather flow periods. The proportional allowance shall be determined by comparing CITY flow during the wet weather periods versus CITY dry weather flow from the previous summer months, both of which shall be measured at the metering station at the PARWQCP. CITY dry weather flow base line will be established by using the average flow volume during the months of July through September as measured by the metering station at the PARWQCP.
- (c) The formula used to determine the TOWN's wet weather flow allowance shall be:

TOWN daily wet weather flow < or = CITY daily wet weather flow CITY avg. daily flow (July through Sept.)

This wet weather flow allowance does not provide the TOWN with any additional right to capacity, and TOWN is not permitted to exceed its Maximum Annual Flow of 124.06 million gallons per year.

(d) TOWN Limitation on Sewer Connection and/or Sewer Connection Permits if Maximum Allowable Flow is Exceeded. If TOWN exceeds (a) the Maximum Daily Flow on any day during a non-wet weather period, (b) the Maximum Daily Flow plus the wet weather flow allowance during a wet weather period, or (c) the Maximum Annual Flow, TOWN will immediately suspend the issuance of sewer connections and/or sewer connection permits

from the date the Maximum Daily Flow or Maximum Annual Flow is exceeded until the flow volume is less than or equal to the maximum allowable flow. Financial penalties for exceeding the Maximum Daily Flow or Maximum Annual Flow will not be assessed unless sewer connections and/or sewer connection permits are allowed by TOWN during the period in which the Maximum Daily Flow or Maximum Annual Flow is exceeded.

(e) Financial Penalty for Exceeding Maximum Allowable Volume of Flow. If TOWN allows new connections to the sewer system and/or issues sewer connection permits during the period in which the Maximum Daily Flow or Maximum Annual Flow is exceeded, TOWN will pay a fine as outlined in the table below, and 100% of actual costs associated with exceeding capacity including, but not limited to, additional treatment costs, entire cost of upsizing mains, entire cost of fines and/or penalties from the PARWQCP, including any fines and/or penalties from any state or federal agencies, and notwithstanding paragraph 12, TOWN shall be responsible for indemnifying, defending and holding harmless CITY for claims arising from overflows caused by TOWN's excessive sewage discharge. Penalties will begin accruing from the date that the Maximum Daily Flow or Maximum Annual Flow is exceeded and will cease when the flow volume is less than or equal to the Maximum Daily Flow or Maximum Annual Flow.

Days of Exceeding Max. Allowable Flow	Daily Financial Penalty			
0-90 days	Double the cost of sewage treatment per day			
90-180 days	Four times the cost of sewage treatment per day			
More than 180 days	Eight times the cost of sewage treatment <sup>1</sup> per day			

Note 1. Cost of sewage treatment per day will be the total of sewage treatment costs for the preceding six months divided by 182.5 days.

If the Town exceeds its maximum allowable flow volume at any time during the first six months from the time that flow meter data is available from the metering stations, the City will allow the Town to correct the flow violation and waive any financial penalties accrued during this period. Financial penalties will be imposed if necessary following the initial six month period that the flow meters are in operation.

- (f) Notwithstanding the provisions of this Section 4d. above, TOWN will not be assessed financial penalties for exceeding maximum allowable flow volume prior to January 1, 2009.
- (g) Cost of Sewage Treatment. CITY shall bill TOWN for the actual costs of treatment of TOWN flow based upon measured flow from metering stations ("TOWN Costs of Treatment"). Actual costs of treatment shall include all costs that PARWQCP bills CITY including, but not limited to plant operations and maintenance, minor and major capital improvements, source control program, public outreach, permitting and enforcement, and bond debt service ("Total Costs of Treatment"). TOWN Costs of Treatment shall be determined by the following formula based on the billing period:

# TOWN Cost of Treatment = (TOWN flow/Total flow CITY and TOWN at master meter) multiplied by (Total Cost of Treatment based on PARWCQP billings)

- 5. Acquisition of Additional Flow Capacity. In the event that TOWN requires additional flow capacity, TOWN will be responsible for securing the additional capacity from one or more of the partners in the PARWQCP, that is, the City of Palo Alto or the City of Mountain View. Any agreement between TOWN and one or more of the PARWQCP partners which transfers capacity for the TOWN's use will be accepted by CITY as part of their PARWQCP partnership ratio. Said capacity will be added to the maximum allowable volume of discharge established in Section 4 for the exclusive use of TOWN following mutual written agreement of the PARWQCP partner cities and amendment of this agreement.
- 6. <u>Measurement of Volume of TOWN Flow</u>. TOWN Flow shall be measured continuously at flow meter stations where TOWN sewage flow enters CITY's collection system.
- (a) CITY will design, construct, operate and maintain flow metering stations at the following locations:
  - (i) Eastbrook Avenue/Westbrook Avenue
  - (ii) Putter Way/Niblick Avenue at I-280,
  - (iii) O'Keefe Lane at El Monte Road,
  - (iv) Summerhill Avenue at Magdalena Avenue,
  - (v) Edith Avenue at City Limits,
- (vi) West of Pine Lane Lift Station near Foothill Expressway. This flow meter will be eliminated if TOWN transfers flow anticipated at this location to the City of Palo Alto collection system.

CITY will provide TOWN with data from the meters and, upon request, provide TOWN with the ability to verify calibration of meters.

(b) TOWN will fund costs of design, construction, operation, and maintenance of the flow metering stations. Within 30 days of execution of this agreement, TOWN shall deposit with CITY an amount not less than \$50,000 for design of the flow metering stations. Any unused portion of this amount will be used to fund the construction, inspection, and contract administration of the flow meter installations. If there is a shortfall of funds for design, CITY will notify TOWN of the shortfall. TOWN will remit shortfall to CITY within 30 days of notification. Within 30 days of construction contract bid opening, TOWN shall deposit with CITY an amount equal to 100% of the lowest responsible bidder amount plus an additional 20% of the bid amount to fund construction contingencies (in an amount estimated at 10% of bid amount) and construction inspection and administration (in an amount estimated at 10% of bid amount). Any unused TOWN funds will be returned to TOWN following acceptance of the project and release of retention. TOWN will remit any funding shortfall for total project costs to

CITY within 30 days of notice and invoice. TOWN shall be permitted to inspect CITY project accounting documents at TOWN's request.

(c) For each day TOWN fails to meet the schedule or milestones set forth in Section 6.b above and Section 7.a.i below, TOWN shall be subject to the daily penalties set forth below:

Schedule Lapse	Daily Financial Penalty				
0-90 days	Two times the daily TOWN Cost of Treatment per day				
90-180 days	Four times the daily TOWN Cost of Treatment per day				
More than 180 days	Eight times the daily TOWN Cost of Treatment per day				

- 7. <u>Joint-Use and Parallel Mains</u>. There currently exist a number of sewer mains in and owned by the City that carry flow of both CITY and TOWN. These sewer mains are referred to as "Joint Use Mains." The term Joint-Use Main shall also include associated appurtenances such as manholes.
- (a) New or Parallel Sewer Mains. Parallel sewer mains or new sewer mains will be installed to minimize the number of meter stations and separate CITY and TOWN flow currently carried in Joint-Use Mains.
- (i) Within 18 months of the Effective Date, TOWN shall install a parallel and/or new sewer main at the following location:
- (1) Eastbrook Avenue between Mora Drive and southeast end of Eastbrook.
- (ii) CITY shall install parallel and/or new sewer mains at the following locations
- (1) Magdalena Avenue between Summerhill and easement main west of Hillview Road.
- sewer main is exceeded as a result the flow contribution from TOWN, TOWN will be responsible for 100% of costs for increasing the size of the joint use main to accommodate the current and future projected flow from TOWN. TOWN flow will be determined by measuring actual flow as determined by the nearest upstream meter(s). Maximum allowable TOWN flow will be determined by calculating the maximum flow capacity of the main and subtracting the calculated maximum future CITY flow, including peaking factor based on General Plan projects for CITY "build out" (as of the Effective Date) at and upstream of the problem area. TOWN shall hold CITY harmless for all claims and local, state, and federal regulatory penalties arising from any sanitary sewer overflow resulting from TOWN's flow exceeding the capacity of a joint use main.

## 8. Operation, Repair, and Maintenance of City-Owned Facilities.

- (a) Cost of Operation and Maintenance of CITY-Owned Facilities. When all flow meter stations and parallel mains, required to be installed by Sections 6.a and 7.a, become operational, operation and maintenance costs for the collection system within CITY that carries sewage from CITY and TOWN (including flow meter stations) shall be invoiced on a quarterly basis for remittance by TOWN. The amount invoiced shall be equal to fifty percent (50%) of TOWN Costs of Treatment (as determined pursuant to Section 4 e above) during the billing period. CITY shall have the right to renegotiate or terminate the agreement if CITY's operating costs exceed 50% of TOWN Costs of Treatment. Prior to all flow meter stations and parallel mains, required to be installed by Sections 6.a and 7.a, become operational, CITY shall bill TOWN for operation and maintenance of CITY-owned facilities pursuant to the Previous Agreement.
- (b) Repair of Joint-Use Mains. CITY shall be responsible for the repair of Joint-Use Mains. Repairs under \$10,000 shall be considered minor, and the costs of such minor repairs shall be deemed included in the fee collected pursuant to Section 8.a above. Repairs to Joint-Use Mains over \$10,000 will be considered Capital Improvements, and the costs of such repairs will be shared in accordance with Section 8.d below.
- (c) <u>Maintenance and Repair of Lift Stations</u>. Maintenance and repair of Pine Lane lift station shall be the responsibility of CITY. Maintenance and repair of O'Keefe lift station shall be the responsibility of TOWN. Costs for maintenance and repairs will be allocated to CITY and TOWN based on proportion of connections of each jurisdiction entering the lift station.
- (d) <u>Capital Improvements</u>. Capital Improvements are defined as repair or construction work on sewer mains, manholes, or lift stations that are equal to or greater than \$10,000 in cost.
- (i) CITY shall be responsible for design and construction of all capital improvements for Joint-Use Mains within CITY's sewer system. TOWN's cost share for improvements will be based on the proportion of metered flow of TOWN contribution as determined by the nearest upstream meter(s) of TOWN flow contributing to the sewer main and the total flow at the downstream location of the improvement. CITY will be responsible for measuring flow and determining the duration that the meter will be in place for such measurement. TOWN has the right to participate in the physical flow measurement and will be provided data from the flow measurement. TOWN's cost share will include direct costs for design, construction, inspection, and construction administration as well as CITY standard overhead charge.
- days of notification by CITY. Any unused portion of this amount will be used to fund the construction, inspection, and contract administration of the capital improvement. If there is a shortfall of funds for design, CITY will notify TOWN of the shortfall. TOWN will remit shortfall to CITY within 30 days notification. Within 30 days of construction contract bid opening, TOWN shall deposit with CITY their share of the lowest responsible bid amount plus

an additional 20% of their share of the bid amount to fund construction contingencies (in an amount estimated at 10% of bid amount) and construction inspection and administration (in an amount estimated at 10% of bid amount). Any unused TOWN funds will be returned to TOWN following acceptance of the project and release of retention. TOWN will remit any funding shortfall for total project costs to CITY within 30 days of notice and invoice. TOWN shall be permitted to inspect CITY project accounting documents at TOWN's request.

- (iii) TOWN's share of costs for all capital improvements related to the PARWQCP will be paid for as part of the TOWN Costs of Treatment as determined in Section 4 e above.
- (iv) If TOWN requests to increase the capacity of Joint-Use Sewer Main(s) to accommodate TOWN flow through CITY's system, CITY will be responsible for design and construction of the improvements. TOWN will fund 100% of capital improvement costs. CITY will prepare a request for proposal (RFP) to retain a qualified design consultant within 60 days of written notification by TOWN. If City fails to meet this schedule, CITY will be subject to a penalty to the daily penalties set forth Section 6 c above.
- (v) TOWN shall be responsible for design and construction of all capital improvements on TOWN's sewer system. TOWN shall be responsible for 100% of the cost of capital improvements on sewer mains and manholes in the TOWN's sewer system.
- (vi) CITY will provide TOWN a list of capital projects as it becomes available for projects that involve Joint-Use Mains.
- 9. <u>Funding from Outside Sources</u>. Each party agrees to cooperate with the other in applications for grants or funds from outside sources to cover expansion, repair, or maintenance of facilities covered by this agreement.
- 10. <u>Limited Rights</u>. Except as expressly provided herein, nothing contained in this agreement shall be deemed to give CITY or TOWN any ownership rights or any other right, title or interest in or to the other party's sanitary sewer system, or any part thereof.
- 11. <u>Insurance</u>. CITY and TOWN shall, at its own expense, maintain a program of self-insurance. CITY and TOWN shall be named as an additional insured.
- 12. <u>Indemnification</u>. In lieu of and notwithstanding the pro rata risk allocation which might otherwise be imposed between CITY and TOWN pursuant to Government Code section 895.6, CITY and TOWN agree that all losses or liabilities incurred by CITY or TOWN shall not be shared pro rata but instead CITY and TOWN agree that pursuant to Government Code Section 895.4, CITY and TOWN shall fully indemnify and hold each other, its officers, board members, employees and agents, harmless from any claim, expense or cost, damage or liability imposed for injury (as defined by Government Code Section 810.8) occurring by reason of the negligent acts or omissions or willful misconduct of CITY or TOWN, its officers, employees or agents, under or in connection with or arising out of any work, authority or jurisdiction delegated to such party under this Agreement. CITY or TOWN, or any officer, board, member, employee or agent thereof, shall be responsible for any damage or liability occurring by reason of the negligent acts or omissions or willful misconduct of CITY or TOWN, its officers, board

members, employees or agents, under or in connection with or arising out of any work authority or jurisdiction delegated to each other under this Agreement.

13. <u>Notices</u>. Any notices to be given under this Agreement by either party to the other shall be in writing and may be effected either by personal delivery or by mail, registered or certified, postage prepaid with return receipt requested. Mailed notices shall be addressed as follows:

## CITY:

City Manager City of Los Altos One North San Antonio Road Los Altos, CA 94022

TOWN:

City Manager Town of Los Altos Hills 26379 Fremont Road Los Altos Hills, CA 94022

- 14. <u>Partial invalidity</u>. If any provision of this Agreement is held by a court of competent jurisdiction to be invalid, void or unenforceable, the remaining provisions will nevertheless continue in full force without being impaired or invalidated in any way.
- 15. <u>Binding</u>. This Agreement shall be binding upon and shall inure to the benefit of the heirs, executors, administrators, assigns and successors-in-interest to the parties hereto.
- 16. <u>No implied waivers</u>. The failure of either party at any time to require performance by the other party of any provisions hereof shall not affect in any way the full right to require such performance at any time thereafter. Nor shall the waiver by either party of a breach of any provision hereof be taken or held to be a waiver of the provision itself.
- 17. <u>Applicable law and forum</u>. This Agreement shall be construed and interpreted according to the laws of the State of California in any action to enforce the terms of this Agreement or for the breach thereof, and shall be brought and tried in the County of Santa Clara, California.
- 18. <u>Construction</u>. To the fullest extent allowed by law, the provisions of this Agreement shall be construed and given effect in the manner that avoids any violation of statute, ordinance, regulation or law.
- 19. <u>Integration</u>. This Agreement, including the Exhibits listed in Section 20 below, supersedes any and all agreements, either oral or written, between the parties hereto with respect to the rendering of services by CITY for TOWN, and contains all the covenants and agreements between the parties with respect to the rendering of such services in any manner whatsoever. Each party to this Agreement acknowledges that no representations, inducements, promises or

agreements, orally or otherwise, have been made by any party or anyone acting on behalf of any party, which are not embodied herein, and that no other agreement, statement, or promise not contained in this Agreement shall be valid or binding. Any modification of this Agreement shall be effective only if it is in writing, signed by the party to be charged.

- 20. Exhibits. The exhibits to this Agreement consist of the following:
- (a) <u>Exhibit A</u>. Sewer Agreement between the City of Los Altos and the City of the Town of Los Altos Hills, dated March 26, 1985.
- (b) <u>Exhibit B</u>. First Amendment to Sewer Agreement between the City of Los Altos and the City of the Town of Los Altos Hills, dated June 24, 1993.
  - (c) Exhibit C. Diagram of TOWN area served by Summerhill Avenue Main
  - (d) Exhibit D. Diagram of TOWN area served by El Monte Trunk Sewer
  - (e) Exhibit E. Diagram of TOWN area served by Adobe Creek Sewer
  - (f) Exhibit F. Diagram of TOWN area served by O'Keefe Avenue Sewer
- (g) <u>Exhibit G</u>. Diagram showing boundaries of Los Altos Basin within the Town of Los Altos Hills and its Sphere of Influence.

///

///

21. Quaterly Reports. TOWN shall continue to provide to CITY quarterly reports certifying the number of sewer connections and/or sewer connections permits issued by the TOWN.

IN WITNESS WHEREOF, the undersigned have caused this Agreement to be executed as of the date first written above.

## CITY OF LOS ALTOS:

APPROVED AS TO CONTENT:

Public Works Director

APPROVED AS TO FORM AND LEGALITY:

City ttorney

ACREED

City Manager

## TOWN OF LOS ALTOS HILLS

APPROVED AS TO CONTENT:

Public Works Director

APPROVED AS TO FORM

AND LEGALITY:

City Attorney

**AGREED** 

City Manager

### SEWER AGREEMENT

## BETWEEN

THE CITY OF LOS ALTOS

AND

## THE CITY OF THE TOWN OF LOS ALTOS HILLS

The following is an agreement between the CITY OF LOS ALTOS, a Municipal Corporation, hereinafter referred to as "CITY", and the CITY OF THE TOWN OF LOS ALTOS HILLS, a Municipal Corporation, hereinafter referred to as "TOWN", specifying the terms by which CITY shall maintain certain sanitary sewer facilities within the TOWN and accept sewage from a portion of the TOWN:

### RECITALS

1. On or about July 11, 1961, CITY and TOWN entered into an agreement providing for the transportation and treatment of sewage emanating from within a portion of the territorial limits of TOWN and for the normal maintenance of a portion of TOWN's system (herein called the "1961 AGREEMENT").

- Treatment Plant and has constructed a sanitary sewer system within CITY; and the plant and CITY system have sufficient capacity to handle sewage effluent from a portion of TOWN.

  (b) TOWN has the potential of ultimately having approximately 2,100 sewer connections in its "Los Altos" drainage basin including unincorporated areas within this portion of TOWN's sphere of influence, and TOWN projects 1,100 total residential connections within said drainage basin during the next five years. Provided, however, in the event of added capacity becoming available as described hereinafter, connections up to a total of 1,500 could be committed.
- 3. The parties had authority to enter in to the 1961 AGREEMENT and have authority to enter into this substitute Agreement under the Joint Exercise of Powers Act, Title 1, Division 7, Chapter 5, Article 1 of the Government Code of California.

#### **AGREEMENT**

The parties hereby agree as follows:

- 1. Administration This agreement shall be administered by CITY, there being no necessity to establish a separate commission.
- 2. Right to Use The TOWN's existing right to discharge into CITY's

sewer lines domestic sewage emanating from within that portion of TOWN shown on Exhibit "D", attached hereto and incorporated herein by reference, shall continue and be subject to all conditions, limitations, restrictions, terms and provisions contained in this Agreement.

Interim Limit on Connections In order to maintain sewage flow from TOWN within limits of CITY's current capacity rights at the treatment plant, TOWN shall be permitted to connect a maximum of 1,100 residential units, or their equivalent, as an interim limit of use. The total number of connections could be adjusted up to 1,500 if the CITY's capacity rights are increased as a result of the purchase of additional capacity rights or correction of infiltration makes additional capacity available. This interim limit may be adjusted by mutual agreement of both parties by a written amendment to this Agreement. Under either or both of the following circumstances the interim limit shall be reviewed for adjustment; (1) when the number of residential units connected reaches 900; and (2) whenever changes in the capacity of the treatment plant are being proposed.

As of the execution of this agreement, of the 1100 units of capacity rights available to TOWN, approximately 970 units of capacity rights have already been acquired in CITY's sewer system by property owners in TOWN. TOWN has made no separate purchase of capacity rights from CITY and nothing in this agreement obligates TOWN to purchase capacity rights.

- 4. Regulation With respect to said sewage, TOWN shall adopt and enforce the regulations contained in Title 5, Chapter 5, Article 6 Use of Public Sewers, of the City of Los Altos Municipal Code, and any subsequent revisions thereto.
- 5. Ownership of Sewers All easements and rights-of-way for main trunk sewers and collector systems and the pipes themselves and appurtenances thereto that presently vest in CITY that lie within the corporate limits of TOWN shall hereafter vest in and be the property of TOWN, EXCEPTING THAT:
  - (a) The sewer mains and appurtenances thereto, exclusive of laterals serving TOWN residents and exclusive of mains entering from TOWN, that lie within Summerhill Avenue and that portion of Magdalena Avenue northerly of Interstate 280 shall vest in and be the property of CITY.
  - (b) All easements and rights of way and the pipes and appurtenances thereto, exclusive of laterals serving TOWN residents, in the El Monte Trunk Sewer (City Project 1959-8) running from University Avenue in the City of Los Altos southerly through the Town of Los Altos Hills and Foothill College to the intersection of South El Monte Avenue with Moody Road, shall vest in and be the property of CITY.

- (c) All easements and rights of way and the pipes and appurtenances thereto, exclusive of laterals serving TOWN residents, in the Adobe Creek Sewer (City Project 1962-18) running generally along Adobe Creek downstream of O'Keefe Lane and upstream of West Edith Avenue shall vest in and be the property of CITY.
- (d) The sewer mains and appurtenances thereto, exclusive of laterals serving TOWN residents, that lie within O'Keefe Lane easterly of Adobe Creek shall vest in and be the property of CITY.

TOWN shall assume ownership of any sanitary sewer system, including easements, now or henceforth belonging to CITY in an unincorporated area at such time as TOWN annexes such unincorporated territory containing a CITY owned system excepting as set forth in Subparagraphs (a) through (d) above. Upon such annexation and assumption of ownership by TOWN, CITY shall provide TOWN with copies of available construction plans and other pertinent documents.

TOWN's sewer system within TOWN shall vest in and be the property of TOWN except as noted above.

- sewer service to Foothill College and shall handle all billings for said service. The volume of sewage generated by the College shall not be included in computations relative to flow or capacity rights of TOWN.
- 7. Maintenance of Sewers CITY shall provide normal maintenance including, but not limited to, routine inspection, rodding, unplugging or flushing of the TOWN's system which connects to the CITY's system. Said normal maintenance shall pertain only to sewer mains and manholes. CITY shall have no obligation to maintain, repair or replace sewer laterals within TOWN.
- 8. Lateral Rodding Service In those cases where CITY maintenance forces have responded to a request to inspect a sewer main for possible stoppage in TOWN, said CITY forces will furnish a lateral rodding service provided that the following conditions are met:
  - (a) The request to rod the lateral is received while the CITY forces are in the immediate vicinity of the subject lateral.
  - (b) The lateral to be rodded is that portion within the street right of way.
  - (c) A sewer cleanout exists that is to grade, is accessible and is in immediate proximity to the street right of way line.

The purpose of the lateral rodding service shall be to determine if the lateral within the street right of way contains a blockage. If such a blockage is found and the rodding operation does not eliminate the blockage, CITY shall notify TOWN and any further action to eliminate the blockage shall be the responsibility of TOWN. Exhibit E, attached hereto and incorporated by reference, defines the limits for the sewer lateral rodding service.

Repair of Sewers The repair of sewer mains and manholes owned by 9. TOWN shall be the obligation of TOWN. Whenever it is determined by CITY that a problem exists within the TOWN's sewer main system, exclusive of emergencies, which requires more than normal maintenance by CITY and which can be eliminated by performing the appropriate repairs, CITY shall notify the TOWN in writing, describing the problem, its location and a recommended course of action. Except in emergency situations, CITY shall have no obligation to make repairs to TOWN owned sewers. Only in emergency situations affecting the operation of the TOWN's sewer main system will CITY be obligated to perform repairs involving excavations and pipe replacement. An emergency is defined as a situation requiring immediate attention in order to keep the sewer line in service or to prevent a health hazard. CITY shall be under no obligation to make emergency repairs in cases where CITY has previously notified TOWN in writing of problems needing repair and TOWN has not taken corrective action within 60 days of receiving written notification.

10. Sewer Service Charge The annual sewer service charge shall reimburse CITY for its costs incurred in transporting and treating sewage emanating from TOWN and costs associated with maintaining and operating a portion of TOWN's sewer system, Pine Lane Lift Station, and certain shared sewer mains and truck lines. For the service and use to be provided by the CITY under terms hereof, CITY shall charge an annual sewer service charge to properties within the corporate limits of TOWN in accordance with Exhibit "C" attached hereto and incorporated herein by reference. Upon determining the amount of the annual sewer service charge for the next fiscal year, CITY shall notify TOWN in writing no later than May 15th of each year. The CITY may include the annual sewer service charges on the County property tax billings for properties within TOWN by submitting the individual charges directly to the County Tax Collector by CITY only after TOWN has had a reasonable opportunity to review the proposed annual sewer service charge. If the TOWN has not approved by resolution the amount of the proposed annual sewer service charge by June 15, of any year, CITY may process charges to Tax Collector subject to a mutually agreed upon adjustment to the following year's sewer service charge.

- Calculation of Sewer Service Charge It is mutually agreed that for each single family residential connection, a per connection flow rate of 300 gallons per day, as shown on Exhibit "C", will be used in determining the volume of sewage generated in the portion of TOWN served by CITY. The single family residential connection shall be the basic unit for determining annual charges. For all connections other than single family residential, the annual volume of sewage will be mutually agreed upon by CITY and TOWN, except where an agreement with the CITY already exists stipulating the method for determining either the annual charge or the annual volume of sewage. No later than June 1, 1987, the City Engineers of CITY and TOWN shall jointly review and establish criteria and methods to determine the connection flow rate in gallons per day as shown in Exhibit "C" per single family residential connection and shall jointly determine if a different volume of flow should be used for computing subsequent annual charges.
- (b) Rate Adjustment Postponement Option CITY shall have the option to postpone to the following year the adjustment of the annual sewer service charge applied to properties in TOWN. However, any revenues lost or gained as a result of such a postponement shall be carried over and used in the computation of subsequent annual sewer service charges in such a manner that the net revenues to the CITY are essentially the same as if a postponement had not occurred.

- 11. Sewer Reserve Fund The annual sewer service charge shall include a charge for the TOWN's Sewer Reserve Fund at the written request of TOWN. The amount shall be established by TOWN and shall be included by CITY in the annual sewer service charge. CITY may decline to include reserve funds in years in which no rate changes are proposed but in the third consecutive year with no change, CITY shall include funds for reserve if so requested. Funds received by CITY are to be paid to TOWN by January 31 and May 31 in tax year collected.
- Pine Lane Lift Station All of the costs related to operating the Pine Lane lift station shall be shared between CITY and TOWN based on the number of single family residential connections and equivalent single family connections served in each jurisdiction. Town's proportionate share shall be included in the annual sewer service charge. In the event that Town is eventually able to physically divert its sewage away from the Pine Lane lift station, upon such diversion the Town's obligation to share in the costs of the lift station shall cease.
- 13. Minor Capital Improvements Included in the calculation of the above mentioned annual sewer service charge is an amount representing the cost of "minor" capital improvements at the Palo Alto Regional Water Quality Control Plant (RWQCP). Minor capital improvements are hereby defined as capital improvements which are

accomplished using funds shown in each year's operating budget for the Regional Water Quality Control Plant and identified as being for Minor Capital Improvements.

- 14. Major Capital Improvements Capital improvements at the RWQCP that are billed to the CITY by Palo Alto separately from the budgeted funds identified as being for Minor Capital Improvements shall be considered to be Major Capital Improvements.
  - (a) Share Payable by TOWN TOWN shall share in the actual costs to CITY of major capital improvements to the RWQCP as follows:
    - (1) When Revenue Bonds are used for financing capital improvements, the annual debt service shall be included in the annual Treatment Plant Expenses (Item 1 in Exhibit "C").
    - (2) For improvements that are financed by lump sum cash payments, CITY and TOWN shall mutually agree on the amount of TOWN's share and on the method of payment by a subsequent written agreement.
  - (b) Funding from Outside Sources Each party agrees to cooperate with the other in applications for grants or funds from outside sources to cover expansion, repair, or maintenance of facilities covered by this Agreement.

- 15. Approval of Sewer Main Extensions All sewer extensions involving mains and manholes within TOWN that are to be maintained pursuant to this Agreement shall be constructed in accordance with the CITY's Standard Specifications and in accordance with the minimum design standards of the CITY. Engineering plans for such sewer construction shall be sent by TOWN to CITY upon their receipt by TOWN. The City's Engineering Department shall promptly review such plans and submit comments thereon to the Los Altos Hills City Engineer. Final engineering plans for such sewer construction shall be approved by the Los Altos City Engineer prior to approval by the Los Altos Hills City Engineer.
- 16. Inspection of Sewer Main Extensions TOWN shall have the primary responsibility for the inspection and acceptance of sewer main extensions in TOWN. CITY retains the right to make construction inspections and to witness the balling and testing of all collector sewers constructed within TOWN if such sewers are to be maintained by CITY. CITY is to be notified when construction commences to assure the opportunity for inspections. CITY may reject responsibility for maintenance of sewer mains constructed without CITY's prior approval of construction plans or where the opportunity for inspections was not provided by TOWN.

- 17. Inspection of Sewer Lateral Construction TOWN shall have the primary responsibility for the inspection of individual sewer lateral construction in TOWN both on private property and in public rights of way. For laterals constructed in public rights of way or public sewer easements, TOWN shall provide CITY with information regarding exact location, date, and type of connection within ten (10) days of completion.
- 18. Connections to Existing CITY Maintained Sewers CITY retains the right to inspect all future direct connections to existing sewer mains maintained by CITY when such connections are being made.

  Not less than 24 hours advance notice of any proposed direct connection to a CITY maintained sewer main shall be furnished to CITY by TOWN prior to commencement of work on any such connection so as to provide CITY with the opportunity to inspect the actual connection to the sewer main.
- 19. Connections to CITY Owned Sewers CITY shall have the primary responsibility for the inspection of all connections made directly to sewer mains owned by CITY. The inspection of the sewer lateral construction, exclusive of the actual connection to the main, shall be as set forth in Section 17 above.
- 20. Backflow Prevention Devices TOWN shall require the installation of backflow prevention devices for all new sewer connections where the building served by the public sewer is so situated that

the lowest drain opening in the building is less than two (2) feet above the rim of the nearest upstream manhole. Such devices shall be installed so as to prevent the flow of sewage from publicly owned and maintained sewer mains into any building or structure.

21. Sewer Connection Permits Before connecting any individual dwelling or other structure in TOWN to any sewer facility that is or that eventually connects to a CITY maintained sewer, a CITY sewer connection permit must first be obtained for said connection from CITY. A sewer connection permit issued by the CITY shall be recognized as a TOWN sewer connection permit and the obtaining of a separate sewer connection permit from the TOWN shall not be required, except that the TOWN may notify the CITY in writing that after a specific date TOWN sewer connection permits must be obtained from the TOWN.

In order to obtain a CITY sewer connection permit, applicants must pay all appropriate fees established by CITY and TOWN. TOWN shall furnish CITY with all of its established fee schedules relating to sewers and shall send CITY written notification of any revisions affecting TOWN's sewer fees. CITY shall be responsible for collecting only those TOWN sewer fees that are in accordance with established fee schedules furnished to CITY by TOWN. TOWN fees shall be forwarded to TOWN by CITY on a quarterly basis. No administrative charge shall be applied to TOWN's fees.

in the area covered by this contract TOWN shall send monthly reports of final building inspections,/ including sewer hook ups, on primary and secondary dwellings to CITY to ascertain that all appropriate connections have obtained permits from CITY.

CITY sewer permit fees shall be collected in accordance with the Los Altos Municipal Code and this Agreement.

- 22. Fees Due Prior to Connection In addition to the sewer fees established by the TOWN, the following fees shall be paid to CITY by property owners or developers prior to issuance of a CITY sewer connection permit:
  - a. "Connection" fees shall be charged in accordance with Section 5-6.103 (a) (1) of the Los Altos Municipal Code plus an additional ten percent (10%). (Copy of current Municipal Code Section attached as Exhibit "A")
  - b. "Capacity Acquisition" fees shall be charged in accordance with City of Los Altos Resolution No. 84-52 (Exhibit "B" attached hereto) and any subsequently adopted City resolutions establishing a schedule of capacity acquisition charges. CITY shall not adopt any schedule of acquisition charges which would increase the charge until Town has had a reasonable opportunity to review and comment on the proposed new schedule of charges. before the year 2000 without Town's prior approval. Thereafter City shall not adopt any schedule of acquisition charges until Town has had a reasonable opportunity to review and comment on the proposed new schedule of charges.

- properties connecting to a CITY owned sewer main if that property was either not in an assessment district or was assessed for a lesser number of connections than is subsequently proposed. The amount of the fee shall be computed by the Los Altos City Engineer based upon the share of the cost of said sewer main and facilities the connecting property would have paid had it been assessed by an assessment district. Properties connecting to sewer mains constructed by Town administered assessment districts shall not be required to pay "In Lieu of Assessment" fees to CITY, but may be required to pay such fees to the Town if such fees have been established by Town.
- 23. Unpaid Fees Upon learning that any person in TOWN has connected to the sewer system without having paid all appropriate fees due TOWN and/or CITY under the terms of this Agreement, either party to this Agreement shall promptly notify the other and furnish any information concerning the connection and the identity of the person making the connection which the notifying party has obtained.

TOWN and CITY shall cooperate in efforts to collect unpaid sewer fees and TOWN shall make every reasonable effort to see that CITY is paid all appropriate sewer fees due from persons in TOWN.

24. Determination of Unreported Connections It shall be the responsibility of TOWN to control and manage sewer connections from properties within TOWN. In cases where CITY has reason to believe that certain properties in TOWN may be connected to the public sewer system, but such connections have not been adequately verified and reported to CITY, an investigation may be requested by CITY. Upon receiving such a request, TOWN shall promptly investigate the connection status of a subject property and shall verify whether or not the subject property is in fact connected to the public sewer system. CITY forces shall cooperate with TOWN in such investigations by performing dye tests and making other physical inspections under the supervision of TOWN.

TOWN shall cooperate with CITY regarding the adoption by TOWN of any appropriate ordinances concerning sewer fees and service charges which would enable CITY and TOWN to collect any unpaid monies from the owners of property in TOWN whose connection to TOWN's/CITY's sewer system is discovered after the connection was made.

25. Street Work The raising to grade of sewer manhole frames and covers, owned by TOWN, required in connection with street resurfacing projects within TOWN shall be accomplished promptly by TOWN.

- 26. Sewer Master Plan TOWN shall adopt a Master Plan for the present and future development of the collector system to serve the area of TOWN covered by this Agreement (area within TOWN's Sewer Assessment District No. 4 and area served by Pine Lane lift station) within three (3) years from the effective date of this Agreement. Future construction of sewers shall be in conformance with the Master Plan to assure adequacy of system design and maintenance.
- 27. <u>Limited Rights</u> Except as expressly provided herein, nothing contained in this Agreement shall be deemed to give CITY or TOWN any ownership rights or any other right, title or interest in or to the other party's sanitary sewerage system, or any part thereof.

### 28. Breach and Remedies

(a) Breach of Covenants In case of a breach or alleged breach on the part of either party in the performance of any of its obligations hereunder, notice of said breach shall be given to it in writing by the other party, delivered to the office of the Clerk thereof, or mailed to said office registered mail, postage prepaid, and said party shall have seventy-five (75) days from the date of delivery to cure said breach.

### (b) Remedies

- (1) <u>Cumulative</u> Each remedy conferred hereby or by the law shall be cumulative and may be exercised without regard to any other remedy conferred hereby or by the law.
- (2) <u>Waiver</u> No waiver of any default or breach of duty or contract shall affect any subsequent default or breach of duty or contract or shall impair any rights or remedies herein.
- (3) <u>Delays</u> No delay or omission to exercise any right or power accruing upon any default shall impair any such right or power or shall be constructed to be a waiver of any such default.
- 29. Term of Agreement The term of this Agreement shall commence on July 1, 1984, and shall continue thereafter from year to year until terminated by either party hereto. Either party may terminate this Agreement on June 30th of any year by the giving of at least six (6) months written notice to the other party.
- 30. Insurance CITY shall maintain insurance covering the operations of CITY, its equipment and personnel, both within the limits of CITY and the limits of TOWN, and said insurance policies shall provide that they may not be cancelled without thrity (30) days written notice to TOWN. TOWN shall maintain insurance covering the operations of TOWN, its equipment and personnel, both within

the limits of CITY and the limits of TOWN, and said insurance policies shall provide that they may not be cancelled without thirty (30) days written notice to CITY. The insurance carried by each party pursuant to this paragraph shall name the other party as an additional insured, and a certificate stating coverage shall be sent to each party yearly.

- 31. Indemnification TOWN and CITY agree to each defend, save and hold harmless the other municipal corporation, and its respective officers, agents and employees from and against any and all claims, demands, suits, causes of actions, orders, decrees, or judgements for injury, or death, or damage to person or property, loss, damage and liability (including all costs and attorney's fees incurred in defending any claim, demand or cause of action) regardless of the theory or basis upon which the same may be instituted or brought, occasioned by, growing out of, or arising or resulting from any negligent error, omission or act on the part of TOWN or CITY, or its respective agents or employees as a result of the performance by TOWN or CITY of any acts required to be performed by TOWN or CITY, as the case may be, under this Agreement.
- 32. Records Each party hereto shall have the right to audit the books and records of the other pertaining to the matters covered by this Agreement.

- 33. 1961 Agreement From and after the effective date hereof, the 1961 Agreement shall be terminated, suspended, and of no further force or effect.
- 34. General Provisions This writing constitutes the entire Agreement between the parties hereto and no oral modifications may be made. Any and all prior oral agreements between the parties have been incorporated in full into this Agreement. If any provision of this Agreement is held invalid, void or unenforceable by a court of competent jurisdiction, the remainder of the provisions shall remain in full force and effect and shall in no way be affected, impaired or invalidated. This Agreement may be modified only by an instrument signed and executed by duly authorized executives and ratified by respective City Councils of CITY and TOWN.

IN WITNESS WHEREOF, the parties hereto have executed this					
Agreement on the 26th day of March , 1985 .					
•					
	·				
	CITY OF LOS ALTOS				
ATTEST:	A Municipal Corporation,				
•					
	Now Hallehow				
В	Nary Hallshan				
City Clerk	Mayor				

APPROVED AS TO FORM:

Los Altos City Attorney

	CITY	OF	THE	TOWN	OF	LOS	ALTOS	HILLS,
ATTEST:	A Mu	nic:	ipal	Corpo	orat	ion,	•	
				•				

City Clerk

By

Mayor

APPROVED AS TO FORM:

Los Altos Hills City Attorney

### Sec. 5-6.103. Connection charges.

- (a) Los Altos Sewer System.
- (1) Connection charges to connect to the Los Altos Sewer System for property located in the City limits shall be Ninety-Five and no/100ths (\$95.00) Dollars per connection unit.
- (2) Connection charges to connect to the Los Altos Sewer System for property located outside the City limits shall be One Hundred Ninety and no/100ths (\$190.00) Dollars per connection unit unless another rate is specifically agreed upon prior to connection by resolution of the Council.
- (b) Capacity rights. No charge shall be made by the City for connections to the sanitary sewer system where the property has been assessed for, and has paid, or a lien has been established for capacity rights in the system in connection with assessment proceedings conducted by the City. Such charge for capacity rights shall be at least equal to the amount which would otherwise be charged pursuant to this section for each connection unit. Any connections over and above the number charged for the parcel in the assessment proceedings shall be paid, prior to issuance of a permit, in accordance with the then established connection charge.
- (c) Determination of connection units. Connection units shall be determined in accordance with the following schedule:

Type of Connection

Residential

Number of Connection Units 1 per residence, residential unit,

or apartment

All other

1 plus 1 additional unit for each 10 plumbing fixtures or fraction thereof over 10 ("plumbing fixtures" shall be as defined in the Uniform Plumbing Code)

- (d) St. Joseph Sewer System. Connection charges for connections to the St. Joseph Sewer System and tributary sewers covered by reimbursing contracts, including, but not limited to, the Vista Los Altos Sewer System, shall be as follows:
- (1) For each single-family residence connection, Ninety-Five and no/100ths (\$95.00) Dollars;
- (2) For other than residence connections, Two Hundred Fifty and no/100ths (\$250.00) Dollars per acre, or fraction thereof;
- (3) In the event such system is used as a collector by the individual connecting, an additional connection charge of Two and no/100ths (\$2.00) Dollars per lineal foot of frontage shall be made for each connection from property directly fronting on such sewer line extension; provided, however, the minimum charge for each connection with any such property having a frontage of eighty (80') feet or less shall be One Hundred Sixty and no/100ths (\$160.00) Dollars; the maximum charge for each connection with any such property having a frontage greater than eighty (80') feet but less than 200 feet shall be Four Hundred and no/100ths (\$400.00) Dollars; and the charge for each connection with any such property having a frontage of more than 200 feet shall be fixed by negotiation at the time of connection. In the event any system or tributary is used as a trunk rather than as a collector, the only charge shall be Ninety-Five and no/100ths (\$95.00) Dollars for each single-family residence connection or for all others Two Hundred Fifty and no/100ths (\$250.00) Dollars per acre, or fraction thereof.

(§§ 3, 4, Ord. 138, as amended by § 2, Ord. 323, eff. June 24, 1965, and § 1, Ord. 350, eff. April 21, 1966)

### A RESOLUTION OF THE CITY COUNCIL OF THE CITY OF LOS ALITOS ESTABLISHING A SCHEDULE OF SEMER CAPACITY ACQUISITION CHARGES

Exhibit A (25 of 29)

WHEREAS, the City of Los Altos by virtue of Resolution 67-52 has indicated its willingness to accept connections for sewer service from outside its incorporated limits, and

WHEREAS, the City of Los Altos by virtue of Resolution 69-7, a copy of which is hereto attached as Exhibit 'A', established a schedule of capacity acquisition charges for sewer service, and

WHEREAS, said schedule does not specify amounts beyond 1984, and

WHEREAS, the City of Los Altos will continue to accept connections for sewer service from outside its incorporated limits beyond 1984.

NOW, THEREFORE, BE IT HEREBY RESCLVED that, in equity, the following schedule of capacity acquisition charges for the calendar years through 2000 be adopted:

Calendar Year	r 1985	\$ 713.20
	1986	784 .52
	1987	862.97
	1988	949.26
	1989	1,044.19
	1990	1,148.61
	1991	1,263.47
	1992	1,389.82
	1993	1,528.80
•	1994	1,681.68
	1995	1,849.85
	1996	2,034.83
4	1997	2,238.31
	1998	2,462.15
	1999	2,708.36
	2000	2,979.20

I HEREBY CERTIFY that the foregoing Resolution was adopted by the Council of the City of Los Altos at a meeting of said Council held on the 17th day of July, 1984, by the following roll call vote:

AYES: Mayor Kallshian, Councilmen Cullinan, Eng, Verlot,

and Councilwoman Reed

NOES: None

ABSENT: None

Darry Hallshran

### DRAFT 1/7/85

### EXHIBIT "C"

### DETERMINATION OF ANNUAL SEWER CHARGES FOR TOWN OF LOS ALTOS HILLS

The CITY shall prepare an estimate of costs no later than May 15 of each year for the purpose of determining the annual charge for sewer service in TOWN for the following fiscal year (July 1 - June 30). The background for the cost estimation and the proposed Resolution fixing the annual charge shall be submitted to TOWN. CITY shall notify TOWN if no rate adjustment is to occur. When a delay occurs in receiving information from the City of Palo Alto, CITY shall submit the information available and shall furnish the Palo Alto information when received. For purposes of the historical cost data relative to Items 3 and 4, prior service years shall cover the period of April 1 through March 31, and TOWN shall be notified if any changes in these dates are proposed.

This estimate will include the following seven items:

### ITEM 1 - TREATMENT PLANT EXPENSES

Annual Treatment = 300 gal. per day X 365 days X cost of Cost per Unit treatment per gal.\*

\*Cost of treatment per gallon shall be based on estimates prepared by the City of Palo Alto and shall be on the total estimated treatment cost to Los Altos divided by the total estimated flow from the Los Altos service area.

The projected cost per unit shall be adjusted by the difference between the actual and estimated cost per unit for the previous complete fiscal year (for example, in computing the cost for FY 85-86 in May of 1985, the adjustment will be based on the difference between actual and estimated costs for FY 83-84).

### ITEM 2 - TRUNK SEWER MAINTENANCE COSTS

Annual Trunk Maintenance = 300 gal/day X Estimated total Cost per Unit Total Trunk Flow per day annual trunk maintenance cost\*

\*Cost to be estimated by Los Altos City Engineer and identified in each year's operating budget.

### ITEM 3 - COLLECTION SYSTEM MAINTENANCE COSTS

Cost of collection system maintenance in TOWN shall be based on actual services provided.

Cost of Collection System = 1 X Estimated collection
Maintenance per Unit Total No. of Town Units system maintenance cost in TOWN\*

\*Based on hours of service and at an hourly rate including labor, fringe benefits, equipment, materials, and incidental services. The hourly rate shall be determined each year by the Los Altos City Engineer and shall be identified in the CITY's operating budget.

The number of hours of service shall be estimated by averaging the hours of service for the previous three years. In years prior to FY 82-83, the hours of service shall be estimated and from FY 82-83 and beyond, actual time records of hours of service will be used. If in the previous service year the City incurred "outside" costs (i.e. emergency repair work by contractors, sewage backup damages, etc.), the maintenance cost estimate based on hours of service shall be adjusted so as to reimburse the CITY for "outside" costs.

### ITEM 4 - PINE LANE LIFT STATION EXPENSES

Cost of Pine Lane = 1 X through station X cost of maintenance
Lift Station per Total Number Total Units and operation\*
Unit of TOWN units through station

\*Cost to include labor, fringe benefits, equipment, materials, electricity, alarm system costs, an allocation for future equipment replacement, and any other services directly related to the lift station. Labor hours shall be estimated using the average of the previous three years of actual hours of service.

### ITEM 5 - INCIDENTAL COSTS

### Item 5a - Engineering and Supervision

A fee of 7% of Items 1 through 4 shall be included in the annual charge for Engineering and Supervision.

### Item 5b - General Overhead Expenses

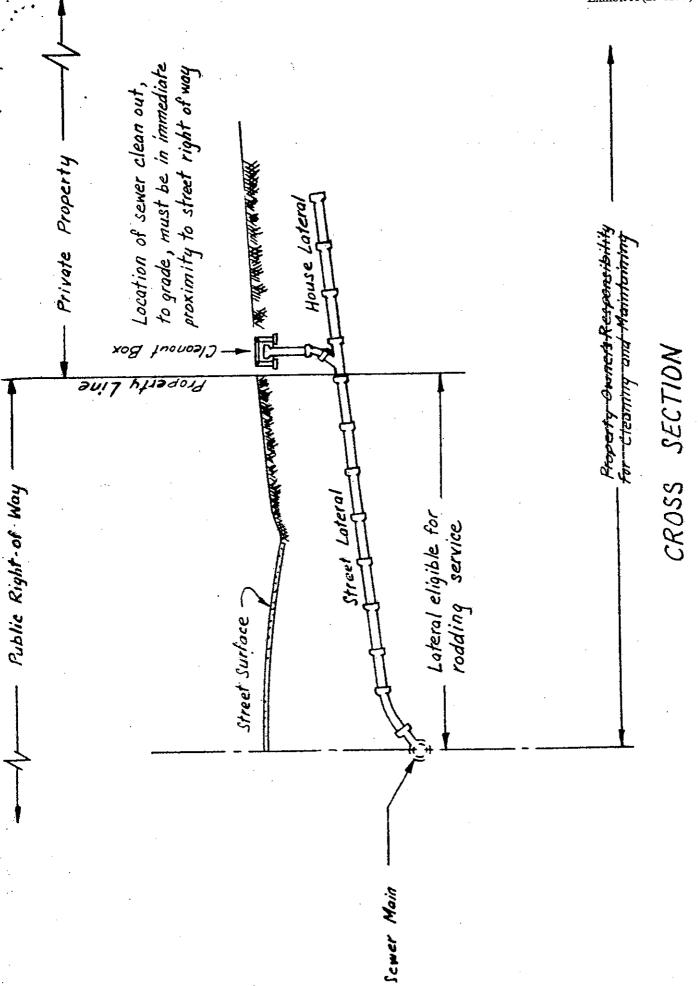
A fee of 8% of Items 1 through 4 shall be included in the annual charge for General Overhead Expenses.

### · ITEM 6 - TOWN'S SEWER RESERVE FUND

The annual sewer service charge shall include a charge for the TOWN's Sewer Reserve Fund at the written request of TOWN. The amount shall be established by TOWN and shall be included by CITY in the annual sewer service charge. CITY may decline to include reserve funds in years in which no rate changes are proposed but in the third consecutive year with no change, CITY shall include funds for reserve if so requested. Funds are to be paid to TOWN by January 31 and May 31 in tax year collected.

### SUMMARY

The total annual sewer service charge per unit for TOWN properties served by CITY shall be the sum of Items 1 through 6.



SEWER LATERAL RODDING SERVICE

exhibit "E

### SEWER AGREEMENT BETWEEN THE CITY OF LOS ALTOS AND THE CITY OF THE TOWN OF LOS ALTOS HILLS

### FIRST AMENDMENT TO AGREEMENT

This is the first amendment to that certain agreement between the City of Los Altos (City) and the City of the Town of Los Altos Hills (Town) entitled SEWER AGREEMENT BETWEEN THE CITY OF LOS ALTOS AND THE CITY OF THE TOWN OF LOS ALTOS HILLS, entered into on March 26, 1985.

The parties agree that:

1. Section 3, <u>Interim Limit on Connections</u>, is amended by adding the following sentence to the end of this section:

Furthermore, nothing in this Agreement obligates Town to provide sewer connections to those who have acquired capacity rights or to those who have not.

2. Section 5d, Ownership of Sewers, is amended in full to read:

The sewer mains and appurtenances thereto, exclusive of laterals serving TOWN residents, that lie within O'Keefe Lane from and including the manhole from 350 feet, more or less, easterly of Dianne Drive to El Monte Avenue, shall vest in and be the property of CITY.

3. Section 10, Sewer Service Charge is amended in full to read:

The annual sewer service charge shall reimburse CITY for its costs incurred in transporting and treating sewage emanating from TOWN and costs associated with maintaining and operating a portion of TOWN's sewer system, Pine Lane Lift Station, O'Keefe Lift Station, and certain shared sewer mains and trunk lines. For the service and use to be provided by the CITY under terms hereof, CITY shall charge an annual sewer service charge to properties within the corporate limits of TOWN in accordance with revised Exhibit "C" attached hereto and incorporated herein by reference. Upon determining the amount of the annual sewer service charge for the next fiscal year, CITY shall notify TOWN in writing no later than April 15th of each year. The CITY may include the annual sewer service charges on the County property tax billings for properties within TOWN by submitting the individual charges directly to the County Tax Collector by CITY only after TOWN has had a reasonable opportunity to review the proposed annual sewer service charge. If the Town has not approved by resolution the amount of the proposed annual sewer service charge by May 15, of any year, CITY may process charges to Tax Collector subject to a mutually agreed upon adjustment to the following year's sewer service charge.

- 4. Section 12, Pine Lane Lift Station is amended in full to read:
- 12. Pine Lane Lift Station and O'Keefe Lift Station All of the costs related to operating the Pine Lane Lift Station and O'Keefe Lift Station shall be shared between CITY and TOWN based on the number of single family residential connections and equivalent single family connections served in each jurisdiction. TOWN's proportionate share shall be included in the annual sewer service charge. In the event that TOWN is eventually able to physically divert its sewage away from the Pine Lane Lift Station, upon such diversion the TOWN's obligation to share in the costs of the lift station shall cease.
- 5. Section 21, Sewer Connection Permits, is amended in full to read:

Before connecting any individual dwelling or other structure in Town to any sewer facility that is or that eventually connects to a City maintained sewer, in addition to any permits required by Town, a City sewer connection permit must first be obtained for said connection from City. In order to obtain a City sewer connection permit, applicants must pay all appropriate fees established by City. In order to obtain any necessary Town permits, applicants must pay all appropriate fees established by Town.

Town shall send quarterly reports of final building inspections, including sewer hook-ups on primary and secondary dwellings, in the geographical area covered by this Agreement, to City to ascertain that all appropriate connections have obtained permits from City.

City sewer permit fees shall be collected in accordance with the Los Altos Municipal Code and this Agreement.

- Exhibit "C", <u>DETERMINATION OF ANNUAL SEWER SERVICE CHARGES FOR</u>
   <u>TOWN OF LOS ALTOS HILLS</u> first paragraph is amended as shown on the revised
   Exhibit C attached hereto.
- 7. Except as amended herein, all terms and conditions of said agreement shall remain in full force and effect.

WHEREFORE the parties have entered into this amendment to agreement on the dates shown below:

### "TOWN"

CITY OF TOWN OF LOS ALTOS HILLS, a municipal corporation.

DATE April 7, 1993

By:

City Manager

City Clerk

"CITY"

CITY OF LOS ALTOS, a municipal corporation.

DATE \_\_\_

By:

City Manager

APPROVED AS TO FORM:

APPROVED AS TO FORM:

Revised January 14, 1993

### EXHIBIT "C"

### DETERMINATION OF ANNUAL SEWER CHARGES FOR TOWN OF LOS ALTOS HILLS

The CITY shall prepare an estimate of costs no later than April 15th of each year for the purpose of determining the annual charge for sewer service in TOWN for the following fiscal year (July 1 - June 30). The background for the cost estimation and the proposed Resolution fixing the annual charge shall be submitted to TOWN. City shall notify TOWN if no rate adjustment is to occur. When a delay occurs in receiving information from the City of Palo Alto, CITY shall submit the information available and shall furnish the Palo Alto information when received. For purposes of the historical cost data relative to Items 3 and 4, prior service years shall cover the period of March 1 through February 28 (or February 29 in leap years), and TOWN shall be notified if any changes in these dates are proposed.

This estimate will include the following seven items:

### **ITEM 1 - TREATMENT PLANT EXPENSES**

Annual Treatment Cost per unit =

300 gallons per day x 365 days x cost of treatment per gallon \*

\* Cost of treatment per gallon shall be based on estimates prepared by the City of Palo Alto and shall be on the total estimated treatment cost to Los Altos divided by the total estimated flow from Los Altos service area.

The projected cost per unit shall be adjusted by the difference between the actual and estimated cost per unit for the previous complete fiscal year (for example, in computing the cost for FY 93-94 in April of 1993, the adjustment will be based on the difference between actual and estimated costs for FY 91-92).

### ITEM 2 - TRUNK SEWER MAINTENANCE COSTS

Annual Trunk Maintenance Cost per Unit =

300 gallons per day x Estimated total annual trunk maintenance cost \*
Total Trunk Flow per day

\* Cost to be estimated by Los Altos City Engineer and identified in each year's operating budget.

### ITEM 3 - COLLECTION SYSTEM MAINTENANCE COSTS

Cost of collection system maintenance in TOWN shall be based on actual services provided.

Cost of Collection System Maintenance per Unit =

### Estimated collection system maintenance cost in TOWN\*

Total Number of Town Units

\* Based on hours of service and at an hourly rate including labor, fringe benefits, equipment, materials, and incidental services. The hourly rate shall be determined each year by the Los Altos City Engineer and shall be identified in the City's operating budget.

The number of hours of service shall be estimated by averaging the hours of service for the previous three years. In years prior to FY 82-83, the hours of service shall be estimated and from FY 82-83 and beyond, actual time records of hours of service will be used. If in the previous service year the City incurred "outside" costs (i.e. emergency repair work by contractors sewage backup damages, etc.), the maintenance cost estimate based on hours of service shall be adjusted so as to reimburse the CITY for "outside" costs.

### **ITEM 4 - LIFT STATION EXPENSES**

Cost of lift station expenses per unit =

TOWN's cost of Pine Lane + TOWN's cost of O'Keefe total number of TOWN units in the Los Altos Basin

### Item 4a - where TOWN's Cost of Pine Lane-Lift Station-per-Unit =

Number of TOWN units using through Pine Lane Lift Station Total number of TOWN units using Pine Lane Lift Station

Estimated annual cost of maintenance and operation\*

x of Pine Lane Lift Station

Total-units-through-station

\* Cost to include labor fringe benefits, equipment, materials, electricity, alarm system costs, an allocation for future equipment replacement, and any other services directly related to the lift station. Labor hours shall be estimated using the average of the previous three years of actual hours of service.

### Item 4b - and TOWN's Cost of O'Keefe-Lift-Station-per-Unit =

Number of TOWN units using through O'Keefe Lift Station x Total number of TOWN-units using O'Keefe Lift Station

Estimated annual cost of maintenance and operation\*
of O'Keefe Lift Station
Total-units through-station

\* Cost to include labor fringe benefits, equipment, materials, electricity, alarm system costs, an allocation for future equipment replacement, and any other services directly related to the lift station. Labor hours shall be estimated using the average of the previous three years of actual hours of service.

### ITEM 5- INCIDENTAL COSTS

### Item 5a - Engineering and Supervision

A fee of 7% of Items 1 through 4 shall be included in the annual charge for Engineering and Supervision.

### Item 5b - General overhead Expenses

A fee of 7 8% of Items 1 through 4 shall be included in the annual charge for General Overhead Expenses

### ITEM 6- TOWN'S SEWER RESERVE FUND

The annual sewer service charge shall include a charge for the TOWN's Sewer Reserve Fund at the written request of TOWN. The amount shall be established by TOWN and shall be included by CITY in the annual sewer service charge. CITY may decline to include reserve funds in years in which no rate changes are proposed but in the third consecutive year with no change, CITY shall include funds for reserve if so requested. Funds are to be paid to TOWN by January 31 and May 31 in tax year collected.

### **SUMMARY**

The total annual sewer service charge per unit for TOWN properties served by CITY shall be the sum of Items 1 through 6.

# TOWN OF LOS ALTOS HILLS

EXHIBIT "C" - TOWN AREA SERVED BY SUMMERHILL AVENUE SEWER MAIN

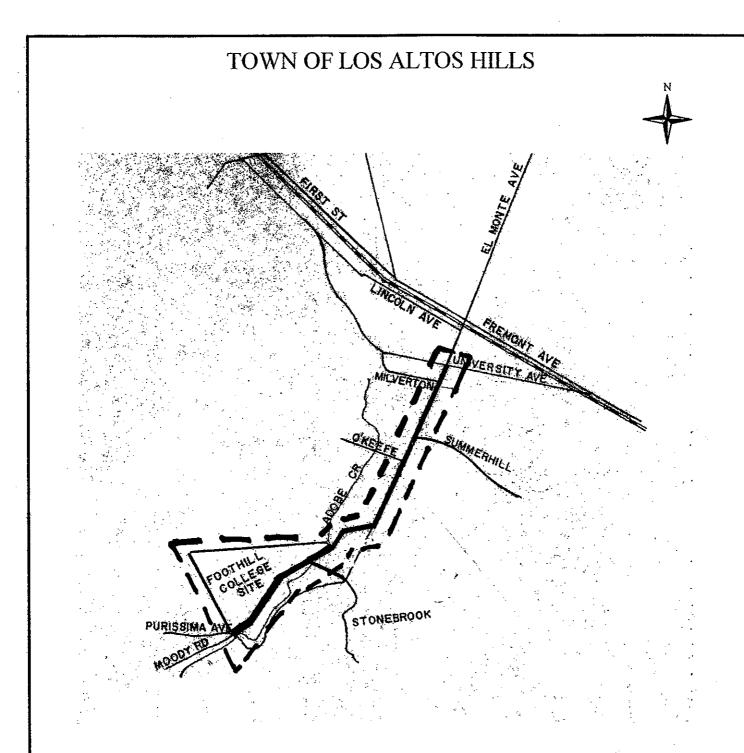


EXHIBIT "D" - TOWN AREA SERVED BY EL MONTE TRUNK SEWER

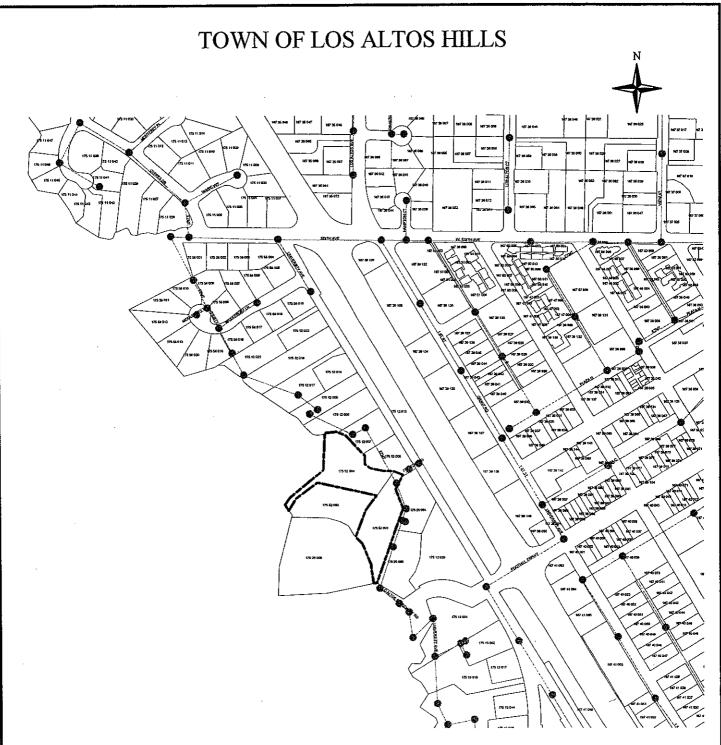


EXHIBIT "E" - TOWN AREA SERVED BY ADOBE CREEK SEWER (SHEET 1 OF 2)



EXHIBIT "E" - TOWN AREA SERVED BY ADOBE CREEK SEWER (SHEET 2 OF 2)

### CITY OF LOS ALTOS





EXHIBIT "F" - CITY AREA SERVED BY O'KEEFE LANE SEWER

## TOWN OF LOS ALTOS HILLS OS ALTOS BA Exhibit "G" - Los Altos Basin Boundaries within the Town of Los Altos Hills

and its Sphere of Influence

### AMENDMENT TO AGREEMENT BETWEEN THE CITY OF LOS ALTOS, CALIFORNIA AND THE TOWN OF LOS ALTOS HILLS FOR TRANSPORTATION, TREATMENT AND DISPOSAL OF SEWAGE

This amendment ("Amendment") by and between the City of Los Altos, California ("CITY") and the Town of Los Altos Hills, California ("TOWN") is dated for references purposes as of July , 2007, with reference to the following facts:

### RECITALS

WHEREAS, on January 26, 2007, CITY and TOWN entered into an agreement entitled "Agreement Between the City of Los Altos, California and The Town of Los Altos Hills for Transportation, Treatment and Disposal of Sewage", ("Agreement"); and

WHEREAS, both parties desire to amend the Agreement in order to clarify the ownership of sewer mains south of Summerhill Avenue; and

NOW THEREFORE, In consideration of the covenants, conditions and promises hereinafter contained, to be kept and performed by the parties hereto, CITY and TOWN hereby agree that the following section of the aforesaid agreement dated January 26, 2007, is amended to read as follows:

### 1. Revision to Section 3

Paragraph (b) (i) of Section 3, "Ownership, Maintenance, and Regulation of Collection Systems", shall be deleted and replaced with the following new paragraph:

"The sewer mains and appurtenances thereto, including mains serving TOWN residents and entering from the TOWN, that lie within Summerhill Avenue and that portion of Magdalena Avenue between Summerhill Avenue and Hillview Avenue shall vest in and be the property of CITY. The location and property served by these sewer mains are shown on Exhibit C.

### 2. <u>General Provisions</u>

- **A.** This Amendment shall be binding upon and inure to the benefit of the parties hereto and their successors and assigns.
- **B.** Except as modified hereby, the terms and provisions of the Agreement shall remain unmodified and in full force and effect.
- C. Capitalized terms not otherwise defined herein shall have the same meaning as set forth in the Agreement.
- D. In case of any conflict between any term or provision of this Amendment and any term of provision of the Agreement, the term or provision of this Amendment shall govern.

- E. This Amendment shall be deemed to be made in, and construed in accordance with, the laws of the State of California. In the event suit is brought by either party hereunder, the Parties agree that venue for such action shall be vested in the state courts of California in the County of Santa Clara or in the United States District court in the Northern District of California.
- F. This Amendment may be executed in one or more counterparts, each of which shall be deemed an original, but all of which when taken together shall constitute one agreement.

IN WITNESS WHEREOF, this Amendment has been executed as of the date set forth above.

CITY OF LOS ALTOS A California municipal corporation	TOWN OF LOS ALTOS HILLS A California municipal corporation
APPROVED AS TO CONTENT:	APPROVED AS TO CONTENT:
Assistant Public Works Director	Public Works Prector
APPROVED AS TO FORM AND LEGALITY:	APPROVED AS TO FORM AND LEGALITY:
City Attorney	City Attorney
AGREED:	AGREED:

City Manager

City Manager



Appendix B – Document 5
Agreement between the City of Los Altos
and Santa Clara County



UrigINA! CONTERET IN CONTERETS FILE

AGREEMENT BETWEEN COUNTY OF SANTA CLARA
- AND CITY OF LOS ALTOS RELATING TO
SEWAGE CULLECTION AND TRUATMENT

THIS IS AN ACRESMENT between the CITY OF LOS ALTOS, a municipal corporation, hereinafter called "City," and the COUNTY OF SANTA CLARA, a political subdivision of the State of California, hereinafter called "County."

- 1. Declaration of Purpose. The public interest and convenience require the acquisition by County of capacity and disposal rights in sewage transmission and treatment facilities of City and the acquisition and installation by County and maintenance and operation by City of sewer mains, manholes, laterals, force mains, pumping stations and appurtenances necessary and convenient for the providing of sewer service within unincorporated territory of the County, and a portion of the City of Los Altos Hills more particularly referred to as the "Los Altos Sanitary Sowers and Capacity Acquisition District," more particularly shown on Exhibit "A" hereto attached and by reference incorporated herein. It is proposed that said capacity rights and sewage collection finilities be acquired and installed by County pursuant to special assussment proceedings under appropriate special assessment and assessment bond acts, and that after such acquisition and installation the providing of sanitary sewerage and sewage disposal service within said territories shall be under the management and control of City.
- 2. Plans and Specifications. Plant and specifications for said sewage collection facilities will be prepared by the County. Said plans and specifications shall be approved by City prior to calling for bids for the construction of any facilities. At least fifteen (15) working days shall be allowed City for said seview. All facilities shall be installed in accordance with the plans and specifications approved by City as bereinabore provided.

- 3. Construction and Acquisition. County shall construct a sewerage system within the areas designated Al through A8 and LAHI, as shown on Exhibit "A." County may add territory to or delete territory from, at its sole discretion, the areas shown on Exhibit "A" or add or delete areas. County shall acquire capacity and disposal rights and a right of service and use in the facilities of City including sewerage collection, outfall, treatment and disposal facilities presently constructed or to be constructed for that portion of the assessment district to be formed which lies within the City's master plan for sanitary sewers.
- 4. Assessment District. The acquisition of rights and the construction of facilities described herein shall be accomplished through an assessment district to be formed by County. In the event the assessment district is not formed, neither County or City shall have any obligations under this agreement. All costs, charges and expenses of County arising under the terms of this agreement shall be paid from funds raised in the assessment proceedings and from no other source.
- 5. City Inspector. City may maintain at all times at its own expense and at no cost to County, an inspector over the work of installation of the said facilities to be installed by County pursuant hereto to see that plans and specifications have been complied with, and County and its engineers shall co-operate with City's inspectors.
- 6. Sewage Treatment by City. City shall accept all sewage emanating from that portion of the assessment district to be formed which lies within City's moster plan for sanitary sewers, and shall provide capacity for said sewage to flow through its system and treatment facilities including all future additions to said system and facilities, or any other facilities used by City, whether owned or constructed by City, for the purpose of transmission, treatment and disposal thereof. All properties connecting to said system and facilities shall comply with all applicable rules and regulations of the City, except as otherwise herein provided.

- 7. Acquisition of Rights of Way. Whenever sanitary sewerage facilities and appurtenances to be convayed hereunder are not installed in dedicated streets or highways, County shall provide or cause to be provided the necessary rights of way and other property necessary to accommodate said work and improvements. All costs and expenses in the acquisition of the rights of way and other property shall be a cost of District.
- 8. Ownership and Maintenance by City. After the construction of the sewerage system described herein has been completed and the facilities have been accepted by County and City, all sanitary sewerage facilities and appurtenances so installed shall become the property of City and part of its system and thereafter City may make extensions therefrom and install laterals thereto at any point or points thereon. They shall be operated, maintained and managed by City as part of such system under the rules and regulations and subject to the rates and charges of City from time to time established, except as hereinafter provided.
- 9. Service Charge. The sewer service charges to be charged by City for properties in the unincorporated areas of the assessment district shall not exceed the amounts set forth in the Schedule of Charges contained in Section 5-7.701 of the Los Altos Municipal Code on July 1, 1967; provided that if said Schedule of Charges is amended to increase the charges for connections within the City limits, the charges for properties in the unincorporated area of the assessment district may be increased but in no event shall these charges exceed twice the amount of the sewer service charges of City for connections within the City limits.
- 10. Connection Charge. After the construction of the sewerage system described herein has been completed and the facilities have been accepted by County and City, City shall permit all properties constituting legal building sites within the areas where sanitary sewers have been provided by County pursuant to this agreement to

connect to said facilities upon payment to City of a connection charge. The connection charge to be charged by City for properties within the said areas shall not exceed the amounts set forth in section 5-6.103 of the Los Altos Municipal Code on April 21, 1966; provided that if said charges are increased for connections within the City limits, the charges for properties in the unincorporated areas may be increased but in no event shall these charges exceed twice the connection charge of City for connections within the City limits.

- 11. Extensions and Connections. All properties within the assessment district to be formed which lie within City's master plan for sanitary sewers shall have the right of service in City's sewer system upon construction of necessary sewage collection facilities. All facilities shall be installed in accordance with plans and specifications approved by City. Any connections or extensions of sewage collection facilities to unincorporated territory outside the boundaries of the assessment district to be formed shall be subject to such terms and conditions as are contained in future agreement between County and City; provided that should any unincorporated territory outside the boundary of said assessment district be annexed to City the connection to said facilities shall be under the sole control of City.
- 12. Capacity Acquisition Charge. The capacity acquisition charge of City to be assessed against all the properties within the boundaries of the assessment district to be formed is \$827,000.00 as shown in Exhibit "B" hereto. Said capacity acquisition charge includes all fees, charges, costs, or expenses for the acquisition of the rights of service for transmission, treatment and disposal of sewage emanating from that portion of the assessment district to be formed which lies within City's master plan for sanitary sewers whether said transmission, treatment, or disposal facilities

are owned or constructed by City. This capacity acquisition charge shall be the total charge, except the connection and service charge set forth herein, imposed by City for transmission, treatment or disposal facilities presently in existence or to be constructed prior to June 30, 1984 to serve City.

13. Adjustment of Charges of City. If said proposed assessment district or any portion thereof is formed with boundaries varying from those shown on Exhibit "A," the total capacity acquisition charges specified in paragraph 12 herein shall be adjusted to reflect such increase or decrease in area. Said adjustment shall be based on a factor representing the ratio that the master plan population in the revised district bears to the master plan population within said district as shown on Exhibit "A." Said master plan population shall be based on the population density shown in the City's master plan for sanitary sewers prepared by Brown and Caldwell dated October 1965.

If the boundaries of the district are varied in such a manner that the adjustment of the capacity acquisition charge specified in paragraph 12 reduces said charge for the unincorporated territory of district by five (5%) percent or more, City shall have no obligations under this agreement.

- 14. Time of Payment. Payment of fifty (50%) percent of the capacity acquisition charge specified in paragraph 12 shall be made within 30 days of billing by City following formation of the assessment district and receipt of funds by County from the sale of bonds of the assessment district. The remainder of the capacity acquisition charge shall be paid upon acceptance by City of fifty (50%) percent of the sewerage system constructed by County as described herein.
- 15. District Boundaries. District boundaries shall be as shown on Exhibit "A" or as bereafter amended pursuant to the provisions of this agreement. County will not assess or provide connections for any properties that are within the City limits of Los Altos, prior to formation of the assessment district. Inclusion of properties within

the City limits of Los Alfos Rills shall be contingent upon the granting of extraterritorial jurisdiction by said City. In the event extraterritorial jurisdiction is not granted by Los Altos Hills, the area shall be deleted from the district in accordance with the terms of this agreement.

- 16. Existing Connections. City shall grant credit for properties presently connected to the City's sewer system. Credits shall be such that the total sewer charges to said properties by the City and the County will not exceed the charges that would have applied if they did not have existing connections.
- 17. Service by Gravity System. In the event any properties within district boundaries are not assessed because they cannot be served by a gravity system at a reasonable cost as determined by the County, the charges by City shall be reduced in the same manner as provided in paragraph 13.
- 18. Required Connections. County agrees to assess connection charges or to require the connection of all buildings within those portions of the areas designated Al through A8 and LAHI which are under County jurisdiction and are inhabited or used by human beings within 180 days after the construction of the sewerage system described herein has been completed and the facilities accepted by County and City, if the buildings to be served are within 100 feet of the system, in accordance with section 5009 of the Health and Safety Code. County shall pay all connection charges collected to City within 30 days of receipt.
- 19. Specifications for Connections. Sever connections and facilities of individual properties from the property line to the sewage collection facilities shall be constructed and installed in accordance with standard specifications of City. City agrees that it will not charge any fees other than those specified in paragraphs 9 and 10 hereof. County agrees to issue no plumbing permits until such time as all connection charges for the building site have been paid. County further agrees that City may at its own expense and

at no cost to County inspect same and that it will co-operate with City in making said inspections.

- 20. Prosecution of Work. Upon execution of this contract, the County shall proceed with the necessary work for formation of an assessment district.
- 21. Federal Aid. In the event City receives federal aid for transmission, treatment or disposal facilities or planning thereof, the property owners within the boundaries of the assessment district shall be given pro rata credit for such aid in the form of reduced assessments, reduced service charges, reduced connection charges, direct payment or any combination thereof as determined by City. Full payment or credit to the appropriate person or firm shall be made within thirty-six (36) months from the date City receives said aid.
- 22. Term. This agreement shall continue indefinitely, provided, however, that it shall automatically terminate upon annexation to the City of all unincorporated areas herein affected.

IN WITNESS WHEREOF, the parties hereto have executed this agreement as of \_\_\_\_\_\_\_.

/s/ R. A. Mehrkens
Chairman of the Board of Supervisors of the
County of Santa Clara, State of California.

ATTEST:

/s/ Jean Pullan
Clerk of the Board of Supervisors
County of Santa Clara, State of
California.

City of Los Altos

By Undry H. Fisher

Title Mayor of the City of Los Altos

RTO: 1g 8/5/68

#### SANTA CLARA COUNTY - LOS ALTOS SANITARY SEWER AGREEMENT, AUGUST 1968

#### CAPACITY ACCUISITION CHARGE

	ESTIMATED 1967 VALUE	# PARTICI CITY & LAH	PATION COUNTY	DISTRIET CITY & L.E.			
asting Los Altos Sewer Plant	\$ 542,940	80%	20%	\$434,350	\$108,5		
orde Main & Outfall	84,660	80%	20%	67,730	16,9		
lan Antonio Interceptor Sewer	372,030	80%	20%	297,620	74,4		
1 Camino Interceptor Sewer	79,280	75%	25%	59,460	19,8:		
Camino Trunk Sewer	104,970	. 72%	28%	75,580	29,3		
dditional Primary Plant Capacty & Secondary Treatment	1,047,850	80%	20%	838,280	209,5		
Versizing Springer Trunk Sewer 355,0							
					813,7:		
Reduction of 13.19% for units omitted from District 107,3							
					705,38		
Reimbursement of portion of Expressway sewer deposit 24,32							
County share, based on 3074 units							
æ Reduced Co	ounty share	based on 297	9 units	• • • • • • • • • • • • •	708,10		
	Los Altos	Hills - 50	0 units		118,85		
				•	\$826,95		
In paragra	iph 12 of Ag	reement, rou	nded to		\$827,00		

#### OTES:

Based on estimated future populations
Less 95 units annexed to Los Altos

7: -c: : -: 2

#### COUNTY AREAS RETAINED IN DISTRICT

A-1 A-2 1227 A-3 A = +A-5 71 A-6 53 A-7 174 A-8 140 E 285 C 189 D 299 36 Ē H 52 G 131 H 290 I \_\_32 TOTAL 2979 Units

#### AREAS IN LOS ALTOS HILLS

LAH - 1 158 /
LAH - 2 314

LAH - 3 28

TOTAL 500 Units

Ί.

Sheet 2 of 2

Senta Clara County - Lou Albos Sentary Sever Agreement August 1930



# Appendix C Operation and Maintenance Program Element Supporting Documents

#### **Appendix C: Operation and Maintenance Program Element Supporting Documents**

### **Appendix C Documents**

- 1. Agendas and minutes from City Council meetings adopting the 2012 Sewer Master Plan Update
- 2. Sewer section of the City's Capital Improvement Program
- 3. Focused cleaning schedules
- 4. Equipment inventory
- 5. PG&E Safety Tips brochure

Appendix C – Document 1
Agendas and minutes from City Council meetings
adopting the 2012 Sewer Master Plan Update





DATE: February 26, 2013

AGENDA ITEM #4

**TO**: City Council

**FROM**: Larry Lind, Senior Engineer

**SUBJECT**: Sanitary Sewer Master Plan Update, Project 11-17

#### **RECOMMENDATION:**

Approve the updated Sanitary Sewer Master Plan

#### **SUMMARY**:

#### **Estimated Fiscal Impact**:

Amount: None

**Budgeted**: Not Applicable

Public Hearing Notice: Not applicable

Previous Council Consideration: January 11, 2011; March 13, 2012; and February 12, 2013

CEQA Status: Not applicable

#### **Attachments:**

1. Final Sanitary Sewer Master Plan (w/o Appendix) dated February 2013

#### BACKGROUND

The Sanitary Sewer Master Plan (Plan) for the City of Los Altos sanitary sewer system was completed and adopted in 2005. The Plan provided the City a long-range comprehensive plan to guide the upgrade, expansion and rehabilitation of the City's sewer system. There have been some substantial changes and new information since completion of the original report.

#### **DISCUSSION**

On January 11, 2011, Council awarded a contract to Brown and Caldwell to prepare an update of this Plan. This effort included a thorough review of the Plan and incorporated updates as required. Council study sessions were held on March 13, 2012 and February 12, 2013 at which time the findings of the system review were presented and comments received from the Council. These comments have been incorporated into the attached final document as noted below:

- Page x Alphabetized abbreviations
- Page 1-9 Corrected the date of the WDR to 2013 from 2012
- Page 2-1 Clarified what was meant about "didn't link"
- Page 3-9 Table 3-4 has been revised such that the useful life matches the replacement date
- Page 5-2 Added "RAWS" to the glossary
- Page 5-9 Changed "El Retiro" to read "El Retiro San Inigo (Jesuit Retreat Center)"
- Page 6-5 Provided the correct name for Foothill Crossing Shopping Center
- Page 7-3 Updated the status of projects 10-14, 11-14 and 11-15.
- Page 7-15 The headings for the second column from the right side Table 7-3 has been clarified

Appendix K Table 4 column widths have been revised to show all the numbers

The 2005 Sanitary Sewer Master Plan and the 2013 updated Plan are references used to develop annual capital projects and budget requests. The estimated costs for capital project and operation and maintenance expenses reflect historic trends but require annual refinement as budgets and projects develop. Over time, the Sewer Enterprise Fund requires balanced revenue and expenditures while maintaining adequate reserves.

With approval of the updated Plan, the two-year budget and the five-year sewer capital improvement projects will need to be reviewed starting with FY 2013/14 and revised accordingly.

#### FISCAL IMPACT

None

#### **PUBLIC CONTACT**

Posting of the meeting agenda serves as notice to the general public.

## FINAL

## Sanitary Sewer Master Plan Update

Prepared for City of Los Altos Los Altos, California February 2013



Petn Bellons

Peter Bellows, PE, Brown and Caldwell Engineer in Responsible Charge California, License No. C 34337

## MINUTES OF THE REGULAR MEETING OF THE CITY COUNCIL OF THE CITY OF LOS ALTOS, HELD ON TUESDAY, FEBRUARY 26, 2013, BEGINNING AT 7:00 P.M. AT LOS ALTOS CITY HALL, ONE NORTH SAN ANTONIO ROAD, LOS ALTOS, CALIFORNIA

#### **ESTABLISH QUORUM**

PRESENT: Mayor Fishpaw, Mayor Pro Tem Satterlee, Councilmembers Bruins, Carpenter

and Pepper

ABSENT: None

#### PLEDGE OF ALLEGIANCE

Brownie Troop 61023 led the Pledge of Allegiance to the flag.

#### **CLOSED SESSION ANNOUNCEMENT**

1. <u>Conference with Legal Counsel – Anticipated Litigation</u>
Pursuant to Government Code Section 54956.9(b) – One case

2. <u>Public Employment: City Attorney and City Manager Performance Reviews and Labor Negotiations</u>

Pursuant to Government Code Sections 54957 and 54957.6

Mayor Fishpaw reported that no action was taken in the closed session meeting.

#### CHANGES TO THE ORDER OF THE AGENDA

There were no changes to the order of the agenda.

#### **PUBLIC COMMENTS**

Los Altos Hills residents Bill Almon and Gary Waldeck, and Dennis Acha of Breathe California spoke regarding the Lehigh Cement Quarry and provided an update on research done regarding the quarry.

Michael McTighe, representing GreenTown Los Altos, presented an update on GreenTown Los Altos' Walk or Wheel program.

Los Altos resident Darwin Poulos expressed concerns regarding the placement of two electric vehicle charging stations in the parking lot near the Main Library.

#### CONSENT CALENDAR

Action: Upon a motion by Councilmember Carpenter, seconded by Mayor Pro Tem Satterlee, the Council unanimously approved the Consent Calendar, as follows:

#### 1. Council Minutes

Approved the minutes of the February 12, 2013 study session and regular meeting.

#### 2. <u>Committee reappointments</u>

Reappointed Edward Infante to a 1<sup>st</sup> Term and Paul Nyberg to a 2<sup>nd</sup> Term expiring in February 2017 on the Los Altos-Los Altos Hills Joint Community Volunteer Service Awards Committee.

#### 3. Annual Sewer Root Foaming, Project 13-05

Awarded a contract for the Annual Sewer Root Foaming, Project 13-05 to Duke's Root Control, Inc. in the amount of \$175,955 and authorized the City Manager to execute the contract on behalf of the City.

#### 4. <u>Sanitary Sewer Master Plan, Update, Project 11-17</u>

Approved the updated Sanitary Sewer Master Plan.

#### 5. South Sewer Main Replacement – Phase I, Project 10-14

Adopted Resolution No. 2013-03, accepting completion of the South Sewer Main Replacement – Phase I, Project 10-14 and authorized the Public Works Director to record a Notice of Completion as required by law.

#### 6. <u>Sanitary Sewer Service Charge</u>

Authorized the City Manager to execute an agreement with Harris & Associates to calculate sewer service charges for parcels in the Los Altos service area and perform other actions necessary to prepare the tax roll for FY 2013/14.

#### 7. Annual ADA Improvements (Rancho Shopping Center), Project 11-07

Awarded the base bid for the Annual ADA Improvements (Rancho Shopping Center), Project 11-07 to Golden Bay Construction in the amount of \$150,521 and authorized the City Manager to execute a contract on behalf of the City.

#### **DISCUSSION ITEMS**

#### 8. <u>Commission appointments</u>

<u>Action</u>: Upon a motion by Councilmember Carpenter, seconded by Councilmember Bruins, the Council unanimously appointed Lei Yuan to a 1<sup>st</sup> Term on the Environmental Commission expiring February 2017.

<u>Action</u>: Upon a motion by Councilmember Carpenter, seconded by Councilmember Bruins, the Council unanimously appointed Bob Mabe to a 1<sup>st</sup> Term on the Historical Commission expiring February 2017.

<u>Action</u>: Upon a motion by Councilmember Carpenter, seconded by Councilmember Pepper, the Council unanimously appointed Carol Clarke and Enid Davis to 1<sup>st</sup> Terms on the Library Commission expiring February 2017.

<u>Action</u>: Upon a motion by Councilmember Carpenter, seconded by Councilmember Bruins, the Council unanimously appointed Bill James, Jamie Lucia and Jack Tooley to 1<sup>st</sup> Terms on the Parks and Recreation Commission expiring February 2017.

Action: Upon a motion by Councilmember Carpenter, seconded by Councilmember Pepper, the Council unanimously appointed Paula Rini to a 1<sup>st</sup> Term on the Public Arts Commission expiring February 2017.

Action: Upon a motion by Councilmember Carpenter, seconded by Councilmember Pepper, the Council unanimously appointed Ashish Mathur to a 1<sup>st</sup> Term on the Senior Commission expiring February 2017.

<u>Action</u>: Upon a motion by Councilmember Carpenter, seconded by Councilmember Bruins, the Council unanimously appointed May Chen to a 1<sup>st</sup> Term on the Joint Community Volunteer Service Awards Committee expiring February 2017.

#### 9. <u>Single-Use Bags and Polystyrene Food Containers</u>

Public Works Director Gustafson presented the report and Senior Engineer Lind and San Mateo County Environmental Health Director Dean Peterson answered Council questions. Several Council members expressed concerns regarding appropriating funds for implementation of the proposed ordinances.

#### **Public Comments:**

Michael McTighe, representing GreenTown Los Altos; Nancy Dunaway, representing Los Altos Village Association; and Julie Rose, representing Los Altos Chamber of Commerce, supported the proposed Resolution and Ordinance and encouraged a later implementation date.

Michael Barnes, representing GreenTown Los Altos, supported the proposed Resolution and Ordinance

Action: Upon a motion by Councilmember Pepper, seconded by Councilmember Bruins, the Council unanimously adopted Resolution No. 2013-04, determining the program Environmental Impact Report prepared by the County of San Mateo for the reusable bag Ordinance to be found adequate for the City of Los Altos and adopting the California Environmental Quality Act findings of fact for addition of Chapter 6.40 of the Los Altos City Code regarding reusable bags.

Action: Upon a motion by Councilmember Pepper, seconded by Mayor Pro Tem Satterlee, the Council unanimously introduced and waived further reading of Ordinance No. 2013-390, adding Chapter 6.40 – Reusable Bags to the Los Altos Municipal Code, with the following changes: A)

modify section 6.40.020.E to read more clearly; B) modify section 6.40.050 – Administrative penalty; and C) set an implementation date of July 4, 2013.

At the suggestion of Councilmember Pepper, the Council directed staff to develop a plan for outreach related to the Ordinance, with the input from GreenTown Los Altos, Los Altos Village Association, Los Altos Chamber of Commerce and representatives from the business districts within the City.

At the suggestion of Mayor Pro Tem Satterlee, the Council directed staff to explore removing the exemption for nonprofit charitable reusers at a future date.

Mayor Fishpaw called for a recess at 9:00 p.m. The meeting resumed at 9:07 p.m.

#### 10. Library Management Options Task Force

Councilmember Carpenter presented the report and expressed support for the formation of the Task Force.

<u>Action</u>: Upon a motion by Mayor Pro Tem Satterlee, seconded by Councilmember Bruins, the Council did not ratify the membership of the Library Management Options Task Force by a 4-1 vote, with Councilmember Carpenter dissenting.

#### 11. Fiscal Year 2012/13 Mid-Year Operating Budget Review

Finance Director Morreale presented the report.

Action: Upon a motion by Councilmember Carpenter, seconded by Councilmember Pepper, the Council accepted the Mid-Year Financial Report.

Action: Upon a motion by Councilmember Carpenter, seconded by Councilmember Pepper, the Council unanimously approved the recommended fund transfers.

<u>Action</u>: Upon a motion by Councilmember Carpenter, seconded by Councilmember Pepper, the Council unanimously approved and appropriated the recommended budget adjustments.

#### 12. Fiscal Year 2012/13 Mid-Year Capital Improvement Program (CIP) Status Update

Finance Director Morreale presented the report.

At the request of Mayor Pro Tem Satterlee, the Council directed the Parks and Recreation Commission to prioritize two funded, on-hold projects among their recommendations on the CIP.

#### INFORMATIONAL ITEM

#### 13. <u>Santa Clara Valley Urban Runoff Pollution Prevention Program</u>

Public Works Director Gustafson presented the report.

## COUNCIL AND STAFF REPORTS AND DIRECTIONS ON FUTURE AGENDA ITEMS

#### Council Reports

Councilmember Carpenter announced that applications for the Youth Commission are due April 5, 2013 with interviews tentatively scheduled for April 16, 2013. She further announced the following meetings: the Council Personnel Committee on March 5, 2013 and the Santa Clara Valley Water Commission on March 6, 2013.

Councilmember Pepper announced she will attend the following meetings: the Lower Peninsula Flood Protection and Watershed Advisory Committee on February 27, 2013, the Santa Clara County Recycling and Waste Recovery Commission on February 27, 2013 and the Santa Clara County Library District JPA Board on February 28, 2013.

Councilmember Bruins reported that discussions continue with the Fallen Leaf neighborhood regarding the Stevens Creek Trail.

Mayor Fishpaw announced a meeting of the City/Schools Issues Standing Committee on February 27, 2013. He further reported he attended a meeting of the County Housing and Community Development Advisory Committee the week of February 18, 2013.

#### Direction on future agenda items

At the request of Mayor Pro Tem Satterlee, the Council requested investigating a joint meeting with the Los Altos Hills Town Council to be held during the summer.

At the request of Mayor Pro Tem Satterlee, the Council requested investigating a joint meeting with the Mountain View City Council.

Councilmember Carpenter and Mayor Fishpaw requested a future agenda item to discuss taking a position regarding the need of a Los Altos School District school within the City limits of Mountain View.

#### **ADJOURNMENT**

Mayor Fishpaw adjourned the meeting at 10:11 p.m.	
	Jarrett Fishpaw, MAYOR
Jon Maginot, CITY CLERK	

Appendix C - Document 2
Sewer section of the City's Capital
Improvement Program





## FY 2013/14 to 2017/18



## FY 2013/14 - 2017/18

## **Table of Contents**

#### **OVERVIEW**

Guide to the five-year CIP

CIP revenue sources

Glossary of terms

#### **SUMMARIES & PROJECTIONS**

Fund balance projections

Project by category & year

Project by category

Projects by funding source

**Funded Projects** 

Projects - all years

Unscheduled & Unfunded projects

#### **CAPITAL PROJECTS**

#### **Civic Facilities**

Buildings

Parks/Trails

**Parking Lots** 

#### **Community Development**

General

Infrastructure

**Technology** 

#### **Transportation**

Pedestrian/Bicycle Safety

Streets/Roadways

#### **Wastewater Systems**

Sewer

Storm

## Guide to the five-year CIP

#### Introduction

The Capital Improvement Program (CIP) projects the City's capital investments over a five-year term. It is both a fiscal and strategic device that allows for the planning, scoping, prioritization and monitoring of all capital projects. The document quantifies and defines costs, funding sources, departmental responsibilities, project phases and timing. Each year the CIP is reviewed and updated as part of the City-wide financial planning and goal-setting process. It sets a foundation for long-term planning and preparation. It is also valuable as a community outreach and communications tool as it speaks to major tax dollar investments that are placed in direct and very visible City-wide infrastructure improvements. Such projects involve larger dollar expenditures that normally have long useful life cycles.

The CIP includes five years of projected capital needs, the first year of which will be appropriated within the annual budget process. Dollars in the first year of the five-year CIP will be authorized for spending in the project planning, bidding and awarding processes. The remaining four years of the CIP serve as a proposed financial plan subject to annual review.

#### **How this Document is Organized**

The CIP is broken down into three major sections. **The first section is a high level overview** that describes projects from a variety of informational perspectives. In this section, projects are presented by year, by category and by funding source. Each project has been assigned a categorical priority designed to support the City's overall goals. In doing so, capital projects have been assigned one of the four following priority classifications:

- Health & Safety
- Asset Preservation
- Efficiencies/Cost Savings
- Quality of Life

## Guide to the five-year CIP

The second section provides detailed descriptions for each capital project by improvement area or category. These categories are designed to emphasize the particular infrastructure needs of Los Altos, as noted below:

**Civic Facilities:** Includes general upkeep, repair and replacement of parks, buildings and associated infrastructure and amenities in support of the wide variety of services the City provides to the community.

64



**Community Development:** Includes general infrastructure, civic planning, technology enhancements and facilities of a general service nature. Examples include bridges, lighting and median landscaping, technology, communications, master plan and special project studies.

**Transportation:** Includes roadway enhancements and improvements geared towards pedestrian and bicycle safety, and efficient traffic flow. Upgrade and maintenance is a core part of this category, as well as signal lighting, street striping, traffic calming measures and intersection improvements

**Wastewater Systems:** Includes improvements to maintain and improve essential sewer and storm water systems vital in the preservation of health and safety. This is a highly regulated and environmentally-sensitive area and exists in a self-sustaining fee-based model.

## Guide to the five-year CIP

Each of the project descriptions within the various service areas display projected costs for each of the next five years, the appropriated cost for FY 2013/14, planned costs for the following four years, a brief description of each project, the identified area of priority/benefit and a brief commentary of the status of ongoing and current expenditures. For projects where the operational cost impact is known, this information is also included in the description. Inflationary factors are also included where appropriate.

In this first year of implementation of the new format, individual project descriptions have focused on the newly proposed projects while legacy active projects are primarily presented on a summary status listing. As this document evolves, all active and proposed projects will be developed into individual five-year project formats.

#### Other key documents included are:

- Revenue source definitions
- A listing of Unscheduled and Unfunded Projects
- A Glossary of terms

The Capital Improvement Program is an invaluable component of the City's efforts to provide a safe, healthy and attractive community.

#### **Health & Safety**

**Transportation Improvements** 

Streets and Roadways

**Pedestrian Improvements** 

**Wastewater Systems** 

**Public Safety Communications** 

#### **Ensuring Quality of Life**

Community Development

Technology & Infrastructure

**Community Planning** 

Civic Facilities

Recreation/Parks/Trails **Municipal Facilities** 

Parking Lots/Building/Planning

#### **Asset Preservation**

**Road Resurfacing** Slurry Seal

**Facility Maintenance** 

#### Efficiency

Technology Geographic mapping Long-term planning

## Operating & CIP Budgets

### **CIP Revenue Sources**

#### How CIP projects are financed

When it comes to CIP projects, many cities like Los Altos, have had to develop a series of internal and external funding mechanisms. This is because local government resources are limited in nature. Many funding sources are restricted in use and subject to discretionary State subventions. Furthermore, local government revenues are highly sensitive to economic movement and prospects for increases are few and far between. As a result, Los Altos has funded a core percentage of general service improvements from its General Fund placing such resources in direct competition with operational needs.

Wherever possible, the City seeks out external funding sources. These sources, which are restricted to specific application areas, are defined below:

#### RESTRICTED REVENUE FUNDS:

#### **Roadways and Traffic**

**Gas Tax** – Financing is provided by the City's share of the State tax on gasoline, which can only be used for the research, planning, construction, improvement, maintenance, and operation of public streets and highways or public mass transit corridors.

**Transportation Grants** – Grant funding from State and Federal sources that can only be used for transportation improvement projects in the City's rights-of-way. Grants of this type in the Silicon Valley have originated from such agencies as the Valley Transit Authority, Federal Stimulus Funds, and the Metropolitan Transportation Commission, among others.

## Operating & CIP Budgets

## **CIP Revenue Sources**

**Traffic Impact Fees** - Developer fees in the form of Traffic Impact Fees (TIF) can assist in the area of traffic capacity and flow. TIF funds are generated through the increase in residential housing living units and can be applied to traffic impacts with a focus on enhancing traffic flow and calming measures. Such fees are designed to have developers contribute towards the impact of growth in the local jurisdiction.

**State Traffic Development Act Funds** - The Transportation Development Act (TDA) provides two major sources of funding for public transportation: the Local Transportation Fund (LTF) and the State Transit Assistance fund (STA). These funds are for the development and support of public transportation needs that exist in California and are allocated to areas of each County based on population, taxable sales and transit performance. The allocation of these funds is discretionary at the State level.

#### **Community Facilities**

**Park-In-Lieu Fees** - Funding for open space and parks and recreation facilities can be derived from State and Federal grants and/or mostly developer fees. Developer fees in this area, referred to as Park-in-lieu Fees (PIL), are generated based on the growth in the number housing units and can be applied to the acquisition, design, construction or repair of parks and recreation properties and facilities.

#### **ENTERPRISE FUNDS**

**Wastewater** - Funding from the services rendered on a user surcharge basis to residents and businesses located in Los Altos and municipal service charges to Los Altos Hills for their pass-through use of the City's system. These revenues also support operation and maintenance of utility systems. The capital portion is used for underground pipelines, diversion systems, pump stations and distribution channels. CIP project costs in this area are supported by a multi-year Master Plan for this substantial utility system.

Although the City also maintains storm water systems, those utility costs are not fee-based funded at this time and rely on General Fund transfers.

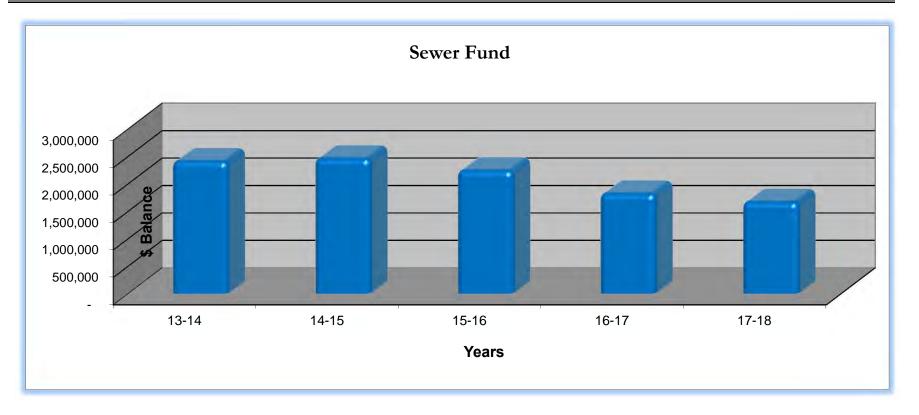
## Project Summary Schedules



# City of Los Altos

# Five-Year CIP - Fund Balance Projections FY 2013/14 to 2017/18

Sewer Fund	2013/14	2014/15	2015/16	2016/17	2017/18
Projected Beginning Balance	2,200,000	2,414,543	2,466,413	2,246,369	1,825,388
Less - Prior Year Active Projects	-	-	-	-	-
Net Income (adjusted for 2013 Rate Study)	2,032,873	1,736,058	1,403,126	1,547,224	1,748,394
Sewer Fund Project Plan	(1,818,330)	(1,684,188)	(1,623,170)	(1,968,205)	(1,900,333)
Projected Ending Balance	2,414,543	2,466,413	2,246,369	1,825,388	1,673,449



71 Adopted 06/25/2013

2013/14 CIP - Projects by Category and Year												
				Traffic	Park-In-							
Project	Proj #	CIP	Sewer	Impact Fee	Lieu	Gas Tax	SR2S TD	A	CDBG	GRANTS	OTHER	TOTAL
Civic Facilities - Parks/Trails												
Covington Class I Pathway/Design	CF-01005	75,000										75,000
Redwood Grove Bank Stabilization (subject to grant funding)	CF-01001	-			282,000					90,000		372,000
Civic Facilities - Buildings												-
Civic Center Redevelopment	CF-01002	200,000										200,000
Civic Facilities Capital Recovery Projects	CF-01003	175,000										175,000
Halsey House Rennovation/Replacement Study (Grant Funded)	CF-01004										25,000	25,000
Community Development - General												-
Housing Element Update	CD-01001	82,500										82,500
Commercial Wayfinding Sign Program	CD-01002	165,000										165,000
Public Art Projects	CD-01003	10,000										10,000
Transportation - Streets/Roadways												-
Street Resurfacing	TS-01001	50,000				425,000						475,000
First Street Resurfacing (previously part of street resurfacing)	TS-01002	300,000										300,000
Street Striping	TS-01003					75,000						75,000
First Street South Plan Line	TS-01011	50,000										50,000
Transportation - Pedestrian/Bicycle Safety												-
Concrete Repair	TS-01005	200,000					■ CIP					200,000
Traffic Sign Replacement	TS-01006	25,000					■ Sewer					25,000
ADA Accessibility	TS-01008						■ Traffic Impact Fe	۵۵	60,000			60,000
Wastewater Systems - Sewers												-
Repair Maintenance Problem Areas	WW-01001		599,302	2			■ Park-In-Lieu					599,302
Structural Reach Replacement PCR (a)	WW-01002		540,741				■ Gas Tax					540,741
Root Foaming	WW-01003		212,180	)   '			■ SR2S					212,180
South Sewer Replacement	WW-01004		214,514	ļ			■ TDA					214,514
CIPP Corrosion Rehabilitation	WW-01005		145,502	2			■ CDBG					145,502
Fats, Oils and Grease (FOG) Program	WW-01006		53,045	5								53,045
Geographic Information Systems (GIS) Update	WW-01008		53,045	;								53,045
TOTAL		\$1,332,500	\$1,818,33	0 \$0	\$282,000	\$500,000	\$0	\$0	\$60,000	\$90,000	\$25,000	\$4,107,830

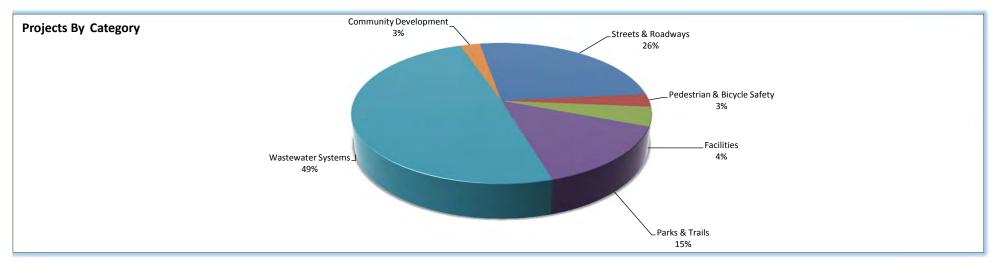
	201	4/15 CI	P - Pro	jects by (	Categor	y and Ye	ar				
				Traffic	Park-In-						
Project		CIP	Sewer	Impact Fee	Lieu	Gas Tax	SR2S TDA	CDBG	GRANTS	OTHER	TOTAL
Civic Facilities - Parks & Trails											
Miramonte Avenue Path	CF-01006	331,200					1,324	<b>1,</b> 800			1,656,000
Covington Class I Pathway/Construction	CF-01005	201,000									201,000
Civic Facilities - Buildings											
Civic Facilities Capital Recovery Projects	CF-01003	100,000									100,000
Community Development - General											-
Special Projects and Studies	CD-01004	50,000									50,000
Transportation - Streets/Roadways											-
Street Resurfacing	TS-01001	100,000				375,000					475,000
Street Slurry Seal	TS-01004	125,000									125,000
Street Striping	TS-01003					75,000					75,000
City Alley Resurfacing	TS-01009					195,000					195,000
Transportation - Pedestrian/Bicycle Safety											-
Transportation Enhancements	TS-01013	25,000									25,000
Concrete Repair	TS-01005	200,000									200,000
Traffic Sign Replacement	TS-01006	25,000									25,000
Grant Road Bicycle Lane	TS-01012	65,000					■ CIP				65,000
ADA Accessibility	TS-01008						■ Sewer	60,00	00		60,000
Wastewater Systems - Sewers							■ Traffic Impact	ee			-
Repair Maintenance Problem Areas	WW-01001		417,280				■ Park-In-Lieu				417,280
Structural Reach Replacement PCR (a)	WW-01002		556,963								556,963
Root Foaming	WW-01003		227,507				■ Gas Tax				227,507
South Sewer Replacement	WW-01004		333,226				■ SR2S				333,226
CIPP Corrosion Rehabilitation	WW-01005		18,085				■TDA				18,085
Fats, Oils and Grease (FOG) Program	WW-01006		54,636				■ CDBG				54,636
Geographic Information Systems (GIS) Update	WW-01008		54,636				■ GRANTS				54,636
Sewer System Management Plan Update			21,855								21,855
TOTAL		\$1,222,200	\$1,684,188	3 \$0	\$0	\$645,000	\$0 \$1,32	4,800 \$60,0	00 \$0	)	\$4,936,188

	201	5/16 CI	P - Proje	ects by (	Categor	y and Yea	ar					
			<i>'</i>	Traffic	Park-In-	•						
Project		CIP	Sewer	Impact Fee	Lieu	Gas Tax	SR2S	TDA	CDBG	GRANTS	OTHER	TOTAL
Civic Facilities - Parks/Trails				_								
Carmel Terrace Class I Pathway Design & Construction	CF-01007	365,000										365,000
Civic Facilities - Buildings												
Civic Facilities Capital Recovery Projects	CF-01003	100,000										100,000
Community Development - General												-
Special Projects and Studies	CD-01004	50,000										50,000
Transportation - Streets/Roadways												-
Street Resurfacing	TS-01001					475,000						475,000
Street Striping	TS-01003					75,000						75,000
San Antonio Road Left Turn Lane	TS-01010			236,000								236,000
Transportation - Pedestrian/Bicycle Safety												-
Concrete Repair	TS-01005	200,000					■ CI	Р				200,000
Traffic Sign Replacement	TS-01006	25,000					■ Se	ewer				25,000
ADA Accessibility	TS-01008						■ Tr	affic Impact Fee	60,000			60,000
Wastewater Systems - Sewers								ark-In-Lieu				-
Repair Maintenance Problem Areas	WW-01001		435,800									435,800
Structural Reach Replacement PCR (a)	WW-01002		573,673					as Tax				573,673
Root Foaming	WW-01003		225,102				■ S	R2S				225,102
CIPP Corrosion Rehabilitation	WW-01005		276,045				■ TI	DA				276,045
Fats, Oils and Grease (FOG) Program	WW-01006		56,275				■ CI	OBG				56,275
Geographic Information Systems (GIS) Update	WW-01008		56,275									56,275
TOTAL		\$740,000	\$1,623,170	\$236,000	\$0	\$550,000	\$0	\$0	\$60,000	) \$0	)	\$3,209,17

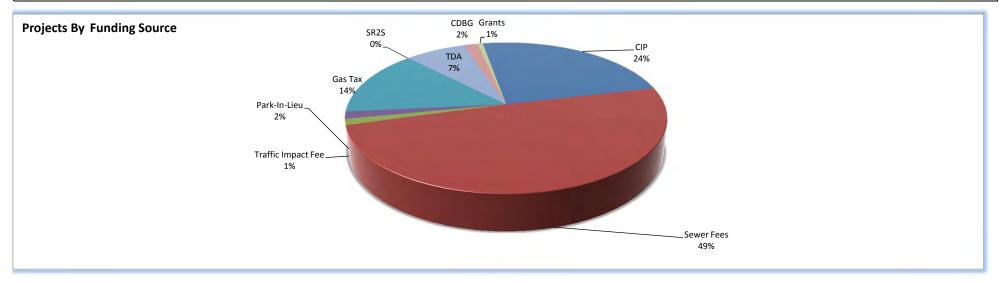
				Traffic	Park-In-							
Project		CIP	Sewer	Impact Fee	Lieu	Gas Tax	SR2S	TDA	CDBG	GRANTS	OTHER	TOTAL
Civic Facilities - Buildings												
Civic Facilities Capital Recovery Projects	CF-01003	100,000										100,00
Community Development - General												
Special Projects and Studies	CD-01004	50,000										50,00
Transportation - Streets/Roadways												
Street Resurfacing	TS-01001	100,000				375,000						475,00
Street Slurry Seal	TS-01004	125,000										125,00
Street Striping	TS-01003					75,000						75,00
Transportation - Pedestrian/Bicycle Safety												
Transportation Enhancements	TS-01013	25,000										25,00
Concrete Repair	TS-01005	200,000										200,00
Traffic Sign Replacement	TS-01006	25,000						CIP				25,00
ADA Accessibility	TS-01008							Sewer	60,000			60,00
Wastewater Systems - Sewers								Traffic Impact Fee				
Repair Maintenance Problem Areas	WW-01001		523,652					•				523,65
Structural Reach Replacement PCR (a)	WW-01002		590,882					Park-In-Lieu				590,88
Root Foaming	WW-01003		231,855				•	Gas Tax				231,85
CIPP Corrosion Rehabilitation	WW-01005		276,045				-	SR2S				276,04
Fats, Oils and Grease (FOG) Program	WW-01006		57,964				-	TDA				57,96
Structural Reach Replacement PCR (b)	WW-01007		206,658				<b>7</b>	CDBG				206,65
Geographic Information Systems (GIS) Update	WW-01008		57,964				_	- <del>-</del>				57,96
Sewer System Management Plan Update	WW-01009		23,185						_			23,18
TOTAL		\$625,000	\$1,968,205	\$0	\$0	\$450,000	\$0	\$0	\$60,000	) \$0	)	\$3,103,20

	201	7/18 CI	P - Proj	ects by (	Catego	ry and Ye	ar					
				Traffic	Park-In-							
Project		CIP	Sewer	Impact Fee	Lieu	Gas Tax	SR2S	TDA	CDBG	GRANTS	OTHER	TOTAL
Civic Facilities - Buildings												
Civic Facilities Capital Recovery Projects	CF-01003	100,000										100,000
Community Development - General												-
Special Projects and Studies	CD-01004	50,000										50,000
Transportation - Streets/Roadways												-
Street Resurfacing	TS-01001	100,000				375,000						475,000
Street Striping	TS-01003					75,000						75,000
Transportation - Pedestrian/Bicycle Safety												-
Concrete Repair	TS-01005	200,000						CIP				200,000
Traffic Sign Replacement	TS-01006	25,000					<b>=</b> :	Sewer				25,000
ADA Accessibility	TS-01008						•	Traffic Impact Fee	60,000			60,000
Wastewater Systems - Sewers								Park-In-Lieu				-
Structural Reach Replacement PCR (a)	WW-01002		629,948					Gas Tax				629,948
Root Foaming	WW-01003		238,810					SR2S				238,810
CIPP Corrosion Rehabilitation	WW-01005		292,856									292,850
Fats, Oils and Grease (FOG) Program	WW-01006		59,703					TDA				59,703
Structural Reach Replacement PCR(b)	WW-01007		619,313					CDBG				619,313
Geographic Information Systems (GIS) Update	WW-01008		59,703									59,703
TOTAL		\$475,000	\$1,900,333	\$0	\$(	\$450,000	\$(	) \$0	\$60,000	) \$0		\$2,885,33

Projects By Category - FY 2013/14 to 2017/18												
	Civic Fa	cilities	Community Development	Transpo	ortation	Wastewater						
				Sreets &	Pedestrian & Bicycle							
	Facilities	Parks	General	Roadways	Safety	Sewer						
Project Dollars by Service Area	\$800,000	\$2,669,000	\$457,500	\$4,781,000	\$540,000	\$8,994,225	\$18,241,725					

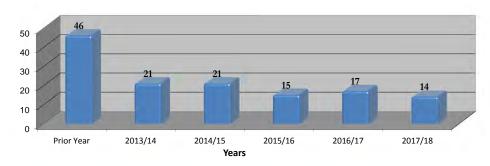


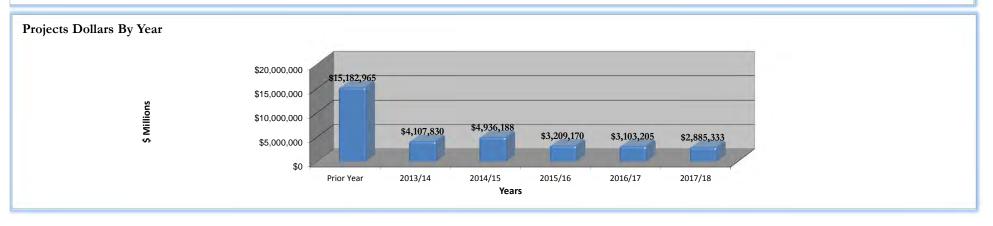
Projects Funding Source - FY 2013/14 to 2017/18												
Year	2013/14	2014/15	2015/16	2016/17	2017/18					Total		
CIP	1,332,500	1,222,200	740,000	625,000	475,000					4,394,700		
Sewer Fees	1,818,330	1,684,188	1,623,170	1,968,205	1,900,333					8,994,225		
Traffic Impact Fee	-	-	236,000	-	-					236,000		
Park-In-Lieu	282,000	-	-	-	-					282,000		
Gas Tax	500,000	645,000	550,000	450,000	450,000					2,595,000		
SR2S	-	-	-	-	-					-		
TDA	-	1,324,800	-	-	-					1,324,800		
CDBG	60,000	60,000	60,000	60,000	60,000					300,000		
Grants	115,000	-	-	-	-					115,000		
Total Dollars	\$4,107,830	\$4,936,188	\$3,209,170	\$3,103,205	\$2,885,333	\$0	\$0	\$0	\$0	\$18,241,725		



		Proje	cts all Y	ears						
Year	Prior Year	2013/14	2014/15	2015/16	2016/17	2017/18				Total
Prior Year Active Projects	15,182,965	•	•	•	•	•				15,182,965
Civic Facilities - Parks/Trails	, ,									, ,
Redwood Grove Bank Stabilization		372,000								372,000
Carmel Terrace Class I Pathway Design & Construction		,,,,,,,,,,,,,,,,,,,,,,,,,,,,,,,,,,,,,,,		365,000						365,000
Covington Road Class I Pathway-Design & Construction		75,000								75,000
Covington Class I Pathway-Construction		,	201,000							201,000
Miramonte Avenue Pathway			1,656,000							1,656,000
Civic Facilities - Buildings			, ,							
Civic Center Redevelopment		200,000								200,000
City Facilities Capital Maintenance Projects		175,000	100,000	100,000	100,000	100,000				575,000
Halsey House Rennovation/Replacement Study		25,000	ĺ	,	,	,				25,000
Community Development - General		,								, ,
Commercial Wayfinding Signage Program		165,000								165,000
Downtown Art Work		10,000								10,000
Housing Update		82,500								82,500
Special Projects and Studies Contingency			50,000	50,000	50,000	50,000				200,000
Transportation - Streets/Roadways										· ·
Street Resurfacing		775,000	475,000	475,000	475,000	475,000				2,675,000
Slurry Seal			125,000		125,000	-				250,000
Street Striping		75,000	75,000	75,000	75,000	75,000				375,000
First Street South Plan Line		50,000								50,000
City Alley Resurfacing			195,000							195,000
Concrete Repair		200,000	200,000	200,000	200,000	200,000				1,000,000
San Antonio Road Left Turn Lane				236,000						236,000
Transportation- Pedestrian/Bicycle Safety										
Traffic Sign Replacement		25,000	25,000	25,000	25,000	25,000				125,000
ADA Accessibility		60,000	60,000	60,000	60,000	60,000				300,000
Traffic Enhancements Projects			25,000		25,000					50,000
Grant Road Bicycle Lane			65,000							65,000
Wastewater Systems - Sewers										
Repair Maintenance Problem Areas		599,302	417,280	435,800	523,652					1,976,034
Fats, Oils and Grease (FOG) Program		53,045	54,636	56,275	57,964	59,703				281,623
Geographic Information Systems (GIS) Update		53,045	54,636	56,275	57,964	59,703				281,623
Root Foaming		212,180	227,507	225,102	231,855	238,810				1,135,454
South Sewer Replacement		214,514	333,226							547,740
Structural Reach Replacement PCR (a)		540,741	556,963	573,673	590,882	629,948				2,892,207
Structural Reach Replacement PCR( b)					206,658	619,313				825,971
CIPP Corrosion Rehabilitation		145,502	18,085	276,045	276,045	292,856				1,008,534
Sewer System Management Plan Update			21,855		23,185					45,040
Total Dollars	\$15,182,965	\$4,107,830	\$4,936,188	\$3,209,170	\$3,103,205	\$2,885,333	\$0	\$0	\$0	\$33,424,690
Total Project Count	46	21	21	15	17	14				134

### Number of Projects By Year





# Funded Projects

								Funding	Sources	1
								PARK IN		
	Decription	Lead	Budget	Expended	Balance	CIP	SEWER	LIEU	OTHER	STATUS
	Facilities									
	First Street Utility Undergrounding - Phase I	D. Brees	2,734,000	2,326,458	407,542	965			406,577	In Construction
	Main Library Parking Lot	M. Bocalan	84,000	-	84,000	84,000			-	In Design or Study
	Skate Park (Skatable Art Work)	TBA	150,000	-	150,000	-			150,000	Not Started
	nunity Development									
	Financial System Upgrade	R. Morreale	315,000	238,739	76,261	76,261				In Construction
	Public Works/Finance Document Archiving	Jim/Russ	67,262	21,810	45,452	45,452				In Construction
	Police Records Mgmt & Dispatch System	T.Younis	1,064,000	430,734	633,266	-			633,266	In Construction
01027	First Street Streetscape Construction	J. Walgren	2,255,337	2,245,234	10,103	10,103			-	In Construction
	First Street Phase 1B	L. Lind	1,365,750	-	1,365,750	840,750			525,000	In Construction
01319	KMVT & LASD Broadcasting Capital Pilot	R. Morreale	13,200	-	13,200	13,200				In Construction
	IT Initiatives	R. Morreale	102,000	34,000	68,000	68,000				In Design or Study
01211	Climate Action Plan	Z. Dahl	75,000	52,586	22,414	22,414				In Design or Study
01218	Document Management Systems	Jon/Russ	35,000	-	35,000	35,000				Not Started
	Parking Management Plan	K.Kleinbaum	165,000	118,832	46,168	46,168				In Design or Study
01318	KMVT Increased Public Broadcasting Capital	R. Morreale	65,000	65,000	-	-				In Construction
Trans	portation									
	Fremont Avenue Bridge Replacement	V. Chen	2,160,000	487,550	1,672,450	173,970			1,498,480	In Design or Study
00325	Rehabilitate Portland Avenue Bridge	V. Chen	1,433,825	290,861	1,142,964	124,695			1,018,269	In Design or Study
00933	Miramonte Ave & Covington Road Traffic Signal	C. Novenario	250,000	36,675	213,325	213,325				In Design or Study
01012	Collector Street Traffic Calming	C. Novenario	222,900	80,280	142,620	=			142,620	In Design or Study
01008	San Antonio Road Construction (Streetscape)	V. Chen	1,468,000	24,182	1,443,818	1,443,818				In Construction
01023	First Street Utility Undergrounding - Phase II	D. Brees	240,000	9,542	230,458	230,458				In Design or Study
01118	Pedestrian Master Plan	C. Novenario	75,000	-	75,000	75,000				In Design or Study
01119	Portola Ave Sidewalk	K. Small	51,000	11,948	39,052	-			39,052	In Design or Study
01120	Grant Rd Pathway Bryant to Altamead	K. Small	88,803	10,253	78,550	16,710			61,840	In Design or Study
01219	Homestead Road Safety Improvements	K. Small	1,562,132	178,397	1,383,735	-			1,383,735	In Construction
01315	Speed Zone Survey	C. Novenario	66,000	7,280	58,720	58,720				In Design or Study
01320	Intersection Bicycle Loops	K. Small	115,000	-	115,000	115,000				In Design or Study
01321	University Milverton Ped Improvements	K. Small	36,000	-	36,000	36,000				In Construction
01322	Los Altos Gardens II Traffic Calming	K. Small	49,000	-	49,000				49,000	Complete (6/11/13)
01314	ADA Transition Plan	D. Brees	88,000	19,980	68,020	68,020				In Design or Study
Waste	Water Systems									
00612	Sewer Metering Stations	L.Lind	236,150	233,142	3,008				3,008	In Construction
00717	Storm Drain System Master Plan	V. Chen	306,000	286,014	19,986	19,986				In Design or Study
01014	South Sewer Main Replacement - Phase I	A. Fairman	1,172,500	996,346	176,154		176,154			Complete
01104	Annual Sewer Main Repair	A. Fairman	517,720	41,308	476,412		476,412			In Construction
01114	Sewer Main Replacement - Phase II	A. Fairman	1,425,120	130,815	1,294,305		1,294,305			In Construction
01115	Fallen Leaf Lane Sewer Main Replacement	A. Fairman	574,248	62,258	511,990		511,990			In Construction

# Funded Projects

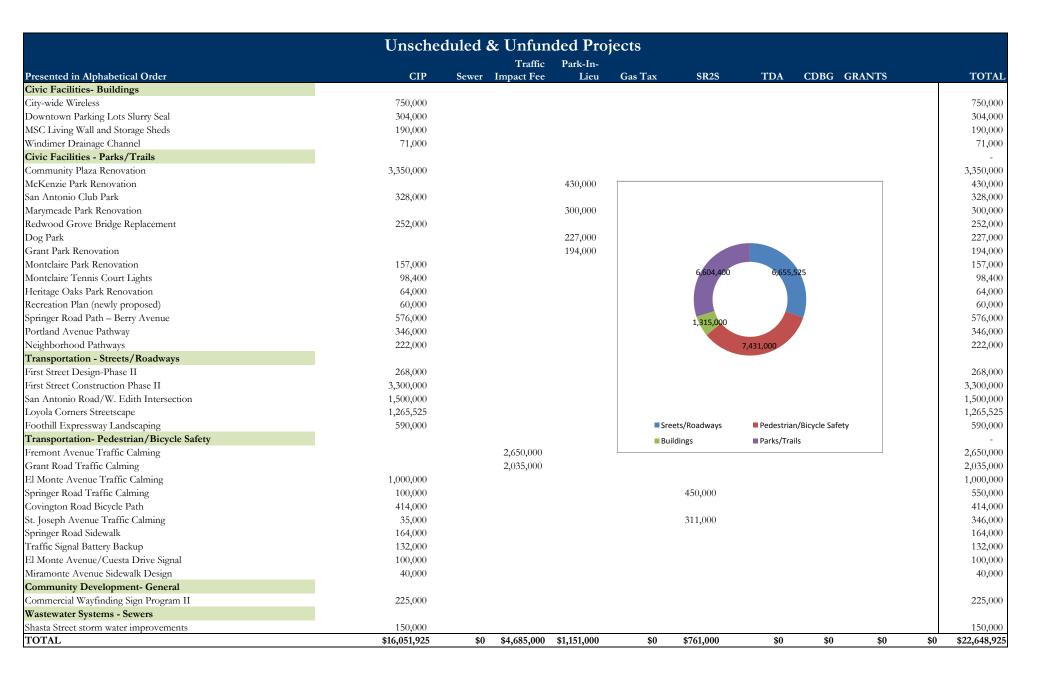
					Funding Sources					
					PARK IN					
Decription	Lead	Budget	Expended	Balance	CIP	SEWER	LIEU	OTHER	STATUS	
01117 Sewer Master Plan Update	L.Lind	150,000	149,286	714		714			Complete	
01304 Annual Sewer Main Repair	A. Fairman	369,000	6,815	362,185		362,185			In Design or Study	
01310 Sewer Collection System Upgrade	A. Fairman	943,000	17,555	925,445		925,445			In Design or Study	
		22,089,947	8,613,880	13,476,067	3,818,015	3,747,205	-	5,910,847	-	

Aggregate prior appropriation for ongoing projects noted on individual 2013/14 - 2017/18 project sheets

1,706,897

15,182,965

85 Adopted 06/25/2013



# Project Detail Sheets



# Sewer

# Repair Maintenance Problem Areas

PROJECT #: WW-01001 PRIORITY: Health & Safety PROJECT LEAD: A. Fairman

PROJECT ESTIMATES	Prior Appropriations	2013/14 Adopted	2014/15 Planned	2015/16 Planned	2016/17 Planned	2017/18 Planned	Total
REPAIR MAINTENANCE PROBLEM AREAS	0	599,302	417,281	435,800	523,652	0	1,976,035
FUNDING SOURCES							
CIP	0	0	0	0	0	0	0
SEWER	0	599,302	417,281	435,800	523,652	0	1,976,035
Total	\$ -	\$ 599,302	\$ 417,281 \$	435,800 \$	523,652	-	\$ 1,976,035

**Project Description:** The 2013 Sanitary Sewer Master Plan Update recommended replacement of segments of pipes located at various locations throughout the City that are included in the 30-day focused cleaning schedule that have severe sags. Such sags can cause accumulation of debris and grease which necessitates frequent cleaning. This project includes four phases to replace all pipes that are currently receiving 30-day focused cleaning.



Initial Funding Year	2013/14
Planned Start Date	9/30/2013
Target Completion Date	Five year plan
Project Status	Not Started
Expended as of March 31, 2013	\$0
Expected impact on the operating budget	Lessen emergency repairs
Inflationary Factor Applied	0%

# Sewer

# Structural Reach Replacement, PCR (A)

PROJECT #: WW-01002 PRIORITY: Health & Safety PROJECT LEAD: A. Fairman

PROJECT ESTIMATES	Prior Appropriations	2013/14 Adopted	•	2015/16 Planned	2016/17 Planned	2017/18 Planned	Total
STRUCTURAL REACH REPLACEMENT, PCR (A)	0	540,741	556,963	573,672	590,882	629,948	2,892,206
FUNDING SOURCES							
CIP	0	0	0	0	0	0	0
SEWER	0	540,741	556,963	573,672	590,882	629,948	2,892,206
Total	\$ -	\$ 540,741	\$ 556,963	573,672 \$	590,882 \$	629,948	\$ 2,892,206

**Project Description:** The 2013 Sanitary Sewer Master Plan Update recommended replacement of segments of pipes at various locations throughout the City that typically have multiple moderate-to-severe structural defects (Pipe Condition Rating A). Costs are based on the open-trench method of repair because defects include sags which are difficult to correct using trenchless repair methods. The areas selected for replacement were identified in closed circuit video inspections accomplished from 2007 through 2010. This project has five phases beginning in FY 2013/14 to repair these segments.



Initial Funding Year	2013/14
Planned Start Date	9/30/2013
Target Completion Date	Five year plan
Project Status	Not Started
Expended as of March 31, 2013	<b>\$</b> 0
Expected impact on the operating budget	N/A
Inflationary Factor Applied	0%

# Sewer

# Root Foaming

PROJECT #: WW-01003 PRIORITY: Health & Safety PROJECT LEAD: M. Bocalan

PROJECT ESTIMATES	Prior Appropriations	2013/14 Adopted	•	2015/16 Planned	2016/17 Planned	2017/18 Planned	Total
ROOT FOAMING	332,000	212,180	227,507	225,102	231,855	238,810	1,467,454
FUNDING SOURCES							
CIP	0	0	0	0	0	0	0
SEWER	332,000	212,180	227,507	225,102	231,855	238,810	1,467,454
Total	\$ 332,000	\$ 212,180	\$ 227,507	\$ 225,102	\$ 231,855	\$ 238,810	\$ 1,467,454

**Project Description:** The Sewer Master Plan Update recommends that an annual project be performed to chemically remove invasive tree roots within sewer mains. Chemical root removal products currently on the market provide protection from future root growth for two to three years following application.





Initial Funding Year	2013/14
Planned Start Date	9/30/2013
Target Completion Date	Five year plan
Project Status	Not Started
Expended as of March 31, 2013	\$535
Expected impact on the operating budget	Lessen emergency repairs
Inflationary Factor Applied	0%

# Sewer

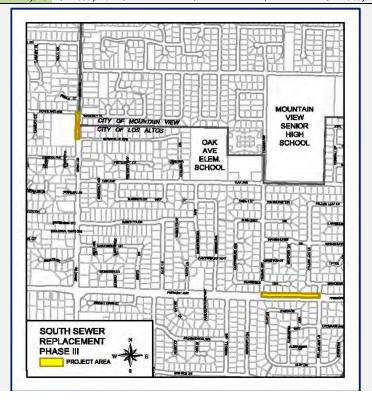
# South Sewer Replacement

PROJECT #: WW-01904 PRIORITY: Health & Safety PROJECT LEAD: M. Bocalan

PROJECT ESTIMATES	Prior Appropriations	2013/14 Adopted	•	2015/16 Planned	2016/17 Planned	2017/18 Planned	Total
SOUTH SEWER REPLACEMENT	0	214,514	333,226	0	0	0	547,740
FUNDING SOURCES							
CIP	0	0	0	0	0	0	0
SEWER	0	214,514	333,226	0	0	0	547,740
Total	\$ -	\$ 214,514	\$ 333,226	\$ - 5	- :	\$ - :	\$ 547,740

**Project Description:** The 2005 Sewer Master Plan identified approximately 8400 linear feet of sewer pipe in need of upsizing. During the initial construction of this project in 2012, a portion had to be deferred to a future phase due to several utility conflicts. This project completes replacement of the pipe sections identified in the 2005 Sewer Master Plan described as "South Sewer Replacement Phase 1" which is capacity-related work and South Sewer Main Replacement Phase 2 following completion of Phase 1.

Initial Funding Year	2013/14
Planned Start Date	TBD
Target Completion Date	2014/15
Project Status	Not Started
Expended as of March 31, 2013	<b>\$</b> 0
Expected impact on the operating budget	N/A
Inflationary Factor Applied	0%



# Sewer

### CIPP Corrosion Rehabilitation

PROJECT #: WW-01005 PRIORITY: Health & Safety PROJECT LEAD: A. Fairman

PROJECT ESTIMATES	Prior Appropriations	2013/14 Adopted	•	2015/16 Planned	2016/17 Planned	2017/18 Planned	Total
CIPP CORROSION REHABILITATION	0	145,502	18,085	276,045	276,045	292,856	1,008,533
FUNDING SOURCES							
CIP	0	0	0	0	0	0	0
SEWER	0	145,502	18,085	276,045	276,045	292,856	1,008,533
Total	\$ -	\$ 145,502	\$ 18,085 \$	276,045 \$	276,045 \$	292,856	\$ 1,008,533

**Project Description:** This project consists of several phases of work to repair pipe corrosion using the cured-in-place pipe (CIPP) repair method for the trunk sewer. Phases 2 and 3 are identified in this project. The total length to be rehabilitated is approximately 20,000 lineal feet and pipe sizes range from 24-inch to 42-inch. The work is in the largest pipe diameter sections in the system that deliver sewage to the Palo Alto Regional Water Quality Control Plant. The trunk sewer rehabilitation is divided into several phases to be more manageable and provide flexibility to rehabilitate the reaches that are most corroded as determined from future, more in-depth inspections of the trunk sewer pipe.



Initial Funding Year	2013/14
Planned Start Date	10/1/2013
Target Completion Date	2017/18
Project Status	Not Started
Expended as of March 31, 2013	<b>\$</b> 0
Expected impact on the operating budget	Lessen emergency repairs
Inflationary Factor Applied	0%

# Sewer

# Fats, Oils and Grease (FOG) Program

PROJECT #: WW-01006 PRIORITY: Health & Safety PROJECT LEAD: M. Bocalan

PROJECT ESTIMATES	Prior Appropriations	2013/14 Adopted	•	2015/16 Planned	2016/17 Planned	2017/18 Planned	Total
FATS,OILS and GREASE (FOG) PROGRAM	0	53,045	54,636	56,275	57,964	59,703	281,623
FUNDING SOURCES							
CIP	0	0	0	0	0	0	0
SEWER	0	53,045	54,636	56,275	57,964	59,703	281,623
Total	\$ -	\$ 53,045	\$ 54,636	\$ 56,275 \$	57,964	59,703	281,623

**Project Description:** A sound fats, oil and grease (FOG) program is critical to the operation of a sewer system. This project provides funding for inspections and follow-up and to educate customers on best management practices to prevent sewer back-ups resulting from FOG being deposited into drains and ultimately to the sewage collection system.



Initial Funding Year	2013/14
Planned Start Date	2/1/2014
Target Completion Date	Ongoing
Project Status	Not Started
Expended as of March 31, 2013	<b>\$</b> 0
Expected impact on the operating budget	N/A
Inflationary Factor Applied	0%



# Sewer

# Structural Reach Replacement, PCR (B)

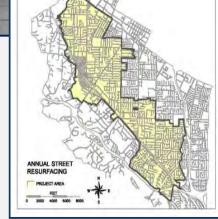
PROJECT #: WW-01007 PRIORITY: Health & Safety PROJECT LEAD: A. Fairman

PROJECT ESTIMATES	Prior Appropriations	2013/14 Adopted	•	2015/16 Planned	2016/17 Planned	2017/18 Planned	Total
STRUCTURAL REACH REPLACEMENT, PCR (B)	0	0	0	0	206,658	619,313	825,971
FUNDING SOURCES							
CIP	0	0	0	0	0	0	0
SEWER	0	0	0	0	206,658	619,313	825,971
Total	\$ -	\$ -	\$ - \$	s - \$	206,658	\$ 619,313 \$	825,971

**Project Description:** The 2013 Sanitary Sewer Master Plan Update recommended replacement of segments of pipes at various locations throughout the City that typically have multiple moderate to severe structural defects, but the number of defects in the pipe segments in this project were found to be more scattered than those sections identified as Pipe Condition Rating (PCR) (A). This project is planned to commence after structural reaches of PCR (A) have been completed. It entails one of several phased contracts required to repair these segments.



Initial Funding Year	2016/17
Planned Start Date	2/1/2017
Target Completion Date	Ongoing
Project Status	Not Started
Expended as of March 31, 2013	\$0
Expected impact on the operating budget	N/A
Inflationary Factor Applied	0%



# Sewer /Stormwater

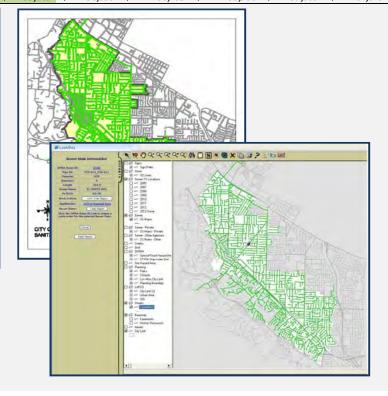
# Geographic Information Systems (GIS) Update

PROJECT #: WW-01008 PRIORITY: Efficiency/Cost savings PROJECT LEAD: K. Small

PROJECT ESTIMATES	Prior Appropriations	2013/14 Adopted	•	2015/16 Planned	2016/17 Planned	2017/18 Planned	Total
GEOGRAPHIC INFORMATION SYSTEMS (GIS) UPDATE	0	53,045	54,636	56,275	57,964	59,703	281,623
FUNDING SOURCES							
CIP	0	0	0	0	0	0	0
SEWER	0	53,045	54,636	56,275	57,964	59,703	281,623
Total	\$ -	\$ 53,045	\$ 54,636 \$	56,275	57,964	\$ 59,703	\$ 281,623

**Project Description:** Current and updated maps are critical to the operation and maintenance of the collection system. The maps are used when maintenance crews respond to sewer problem calls, and by engineers designing capital projects. This project will update the City's GIS with information from new capital projects, inspection and maintenance data.

Initial Funding Year	2013/14
Planned Start Date	10/1/2013
Target Completion Date	Ongoing
Project Status	Not Started
Expended as of March 31, 2013	<b>\$</b> 0
Expected impact on the operating budget	N/A
Inflationary Factor Applied	0%



# Sewer

# Sewer System Management Plan Update

PROJECT #: WW-01009 PRIORITY: Health and Safety PROJECT LEAD: A. Fairman

PROJECT ESTIMATES	Prior Appropriations	2013/14 Adopted	•	2015/16 Planned	2016/17 Planned	2017/18 Planned	Total
BIENNIAL SEWER SYSTEM MANAGEMENT PLAN UPDATE	0	0	21,885	0	23,185	0	45,070
FUNDING SOURCES							
CIP	0	0	0	0	0	0	0
SEWER	0	0	21,885	0	23,185	0	45,070
Total	\$ -	\$ -	\$ 21,885	\$ - :	\$ 23,185 \$	- \$	45,070

**Project Description:** In accordance with State requirements, this project will update the City of Los Altos Sewer System Management Plan. The updating is typically done biennially by a sewer management consultant. Update of the SSMP will be based on State Water Resources Control Board general waste discharge requirements.

# Sanitary Sower Master Plan Update

Initial Funding Year	2014/16
Planned Start Date	3/1/2014
Target Completion Date	12/31/2014
Project Status	Not Started
Expended as of March 31, 2013	<b>\$</b> 0
Expected impact on the operating budget	N/A
Inflationary Factor Applied	0%

**Appendix C: Operation and Maintenance Program Element Supporting Documents** 

Appendix C – Document 3 Focused cleaning schedules



мн	мн	Location	Length between M/H's	Amount of H20 used	Debris Type	Initial Debris Severity	Nozzle	FOG Segments	Comments :	Crews Initials	Date of	Time of Completion
F2S-514	F2S-512		269	uoou	1900	Coverity	Grease	FOG		miliaio	- ruoming	Completion
F2S-501			309				Grease	FOG				
F2S-502		First	319				Grease	FOG				
	F2S-502		301				Grease	FOG				
	F2S-111		278				Grease	FOG				
F2S-506		Alley 1st/2nd	305				Grease	FOG	Use <u>LOW</u> Pressure 800- 1000psi.			
		Alley 1st/2nd	324				Grease	FOG	Use LOW Pressure 800- 1000psi/ Inform 338 2nd St. before flushing			
		Alley 1st/2nd	331				Grease	FOG				
		Alley 2nd/3rd Alley 2nd/3rd	290 297				Grease	FOG FOG				
		Alley 1st/2nd	352				Grease Grease	FOG				
		Plaza S / 1st	197				Grease	FOG	Use <u>LOW</u> Pressure 800- 1000psi.			
F2S-205	F2S-204	Plaza S / 1st	292				Grease	FOG				
		Plaza S / 1st	351				Grease	FOG	Use <u>LOW</u> Pressure 800- 1000psi. Remove c/o cap at chicos			
F2S-206	F2S-208	Plaza S / 1st	335				Grease	FOG				
F2S-206	F2S-205	Plaza S / 1st	350				Grease	FOG	Use <u>LOW</u> Pressure 800- 1000psi.			
E2S-512	F2S-206	Plaza S / 1st	360				Grease	FOG	Use LOW Pressure 800- 1000 psi./inform 151 Main St. before flushing			
E2S-510	E2S-508	SAR	370				Grease	FOG				
E2S-510	E2S-512	SAR	260				Grease	FOG				
E2S-506	E2S-508	W. Edith	237				Grease	FOG				
E2S-507	E2S-506	W. Edith	360				Grease	FOG				
E3S-411	E3S-410	Hillview	270				Grenade		Use LOW Pressure 800- 1000 psi./remove cleanout cap at 263 Hillview Ave.			

**Debris Severity** 

1 = Grit

1 = clear

2 = Grease

2 = Moderate

3 = Liquified Grease

3 = Heavy

4 = Roots

5 = Other material

мн	мн	Location	Length between M/H's	Amount of H20 used	Debris Type	Initial Debris Severity	Nozzle	FOG Segments	Comments :	Crews Initials	Date of Flushing	Time of Completion
E2S-610	E3S-411	Hillview	270				Grenade					
E2S-605	E2S-610	Eleanor	315				Grenade					
E2S-607	E2S-605	Eleanor	302				Grenade					
									Use 4" proofer. Check upstream manhole to confirm hose went all the			
H3S-610		Fremont	298				Grease	FOG	way.			
	K4S-314	,	346				Grenade					
	K4S-301	Country Club	366				Grenade					
J5S-402	J4S-604	Country Club	169				Grenade					
J5S-403	J5S-402	Frontero	213				Grenade					
J4S-602	J5S-403	Frontero	360				Grenade					
J4S-613	J4S-602	Frontero	369				Grenade					
J4S-316	J4S-613	Frontero	369				Grenade					
J4S-312	J4S-316	Frontero	328				Grenade					
J4S-213	J4S-312	Frontero	351				Grenade					
J4S-205	J4S-213	Frontero	347				Grenade					
J4S-203	J4S-205	Frontero	348				Grenade					
I4S-502	J4S-203	Country Club	287				Grenade					
140 407	140 500								DO NOT FLUSH SEGMENT. NEED			
		Country Club	<del>295</del>				Grenade		TO TELEVISE.			
	I4S-407	Country Club	290				Grenade					
I4S-413	I4S-405	Country Club	200				Grenade					
J4S-315	J4S-314	Fremont	138				Grenade					
J4S-313	J4S-315	Fremont	337				Grenade					
J4S-206		Fremont	350				Grenade					
J4S-204	J4S-206	Fremont	350				Grease	FOG				
I4S-503	J4S-204	Fremont	350				Grenade					
I4S-504	I4S-503	Fremont	350				Grenade					
I4S-408	I4S-504	Fremont	280				Grenade					

**Debris Severity** 1 = clear

1 = Grit

2 = Grease

3 = Liquified Grease

5 = Other material

4 = Roots

2 = Moderate 3 = Heavy

мн	мн	Location	Length between M/H's	Amount of H20 used	Debris Type	Initial Debris Severity	Nozzle	FOG Segments	Comments :	Crews Initials	Date of Flushing	Time of Completion
I4S-413	I4S-408	Fremont	282				Grenade					
D3S-203	D3S-206	Jardin Dr.	303				Grenade					
L5S-105	L5S-106	Nottingham Way	52				Grenade		Use extension.			
L5S-102	L5S-105	Nottingham Way	165				Grenade					
L5S-101	L5S-102	Nottingham Way	25				Grenade					
L5S-101	L5S-118	Crooked Creek Dr.	144				Grease	FOG				
K5S-418	L5S-101	Montclaire Way	82				Grenade					
K5S-417	K5S-418	Montclaire Way	34				Grenade					
K5S-416	K5S-416	Montclaire Way	201				Grenade					
C2S-208	C2S-207	May Ln.	346				Grenade					
M6S-204	M6S-305	Grant Rd.	369				Grease	FOG				
L6S-519	M6S-204	Grant Rd.	375				Grease	FOG				
L6S-518	L6S-519	Grant Rd.	17				Grease	FOG				
L6S-517	L6S-518	Easement	252				Grease	FOG				
L6S-516	L6S-517	Easement	158				Grease	FOG				
L6S-510	L6S-517	Easement	185				Grease	FOG				
L6S-511	L6S-510	Easement	26				Grease	FOG				
L6S-601	L6S-511	Annette Ln.	427				Grenade					
L6S-316	L6S-601	Annette Ln.	449				Grenade					
L6S-312	L6S-316	Annette Ln.	151				Grenade					
L6S-311	L6S-312	Holt Ave.	261				Grenade					
L6S-311	L6P-201	Holt Ave.	273				Grenade		Be aware of connection at L6P-201. No manhole.			
L6S-221		Newcastle Dr.	146				Grenade					
<b>+</b>		Parma Way	269				Grease	FOG				
K6S-512		Austin Ave.	150				Grenade					
J5S-613		Lisa Ct.	203				Grenade					
		Mariposa Ave.	395				Grenade					

**Debris Severity** 

1 = Grit

2 = Grease

3 = Liquified Grease

4 = Roots

5 = Other material

1 = clear 2 = Moderate

3 = Heavy

мн	мн	Location	Length between M/H's	Amount of H20 used	Debris Type	Initial Debris Severity	Nozzle	FOG Segments	Comments :	Crews Initials	Date of Flushing	Time of Completion
M6S-514	M6S-511	Vineyard Ct.	136				Grenade					
M6S-511	M6S-510	Easement	80				Grenade					
M6S-510	M6S-507	Wistaria Ct.	143				Grenade					
C3S-412	C3S-410	Panchita Way	291				Grenade					
C3S-410	C3S-411	Panchita Way	235				Grenade					
		TOTAL										

Started:	Supervisor Signature:	
30-day Flushing Date Completed:	Date: Superintendent Review:Date:	
	Date	
Comments or follow up product (	is the state of th	
flushed on Quadrant Flushing progra	rikethrough on line segments that were root foamed in Summer 2006. Lines will b n. Lines will be televised in Summer 2006 per MAR and	e
BJM		

Sample observed results:

Type of Debris - 1, 2, 3 would be grit, grease and liquefied grease

Severity of Debris - 1, 2, 3 would indicate no grit, moderate grease and heavy liquefied grease

Debris Type:

1 = Grit

2 = Grease

30-day Flushing Date

4 = Roots

3 = Liquified Grease

5 = Other material

**Debris Severity** 

1 = clear

2 = Moderate

3 = Heavy

			Length between	Amount of H20	Debris	Initial Debris		FOG		Crews	Date of	Time of
МН	MH	Location	M/H's	used	Type	Severity	Nozzle	Segments	Comments :	Initials	Flushing	Completion
F2S-112	F2S-115	First/Main	380				Grease	FOG				
F2S-113	F2S-112	First	170				Grease	FOG				
E2S-412	F2S-108	First	300				Grease	FOG				
E2S-405	E2S-412	First	300				Grease	FOG				
E1S-610	E2S-405	First	314				Grease	FOG				
F2S-114	F2S-113	Plaza Central	320				Grease	FOG				
E2S-502	F2S-114	Plaza Central	363				Grease	FOG				
E2S-515	E2S-502	Plaza Central	350				Grease	FOG				
E2S-501	E2S-515	State at 4th	360				Grease	FOG				
E2S-407	E2S-406	Edith to Shasta	340				Grease	FOG				
E2S-413	F2S-101	Plaza N	130				Grease	FOG				
E2S-413A	E2S-413	Plaza N	185				Grease	FOG				
E2S-409	E2S-411	Alley @ 2nd/3rd	227				Grease	FOG				
E2S-410	E2S-409	Alley @ 2nd/3rd	200				Grease	FOG				
E2S-403	E2S-410	Plaza N	316				Grease	FOG	Remove clean out cap at 102 3rd st. Use low pressure.			
E2S-403		Alley @ 3rd/4th	170				Grease	FOG				
E2S-402	E2S-403	Plaza North	156				Grease	FOG				
E2S-401	E2S-402	3rd St	47				Grease	FOG				
E2S-504	E2S-414	3rd St	383				Grease	FOG				
E2S-504	E2S-401	3rd St	176				Grease	FOG				
E2S-503	E2S-504	4th St.	178				Grease	FOG				
E2S-503	E2S-501	4th St.	140				Grease	FOG				
E2S-505	E2S-503	Plaza North	166				Grease	FOG				
E2S-506	E2S-505	Plaza North	168				Grease	FOG	Use <u>LOW</u> Pressure 800- 1000psi.			
F2S-616	F2S-611	Lyell/Gabilan	251				Grease	FOG				
F2S-615	F2S-616	E. Lyell	175				Grenade					
F2S-618	F2S-615	E. Lyell	351				Grenade		Remove clean out cap at 4 Lyell.	9		
F2S-516	F2S-618	SAR / E Lyell	350				Grenade					

1 = Grit

2 = Grease

3 = Liquified Grease

4 = Roots

5 = Other material

### **Debris Severity**

1 = clear

2 = Moderate

3 = Heavy

			Length between	Amount of H20	Debris	Initial Debris		FOG		Crews	Date of	Time of
МН	МН	Location	M/H's	used	Type	Severity	Nozzle	Segments	Comments :	Initials	Flushing	Completion
									Use LOW Pressure 800-			
F2S-516	F2S-513	Alley @ Lyell	269				Grenade		1000psi.			
F2S-505	F2S-516	SAR	174				Grenade					
F2S-504	F2S-505	SAR	243				Grenade					
F2S-201	F2S-504	SAR	379				Grenade					
F2S-208	F2S-201	SAR	284				Grenade					
F2S-207	F2S-208	SAR	257				Grenade					
F2S-207	F2S-210	SAR	251				Grenade		Added 4/9/04.			
F2S-210	F2S-309	SAR	198				Grenade		Added 4/9/04.			
E2S-512	F2S-207	SAR	338				Grenade					
D1S-605	D1S-606	Toyon Ave	149				Grenade					
D1S-604	D1S-605	Toyon Ave	281				Grenade					
D1S-311	D1S-604	Toyon/LA Ave.	298				Grenade					
D1S-310	D1S-311	LA Ave / Yerba Buena	80				Grenade					
D1S-310	D2S-107	Yerba Buena Ct.	260				Grenade					
D1S-309	D1S-310	Yerba Santa / LA Ave.	280				Grenade					
D2S-111	D1S-309	Yerba Santa Ave	326				Grenade					
D2S-106	D2S-111	Yerba Santa Ave	317				Grenade					
D2S-105	D2S-106	Yerba Santa / Cherry	331				Grenade					
J5S-406	J5S-404	B St.	233				Grease	FOG				
J5S-406	J5S-405	B St.	177				Grease	FOG				
J5S-407	J5S-406	Carob Ln.	230				Grease	FOG				
17S-503A	I7S-503	Bryant Ave. in	300				Grenade		Easement main from Harwal	t		
I7S-503	I7S-504	Mountain View School	300				Grenade					
I7S-504	I7S-505	Corp. Yard	30				Grenade					
I7S-505	I7S-501	Joel Way	153				Grease	FOG				
A2S-102	A1S-305	ECR	175				Grenade					
A2S-103	A2S-102	ECR	173				Grenade					
A2S-104	A2S-103	ECR	123				Grenade					
A2S-101	A2S-104	ECR	200				Grenade					
A2S-106	A2S-105	ECR/Los Altos Ave.	248				Grenade					
A2S-106	A2S-101	ECR/Los Altos Ave.	354				Grenade					

1 = Grit

2 = Grease

3 = Liquified Grease

4 = Roots

5 = Other material

### **Debris Severity**

1 = clear

2 = Moderate

3 = Heavy

мн	МН	Location	Length between M/H's	Amount of H20 used	Debris Type	Initial Debris Severity	Nozzle	FOG Segments	Comments :	Crews Initials	Date of Flushing	Time of Completion
A2S-107	A2S-106	ECR/Los Altos Ave.	281				Grenade					
A2S-408	A2S-107	ECR/Los Altos Ave.	264				Grenade					
B3S-504	B3S-501	ECR/E. DISTEL	324				Grease	FOG	8 " main use 8" proofer / skid			
B3S-506	B3S-504	ECR/W. DISTEL	237				Grease	FOG	8 " main use 8" proofer / skid			
B3S-506	B3S-511	ECR/W. DISTEL	295				Grease	FOG	8 " main use 8" proofer / skid			
B3S-507	B3S-506	ECR/W. DISTEL	97				Grease	FOG	8 " main use 8" proofer / skid			
B3S-510	B3S-507	ECR/W. DISTEL	332				Grease	FOG	8 " main use 8" proofer / skid			
B3S-403	B3S-510	ECR/W. DISTEL	334				Grease	FOG	8 " main use 8" proofer / skid			
B3S-405	B3S-403	ECR/W. DISTEL	322				Grease	FOG	8 " main use 8" proofer / skid			
B3S-301	B3S-405	ECR/W. DISTEL	330				Grease	FOG	8 " main use 8" proofer / skid			
B2S-304	B2S-301	ECR/SHOWERS	335				Grease	FOG	8 " main use 8" proofer / skid Use LOW Pressure 800-1000psi.			
B2S-303	B2S-304	ECR/SHOWERS	387				Grease	FOG	8 " main use 8" proofer / skid, take a picture of MH			
B2S-310	B2S-303	ECR	270				Grease	FOG	8 " main use 8" proofer / skid			
B2S-319	B2S-310	Sherwood/ECR	103				Grease	FOG	8 " main use 8" proofer / skid			
B2S-308	B2S-319	Acacia Alley	218				Grease	FOG	8 " main use 8" proofer / skid			
B2S-216	B2S-217	Acacia Alley	190				Grease	FOG	8 " main use 8" proofer / skid			
B2S-213	B2S-216	Acacia Alley	190				Grease	FOG	8 " main use 8" proofer / skid			
B2S-220	B2S-213	Acacia Alley	94				Grease	FOG	8 " main use 8" proofer / skid			
B2S-307	B2S-220	Acacia Alley	52				Grease	FOG	8 " main use 8" proofer / skid			
B2S-307	B2S-308	Acacia Alley	106				Grease	FOG	8 " main use 8" proofer / skid			
B2S-212	B2S-307	Acacia	139				Grease	FOG	8 " main use 8" proofer / skid			

1 = Grit

2 = Grease

3 = Liquified Grease

4 = Roots

5 = Other material

**Debris Severity** 

1 = clear

2 = Moderate

3 = Heavy

мн	мн	Location	Length between M/H's	Amount of H20 used	Debris Type	Initial Debris Severity	Nozzle	FOG Segments	Comments :	Crews Initials	Date of Flushing	Time of Completion
B2S-210	B2S-215	SAR/Loucks	215				Grease	FOG	8 " main use 8" proofer / skid			
B2S-211	B2S-210	Market/SAR	199				Grease	FOG	8 " main use 8" proofer / skid			
B2S-212	B2S-211	Market	149				Grease	FOG	8 " main use 8" proofer / skid			
B2S-313	B2S-212	Market	121				Grease	FOG	8 " main use 8" proofer / skid			
		TOTAL FOOTAGE										

60-day flushing date started:	Supervisor Signature: Date:
60-day flushing date Completed:	Superintendent
	trikethrough on line segments that were root foamed in Summer 2006. Lines will be flushed s will be televised in Summer 2006 per MAR and BJM.

### Sample observed results:

**Type of Debris** - 1, 2, 3 would be grit, grease and liquified grease

Severity of Debris - 1, 2, 3 would indicate no grit, moderate grease and heavy liquified grease

Debris Type:

1 = Grit

2 = Grease

3 = Liquified Grease

4 = Roots

5 = Other material

Debris Severity

1 = clear

2 = Moderate

3 = Heavy

			Length	Amount	Datais	Dobrio		FOG		2	Date of Flushing	Time of Completion
мн	мн	Location	between M/H's	of H20 used	Debris Type	Debris Severity	Nozzle		Comments :	Crews Initials		
A1S-608	A1S-607	Laureles Dr.	123				Grenade					
A1S-611	A1S-608	Laureles Dr.	245				Grenade					
A1S-301	A1S-611	Laureles Dr.	214				Grenade					
A1S-302	A1S-301	Laureles Dr.	112				Grenade					
C1S-610	C1S-608	LA Ave/ Hacienda	59				Grenade					
C1S-611	C1S-610	LA Ave/ Becker Ln	330				Grenade					
C1S-612	C1S-611		234				Grenade					
C1S-605	C1S-612	LA Ave/ Pine Ln	333				Grenade					
C2S-413	C1S-605	Pine Ln.	221				Grenade					
C2S-403	C2S-413	Pine Ln.	230				Grenade					
D2S-300	D2S-601	Stuart Ct	229				Grenade					
D2S-312	D2S-300	Stuart Ct	200				Grenade					
D2S-303	D2S-310	Valencia Dr	316				Grenade					
C2S-603	D2S-303	Valencia Dr	271				Grenade					
E3S-304	E3S-303	Doud Dr	240				Grenade					
D3S-611	E3S-304	Doud Dr	242				Grenade					
D3S-605	D3S-611	Almond Dr	165				Grenade					
D3S-606	D3S-605	Verano Dr	331				Grenade					
D3S-608	D3S-606	Verano Dr	325				Grenade					
D3S-301	D3S-608	Verano Dr	325				Grenade					
D3S-304	D3S-301	Verano Dr	325				Grenade					
D3S-514	D3S-510	Solana Dr	275				Grenade					
D3S-501	D3S-514	Solana Dr	315				Grenade					
D3S-201	D3S-501	Solana Dr	300				Grenade					
D3S-202	D3S-201	Solana Dr	300				Grenade					
E3S-103	E3S-102	Merrit Rd	305				Grenade					
E3S-101	E3S-103	Merrit Rd	305				Grenade					
E3S-101	E3S-105	Gordon Way	331				Grenade					
D3S-403	E3S-101	Gordon Way	324				Grenade					
D3S-403	D3S-402	Almond Dr	325				Grenade					
D3S-404	D3S-403	Almond Dr	193				Grenade					
F3S-417	F3S-416	Marvin Drive	220				Grenade					

1 = Grit

2 = Grease

3 = Liquified Grease

4 = Roots

5 = Other material

**Debris Severity** 

1 = clear

2 = Moderate

3 = Heavy

мн	мн	Location	Length between M/H's	Amount of H20 used	Debris Type	Debris Severity	Nozzle	FOG Segments	Comments :	Crews Initials	Date of Flushing	Time of Completion
F2S-612	F3S-417	Easement	230				Grenade					
F2S-606	F2S-608	Marvin Drive	270				Grenade					
F2S-606	F2S-612	Eleanor Drive	50				Grenade					
F2S-304	F2S-606	Eleanor Drive	330				Grenade					
F2S-308	F2S-309	Hawthorne Ave	310				Grenade					
F2S-307	F2S-308	Hawthorne Ave	310				Grenade					
F2S-306	F2S-307	Hawthorne Ave	315				Grenade					
G2S-314	G2S-311	Giffin Rd	377				Grenade					
G3S-101	G23-314	El Monte Ave	294				Grenade					
G3S-109	G2S-312	Shirlynn Ct	352				Grenade					
G3S-109	G3S-101	El Monte Ave	161				Grenade					
F4S-207	F4S-206	Sunshine Dr	260				Grenade					
F4S-208	F4S-207	Sunshine Dr	167				Grenade					
F4S-209	F4S-210	Sunshine Dr	236				Grenade					
F4S-209	F4S-208	Sunshine Dr	223				Grenade					
F4S-202	F4S-209	Sunshine Dr	207				Grenade					
F4S-203	F4S-202	Sunshine Dr	185				Grenade					
F4S-201	F4S-203	Sunshine Dr	350				Grenade					
F4S-103	F4S-201	Sunshine Dr	195				Grenade					
E4S-501	E4S-504	Arroyo Rd.	288				Grenade					
E4S-502	E4S-501	Arroyo Rd.	300				Grenade					
E4S-503	E4S-502	Arroyo Rd.	300				Grease	FOG				
E4S-602	E4S-503	Arroyo Rd.	298				Grenade					
E4S-603	E4S-602	Arroyo Rd.	305				Grenade					
H5S-607	H5S-606	Damian Way	250				Grenade					
H5S-605	H5S-607	Damian Way	265				Grenade					
I5S-111	I5S-110	Suffolk Ct	176				Grease	FOG				
I5S-111	I5S-201	Suffolk Way	485				Grease	FOG				
I5S-112	I5S-111	Suffolk Way	140				Grease	FOG				
I5S-112	I5S-114	Suffolk Way	145				Grease	FOG				
I5S-101	I5S-112	Eastwood Ct	130				Grease	FOG				
I5S-107	I5S-101	Eastwood Ct	197				Grease	FOG				

1 = Grit

2 = Grease

3 = Liquified Grease

4 = Roots

5 = Other material

**Debris Severity** 

1 = clear

2 = Moderate

3 = Heavy

мн	мн	Location	Length between M/H's	Amount of H20 used	Debris Type	Debris Severity	Nozzle	FOG Segments	Comments :	Crews Initials	Date of Flushing	Time of Completion
H2S-213	H2S-214	Bay Tree	142				Grease	FOG				
H2S-103	H2S-213	Bay Tree	350				Grease	FOG				
H2S-104	H2S-103	Bay Tree	222				Grease	FOG				
H2S-106	H2S-102	Bay Tree	196				Grease	FOG				
H2S-104	H2S-106	Bay Tree	226				Grease	FOG				
H2S-105	H2S-104	Deep Well	127				Grease	FOG				
G2S-406	H2S-105	Morningside	208				Grease	FOG				
G2S-403	G2S-510	Morningside	108				Grease	FOG				
G2S-401	G2S-403	Morningside	201				Grease	FOG				
G2S-401	G2S-407	Morningside	75				Grease	FOG				
G2S-401	G2S-402	Morningside	200				Grease	FOG				
G2S-406	G2S-407	Morningside	10				Grease	FOG				
G2S-405	G2S-406	Morningside	75				Grease	FOG				
G2S-512	G2S-405	Morningside	375				Grease	FOG				
G2S-501	G2S-512	Milverton	128				Grenade					
G2S-514	G2S-501	Milverton	224				Grenade					
G2S-515	G2S-513	Milverton	222				Grenade					
G2S-515	G2S-514	University	10				Grenade					
K6S-107	K6S-106	Bright Oaks	340				Grease	FOG				
K6S-108	K6S-107	Bright Oaks	307				Grease	FOG				
K6S-105	K6S-108	Bright Oaks	189				Grease	FOG				
J6S-412	K6S-105	Siesta Dr.	356				Grease	FOG				
J6S-413	J6S-412	Siesta Dr.	350				Grease	FOG				
J6S-413	J6S-507	Siesta Dr.	175				Grease	FOG				
J6S-504	K6S-201	Fremont/Julie	322				Grease	FOG				
J6S-510	J6S-504	Fremont/Julie	278				Grease	FOG				
J6S-509	J6S-510	Julie Lane	150				Grease	FOG				
J6S-509	J6S-508	Julie Lane	139				Grease	FOG				
J6S-508	J6S-507	Julie Lane	58				Grease	FOG				
J6S-204	J6S-509	Ranchita/Julie	400				Grease	FOG				
J6S-203	J6S-204	Ranchita Dr.	189				Grenade					
J6S-214	J6S-203	Ranchita Dr.	267				Grenade					

Debris Type:

1 = Grit

2 = Grease

3 = Liquified Grease

4 = Roots

5 = Other material

**Debris Severity** 

1 = clear

2 = Moderate

3 = Heavy

3 of 5

мн	мн	Location	Length between M/H's	Amount of H20 used	Debris Type	Debris Severity	Nozzle	FOG Segments	Comments :	Crews Initials	Date of Flushing	Time of Completion
J6S-215	J6S-214	Marlbarough Ave.	287				Grenade					
J6S-209	J6S-215	Marlbarough Ave.	275				Grenade					
F3S-601	G3S-302	S. Clark	313				Grenade		8 " main use 8" proofer / skid			
F3S-601	F3S-603	San Luis	347				Grenade					
F3S-605	F3S-601	S. Clark	322				Grenade		8 " main use 8" proofer / skid			
F3S-608	F3S-605	S. Clark	339				Grenade		8 " main use 8" proofer / skid			
F3S-305	F3S-608	S. Clark	248				Grenade		8 " main use 8" proofer / skid			
F3S-307	F3S-305	S. Clark	230				Grease	FOG	8 " main use 8" proofer / skid			
F3S-311	F3S-310	S. Clark	307				Grease	FOG				
F3S-311	F3S-307	S. Clark	263				Grease	FOG	8 " main use 8" proofer / skid			
F3S-303	F3S-311	S. Clark	274				Grease	FOG	8 " main use 8" proofer / skid			
E3S-611	F3S-303	S. Clark	286				Grease	FOG	8 " main use 8" proofer / skid			
E3S-608	E3S-611	S. Clark	280				Grease	FOG	8 " main use 8" proofer / skid			
E3S-606	E3S-608	El Monte	280				Grease	FOG	8 " main use 8" proofer / skid			
E2S-108	E2S-106	Mt. Hamilton Ave.	226				Grease	FOG				
L5S-105	L5S-106	Nottingham Way	52				Grenade		Use extension.			
L5S-102	L5S-105	Nottingham Way	165				Grenade					
L5S-101	L5S-102	Nottingham Way	25				Grenade					
L5S-101	L5S-118	Crooked Creek Dr.	144				Grease	FOG				
K5S-418	L5S-101	Montclaire Way	82				Grenade					
K5S-417	K5S-418	Montclaire Way	34				Grenade					
K5S-416	K5S-416	Montclaire Way	201				Grenade					
G3S-210	G3S-209	Los Parajos Ct.	170				Grenade					
G3S-304	G3S-210	Los Parajos Ct.	338				Grenade					
H3S-114	H3S-209	University Ave.	296				Grenade					
I5S-607	I5S-608	Portland Ave.	184				Grease	FOG				
H3S-303	H3S-311	Campbell Ave.	345				Grenade					
M5S-202	M5S-206	Kent Dr.	230				Grease	FOG				
M5S-201	M5S-202	Kent Dr.	138				Grease	FOG				
L5S-512	M5S-201	Kent Dr.	132				Grease	FOG				
L5S-509	L5S-512	Scott Ln.	438				Grease	FOG				
F2S-303	F2S-209	Pepper Dr.	200				Grenade					

Debris Type:

1 = Grit

2 = Grease

3 = Liquified Grease

4 = Roots

5 = Other material

**Debris Severity** 

1 = clear

2 = Moderate

3 = Heavy

4 of 5

MH	мн	Location	between	Amount of H20 used	Debris Type	Debris Severity	Nozzle	FOG Segments	Comments :	Crews Initials	Date of Flushing	Time of Completion
I4S-613	J4S-311	Manor Way	213				Grease	FOG				
I4S-612	I4S-613	Clinton Rd.	133				Grease	FOG				
I4S-601	I4S-612	Altos Oaks Dr.	295				Grease	FOG				
I4S-607	I4S-601	Altos Oaks Dr.	21				Grease	FOG				
I4S-608	I4S-607	Golden Way	354				Grease	FOG				
I4S-307	I4S-608	Golden Way	333				Grease	FOG				
I4S-308	I4S-307	Golden Way	103				Grease	FOG				
		TOTAL FOOTAGE										

started:	Supervisor Signature: Date:
90-day flushing date completed:	Superintendent
Comments or follow up needed: Striketh televised in Summer 2006 per MAR and B	through on line segments that were root-foamed in Summer 2006. Lines will be BJM.

### Sample observed results:

**Type of Debris** - 1, 2, 3 would be grit, grease and liquified grease

Severity of Debris - 1, 2, 3

would indicate no grit, moderate grease and heavy liquified grease

Debris Type:

1 = Grit

2 = Grease

3 = Liquified Grease

90-day flushing date

4 = Roots

5 = Other material

<u>Debris Severity</u> 1 = clear

2 = Moderate

3 = Heavy

**Appendix C: Operation and Maintenance Program Element Supporting Documents** 

Appendix C – Document 4
Equipment Inventory



# Equipment and Spare Parts Inventory – critical parts marked with an \* Equipment and Vehicles

Description	Year	Use	Typical Useful Life (years)	Estimated Replacement Year
Tractor/Backhoe	2000	Sewer repairs	15	FY14-15
Flushing Truck (Jetter)	2003	Sewer flushing	10	FY14-15
*Vac-Con Sewer Cleaner (Combination Jet/Vacuum)	2011	Sewer flushing/vacuuming	10	FY20-21
Dump Truck (2-Yard)	2006	Haul sewer debris	10	FY16-17
Sewer Supervisor Truck	2011	Supervisor vehicle	10	FY20-21
Service Truck	2012	24-hour standby vehicle	5	FY17-18
Pickup Truck	2004	Sewer service truck	10	FY14-15
Compactor/Rammer	NA	Sewer trench compaction	10	FY15-16
Gas Generator	2007	Portable power for hand tools and lighting	5	FY15-16
Sectional Rodder	2007	Root removal from sewer lines	10	FY14-15
Lateral Rodder (2)	2011	Sewer lateral and easement rodding	5	FY15-16
Root Cutters (2)	2012	Sewer pipe cleaning	5	FY16-17
CCTV Lateral Camera	2011	Televising sewer laterals	5	FY16-17
*Portable Trash Pumps (2)	2002	Sewer bypass pump	10	FY12-13
Mobile Radios (12)	2009	Field vehicle communication	5	FY14-15
Gas Detection Monitor (4)	2010	Confined space entry	10	FY17-18
Safety Tripod	1995	Equipment repair at pump stations	10	FY16-17

# **Spare Parts**

- 1 manhole lid
- 25 feet 6" PVC pipe
- \*2-inch Lay flat piping, 600 feet
- \*Hose, valves, and heads for maintenance and emergency response equipment



**Appendix C: Operation and Maintenance Program Element Supporting Documents** 

Appendix C – Document 5 PG&E Safety Tips brochure



En una emergencia de gas natural, llame al 911 y a PG&E al 1-800-743-5000 de inmediato.

# Consejos de seguridad para cuando se limpia una tubería de drenaje secundaria

En la actualidad, la práctica en áreas urba nas es instalar nuevas líneas de servicios públicos (gas, electricidad, teléfono y televisión) por medio de perforaciones direccionales. Esto evita causar daños a las aceras, patios y áreas verdes. Las líneas secundarias de drenaje dentro de las propiedades privadas en general no son marcadas por Underground Service Alert (USA) y es posible que no se detecten durante las perforaciones. La consecuencia no intencionada es que una línea del servicio público puede perforar o atravesar directamente una línea secundaria de drenaje en lo que se conoce como "perforación cruzada." (Ver fotografía.)

Una perforación cruzada en una tubería de drenaje secundaria impedirá el flujo y puede eventualmente llegar a bloquearse. Un trabajador que intenta desbloquearla puede dañar una línea de servicio público accidentalmente. Para tuberías de gas natural, la pérdida de servicio puede no ser evidente de inmediato y el gas podría migrar a través de la tubería secundaria y concentrarse en las tuberías de drenaje y estructuras aledañas.

Para prevenir esta situación potencialmente peligrosa, tome en cuenta los siguientes consejos:

- Antes de limpiar. Fíjese si hay árboles o plantas que pudieran estar causando la obstrucción. Si no hay ninguno, pregunte al dueño si se han hecho obras de servicios públicos recientemente en el área que pudieran haber afectado las tuberías de drenaie. En caso afirmativo, usted debe:
- Estar consciente que una perforación cruzada puede ser la causa del bloqueo.
- Si tiene acceso a herramientas de lo calización de líneas de servicios públicos, úselas para encontrar las tuberías del servicio de gas y las tuberías secundarias.
- Si cuenta con un dispositivo de inspección por video para el interior de tuberías, o tiene acceso a uno, úselo para evaluar el bloqueo.
- Durante la limpieza. Use primero el equipo menos invasivo (serpiente de plomería) y conforme se vava adentrando fíjese si la resistencia que siente en la obstrucción se asemeja a una raíz de árbol u otra obstrucción común.
- Después de la limpieza. Las tuberías de gas natural por lo general son de plástico. Si usa una herramienta para cortar, fíjese si la sierra tiene pedazos de plástico coloramarillo o anaraniado cuando la retira. Fíjese si salen burbujas del punto donde entró con el equipo para cortar o en el inodoro y/o utilice un medidor de gas combustible (CGI por sus siglas en inglés) u otro equipo de detección de gas, si tiene uno disponible.

Si sospecha que hay una fuga de gas, advierta de inmediato a todos los habitantes y evacúe el área. No use una flama o un dispositivo eléctrico, ya que una chispa puede incendiar el gas. Desde un lugar seguro, llame al 911 y a PGE de inmediato al 1-800-743-5000.

# Electric Company Pacific Gas and

104 Bridge Road Salisbury, MA 01952

# atural of

and Plumbers es ewer

Cleaners, for Drain Cleaners, Tips





# Gas Intersecting Beware

Safety Tips for Drain Cleaners, Sewer Cleaners, and Plumbers

Pacific Gas and Electric Company

Cuando las tuberías de gas natural se intersectan con las tuberías de drenaje

Consejos de seguridad para plomeros, limpiadores de drenajes y limpiadores de alcantarillados

In a natural gas emergency call 911 and PG&E at 1-800-743-5000 immediately.

En una emergencia de gas natural, llame al 911 y a PG&E al 1-800-743-5000 de inmediato.

In a natural gas emergency call 911 and PG&E at 1-800-743-5000 immediately.

# When Natural Gas Lines **Intersect Sewer Lines**

# Safety Tips for Cleaning Out a Sewer Lateral

The current practice in urban areas is to directional-bore new utility lines (gas, electric, telephone, and cable TV). This avoids damage to sidewalks, patios, and landscapes. Sewer laterals on private property are not typically marked by Underground Service Alert (USA) and can go undetected during boring. The unintentional result is that

a utility line can be bored or pierced directly through a sewer lateral in what is known as a "cross bore." (See photo.)

A cross bore in a sewer lateral will impede flow and lead to eventual blockage. A worker who attempts to remove the blockage can accidentally cut the utility line. For natural gas lines, the loss of service may not be immediately apparent, and gas can migrate through the lateral and concentrate in sewer lines and nearby structures.

To prevent this potentially hazardous situation, consider the following tips:

- Before Cleaning. Look for trees or landscaping that could be causing the obstruction. If there are none, ask the owner if there has been any recent utility work in the area that could have affected sewer lines; if so, you should:
  - Be aware that a cross bore may be causing the blockage.
  - If you have access to utility line locating tools, use them to find laterals and gas service lines.
- If you own or can obtain access to an inline video inspection device, use it to assess the blockage.
- During Cleaning. Use the least invasive equipment (snake) first, and as you go, feel for resistance that does not resemble a tree root or other common obstruction.
- After Cleaning. Natural gas utility lines are typically plastic. If you use a cutting tool, look for yellow or orange plastic on the blades when you withdraw it. Watch for bubbles escaping from the entry point of the cutting equipment or toilet and/or use a combustible gas indicator (CGI) or other gas detection equipment, if available.

If you suspect a gas leak, immediately warn all inhabitants and evacuate the area. Do not use a flame or anything electrical, as a spark could ignite the gas. From a safe location call 911 and PG&E immediately at 1-800-743-5000.

If you suspect a cross bore, call PG&E at 1-800-743-5000.

If you suspect a natural gas leak, call 911 and PG&E at 1-800-743-5000 immediately.

Please review this safety brochure carefully and share it with your employees or coworkers. Consider posting it in common areas such as your meeting room, break room, garage, or work trailer.

# Don't Rely Solely on Your Nose to Detect a Natural Gas Leak

PG&E adds a distinctive, sulfur-like odor to natural gas to assist in the detection of natural gas leaks. However, in some instances you may not be able to detect the odorant, or the gas can be "stripped" of its odor.

You may not be able to use your sense of smell to detect the presence of gas if you have a diminished sense of smell, have been exposed to the same odor for too long, or the odor is being masked by other odors. You also may not be able to use your sense of smell to detect the presence of gas due to chemical and physical processes that have stripped some or all of the odorant from the gas. This is known as "odor fade." Be sure to rely on your eyes and ears (not just your nose) to detect the warning signs of a gas leak.

If you suspect a gas leak, call 911 and PG&E at 800-743-5000 immediately.

# **Natural Gas Leak Warning Signs**

Be alert for any of these gas leak warning signs:

- The distinctive odor of natural gas
- A hissing, whistling, or roaring sound
- Dead or dying vegetation in an otherwise moist area over or near a gas pipeline
- Dirt being blown into the air
- Continual bubbling in water
- A damaged connection to a gas appliance
- A fire or explosion nearby
- Exposed pipeline after an earthquake, fire, flood, or other disaster

# Other Gas Safety Tips for Plumbers and HVAC Workers

- When installing gas appliances or equipment, follow the manufacturer's instructions in accordance with the local code authority.
- Do NOT purge the contents of a gas line into an enclosed space. Any purging of a gas line should only be done in a well-ventilated area or by venting the contents to the outside atmosphere.
- Always use a combustible gas indicator (CGI) or other gas detection equipment during purging operations or when otherwise working on or around gas piping systems.

If you suspect a gas leak, call 911 and PG&E at 800-743-5000 immediately.



Know what's **below. Call** before you dig.

# Some Gas Leak Warning Signs



Si sospecha que hay una perforación cruzada, llame a PG&E al 1-800-743-5000.

Si sospecha que hay una fuga de gas natural, llame al 911 y a PG&E al 1-800-743-5000 de inmediato.

Por favor repase este folleto de seguridad con cuidado y compártalo con sus empleados o los compañeros de trabajo. Considere colocarlo en áreas comunes como en su salón de reuniones, la sala de descanso, el taller o el tráiler de trabajo.

# No confie solamente de su olfato para detectar una fuga de gas natural

PG&E agrega al gas natural un olor inconfundible similar al azufre para ayudarle a detectar una fuga de gas natural. Sin embargo, en algunas situaciones es posible que no pueda detectar este olor o que el gas haya perdido su olor.

Es posible que no pueda usar su sentido del olfato para detectar la presencia de gas si usted tiene un sentido del olor disminuido, ha sido expuesto al olor durante demasiado tiempo o si el olor es ocultado por otros olores. También es posible que no pueda usar su sentido del olfato para detectar la presencia del gas si algún proceso químico o físico haya eliminado el olor del gas. A esto se le conoce como "pérdida del olor." Asegúrese de usar también sus ojos y sus oídos (no sólo su nariz) para detectar las señales de advertencia de una fuga de gas.

Si sospecha que hay una fuga de gas, llame al 911 y a PG&E al 800-743-5000 de inmediato.



Determina lo que está bajo tierra. Llama antes de excavar.

# Indicaciones de una fuga de gas



# Señales de advertencia de una fuga de gas

NO confíe solamente en su sentido del olfato para detectar la presencia de gas natural.

Esté atento a cualquiera de estas señales de advertencia de una fuga de gas:

- El olor inconfundible del gas natural
- Un sonido de siseo, silbido o rugido
- Vegetación muerta o que se esté muriendo en un área que generalmente está húmeda, sobre o cerca de una línea de gas
- Tierra que se levanta en el aire
- Burbujeo continuo en el agua
- Una conexión dañada de un aparato electrodoméstico de gas
- Un fuego o una explosión cercana
- Tubería expuesta después de un terremoto, incendio, inundación u otro desastre

# Otros consejos de seguridad sobre el gas para plomeros y trabajadores de HVAC

- Cuando se instalen aparatos o equipos electrodomésticos de gas, siga las instrucciones del fabricante de acuerdo con los códigos locales.
- NO purgue el contenido de una tubería de gas en un espacio confinado. Cualquier purga de una tubería de gas debe llevarse a cabo en una área bien ventilada o liberando el contenido a la atmósfera exterior.
- Siempre utilice un medidor de gas combustible (CGI por sus siglas en inglés) u otro equipo de detección de gas durante las operaciones de purga o cuando se esté trabajando con o alrededor de sistemas de tuberías de gas.

Si sospecha que hay una fuga de gas, llame al 911 y a PG&E al 1-800-743-5000 de inmediato.

To order additional FREE copies of this brochure, go to

Para ordenar cop

www.pge.com/myhome/edusafety/gaselectricsafety/sewercleaningsafety.

www.pge.com/myhor

Para ordenar copias adicionales GRATUITAS de este folleto, vaya a www.pge.com/myhome/edusafety/gaselectricsafety/sewercleaningsafety.

# Appendix D Design and Performance Provisions Element Supporting Documents

# Appendix D: Design and Performance Provisions Element Supporting Documents

# **Appendix D Documents**

- 1. Table of Contents of the City's Standard Specifications and Plans (January 2012 Edition)
- 2. List of Drawings in the City's Standard Plans (May 2010 Edition)

# CITY OF LOS ALTOS STANDARD GUIDANCE SPECIFICATIONS TABLE OF CONTENTS January 2012

# **General Provisions**

(To be included with all construction contracts.)

Section #	Description	Page
Section 1	Definitions and Terms	1
Section 2	Proposal Requirements and Conditions	6
Section 3	Award and Execution of Contract	10
Section 4	Scope of Work	12
Section 5	Control of Work	16
Section 6	Control of Materials	27
Section 7	Legal Relations and Responsibility	33
Section 8	Prosecution and Progress	55
Section 9	Measurement and Payment	65
Section 10	Caltrans Specifications	71

# **Guidance Technical Specifications**

(These guidance specifications are general city requirements. They shall be incorporated into project specific technical specifications. The city utilizes the latest edition of the California Department of Transportation Standard Specifications and the American Public Works Association Standard Specifications for Public Works for Construction (Green Book).)

<u>Section</u>	on # Description		<u>Page</u>
	Ola antono and Omelahi		
1	Clearing and Grubbin	ng	
1-01	General		72
1-02	Materials		72
1-03	Construction		72
2	Earthwork and Gradi	ng	
2-01	General		73
2-02	Materials		73
2-03	Construction		74
2-04	Testing		74
3	Aggregate Base and	Subbase	
3-01	General		75
3-02	Materials		75
3-03	Construction		75
3-04	Testing		75

# Guidance Technical Specifications (cont.)

Section #	Description	Page
4 Asp 4-01 4-02 4-03 4-04	phalt Paving and Surfacing General Materials Construction Testing	76 76 77 78
5 Slu 5-01 5-02 5-03 5-04	rry Seal General Materials Construction Testing	80 80 81 84
6 Sea 6-01 6-02 6-03	al Coat  General  Materials  Construction	85 85 85
7 Co 7-01 7-02 7-03	ncrete General Materials Construction	87 87 88
8 Tre 8-01 8-02 8-03	ench Excavation, Backfill and Resurfacing General Materials Construction	93 93 95
9 Sto 9-01 9-02 9-03	orm Drain General Materials Construction	102 102 104
10 Sai 10-01 10-02 10-03 10-04	nitary Sewers General Materials Construction Testing	106 106 107 109

# Guidance Technical Specifications (cont.)

<u>Sectio</u>	n# Description	Page
<b>11</b> 11-01 11-02 11-03	Adjusting Manholes, Valve Covers and Other Surface Facilities General Materials Construction	111 111 111
<b>12</b> 12-01 12-02 12-03	Roadway Markings General Materials Construction	112 112 113
13 13-01 13-02 13-03	Barricades, Guardrails and Headerboards General Materials Construction	117 117 117
<b>14</b> 14-01 14-02 14-03	Monuments General Materials Construction	119 119 119
<b>15</b> 15-01 15-02 15-03	Sign Installation General Materials Construction	120 120 120
16 16-01 16-02 16-03 16-04	Irrigation System General Materials Construction Testing	121 121 123 130
<b>17</b> 17-01 17-02 17-03	Lighting and Electrical Systems  General  Materials  Construction	131 131 135
<b>18</b> 18-01 18-02 18-03	Standard Parking Stalls and Requirements  General  Materials  Construction	139 139 139

# Technical Specifications (cont.)

<u>Sectio</u>	n# Description	Page
<b>19</b> 19-01	ADA Parking Stall and Requirements General	141
<b>20</b> 20-01 20-02 20-03	Stormwater Pollution Prevention General Materials Construction	142 142 143
21 21-01 21-02 21-03	Street Trees General Materials Construction	147 147 148
22 22-01 22-02 22-03	Sewer System Root Foaming General Materials Construction	151 154 155
23 23-01 23-02 23-03	Sewer System TV Inspection General Materials Construction	158 160 160
24 24-01 24-02 24-03	Turf Renovation General Materials Construction	166 166 166
25 25-01 25-02 25-03	Park and Downtown Appurtenances General Materials Construction	168 168 170
<b>26</b> 26-01 26-02 26-03	Mazes  General  Materials  Construction	171 171 172

# Technical Specifications (cont.)

Section #	Description	Page
27 Ori	namental Iron Fences	
27-01	General	173
27-02	Materials	173
27-03	Construction	174
28 Te	nnis and Basketball Court Resurfacing	
28-01	General	176
28-02	Materials	176
28-03	Construction	176

# **STANDARD DETAILS**

# **TABLE OF CONTENTS**

# **SURFACE**

Drawing Number	Drawing Description
SU-1	Minimum Street Standard for Residential and Private Streets
SU-2	Minimum Street Standard for Public Cul-De-Sac
SU-3	Downtown Type 'A' Sidewalk
SU-4	Downtown Type 'B' Sidewalk
SU-5	Duck-Out Parking Detail
SU-6	Vertical And Rolled Curb and Gutter
SU-7	Vertical Curb, Asphalt Concrete Berm, and Curb Stamp
SU-8	Sidewalk Cross-Section
SU-9	Driveway Cross-Section
SU-10	Driveway Detail with Planter Strip and Detached Sidewalk
SU-11	Driveway Detail with Attached Sidewalk
SU-12	Street Intersection Valley Gutter and Concrete Apron
SU-13	Street Barricade
SU-14	Survey Monument
SU-15	Street Sign
SU-16	Combined Stop Sign & Street Sign
SU-17	Stop, Warning, and Regulatory Signs
SU-18	Temporary Pedestrian Safety Tunnel
SU-19	Trench Paving, Backfill and Pipe Bedding Sections
SU-20	Shoulder Paving Policy
SU-21	Vertical and Rolled Curb Detail at Driveway Entrance
SU-22	Parking Stall Details
SU-23	ADA Parking Stall Detail

# **STORM DRAIN**

<b>Drawing Number</b>	Drawing Description
SD-1	Storm Drain Manhole (Concentric Cone)
SD-2	Storm Manhole Frame and Cover
SD-3	Storm Manhole Base with Branches
SD-4	Curb Inlet
SD-5	Curb Inlet Gutter Depression
SD-6	3' x 3' Storm Drain Inlet
SD-7	3' X 3' Inlet and Standard Curb Inlet Frame and Grate
SD-8	2' x 2' Storm Drain Inlet
SD-9	2' x 2' Storm Drain Inlet Frame and Grate

# **STANDARD DETAILS**

(cont.)

# **SANITARY SEWER**

<b>Drawing Number</b>	Drawing Description
SS-1	Sanitary Sewer Manhole (Concentric Cone)
SS-2	Sanitary Sewer Manhole (Outside Drop)
SS-3	Sanitary Sewer Manhole Frame and Cover
SS-4	Sanitary Sewer Manhole Base with Branches
SS-5	Sewer Lateral and Sewer Riser
SS-6	Sewer Main Clean-Out
SS-7	Sewer Tap
SS-8	Sewer Lateral Division of Responsibility

# **STREET LIGHTING**

Drawing Number	Drawing Description
SL-1	Electrolier
SL-2A	Electrolier Pole Base Details (Sheet 1 of 2)
SL-2B	Electrolier Pole Base Details (Sheet 2 of 2)
SL-3	Pull Box
SL-4	Downtown Decorative Electrolier
SL-5	Park Electrolier
SL-6	Bollard Light Detail

# **LANDSCAPING AND IRRIGATION**

<b>Drawing Number</b>	Drawing Description
LI-1	Tree Planting and Staking
LI-2	Backflow Prevention Device
LI-3	Backflow Prevention Enclosure
LI-4	Litter Receptacle
LI-5	Picnic Table
LI-6	Park Bench
LI-7	Downtown Bench
LI-8	Park Grill
LI-9	Fixed Bollard
LI-10	Removable Bollard
LI-11	Bicycle Rack Details and Installation Plans
LI-12	Wood Maze Details

# **EROSION AND SEDIMENT CONTROL**

<b>Drawing Number</b>	Drawing Description
EC-1	Typical Erosion and Sediment Control at Single Family Construction Site
EC-2	Stabilized Construction Site Entrance
EC-3	Silt Fence
FC-4	Straw Rolls



# Appendix E Overflow Emergency Response Plan Element Supporting Documents

# **Appendix E: Overflow Emergency Response Plan Element Supporting Documents**

# **Appendix E Documents**

- 1. Public Works Department Sanitary Sewer Overflow Response Plan
- 2. Maintenance Division Sanitary Sewer Overflow Response Operational Guidelines
- 3. Maintenance Division Standard Operating Procedures for Sewer Pump Station Failure

Appendix E – Document 1
Public Works Department Sanitary Sewer
Overflow Response Plan





# Maintenance Services Department

# SANITARY SEWER OVERFLOW RESPONSE PLAN

EFFECTIVE DATE: February 12, 2015

Kishor Prasad

Maintenance Services Manager

### I. AUTHORITY

The purpose of this Sanitary Sewer Overflow Response Plan is to ensure that the City of Los Altos Maintenance Services Department personnel follow established guidelines in containing, cleaning up, decontaminating and reporting sanitary sewer spills which occur within the City of Los Altos service area. The City of Los Altos will follow reporting procedures in regards to sewer spills as set forth by Proposition 65 and California Code of Regulations Title 19.

## II. GENERAL

The Sewer Overflow Response Plan (SORP) is designed to ensure that every report of a confirmed sewage overflow is immediately dispatched to the appropriate crews so that the effects of the overflow can be minimized with respect to impacts to public health and adverse effects on beneficial uses and water quality of surface waters and customer service. The SORP further includes provisions to ensure safety pursuant to the directions provided by the San Francisco Bay Regional Water Quality Control Board and that notification and reporting is made to the appropriate local, state and federal authorities. For purposes of this SORP, "confirmed sewage spill" is also sometimes referred to as "sewer overflow," "overflow," or "SSO." The effective date of this plan is February 12, 2015.

## A. Objectives

The primary objectives of the SORP are to protect public health and the environment, satisfy regulatory agencies and waste discharge permit conditions that address procedures for managing sewer overflows, and minimize risk of enforcement actions against the City of Los Altos.

Additional objectives of the SORP are as follows:

- □ Provide appropriate customer service;
- □ Protect wastewater treatment plant and collection system personnel;
- □ Protect the collection system, wastewater treatment facilities, and all appurtenances;
- Protect private and public property beyond the collection and treatment facilities.

This plan shall not supersede existing emergency plans or standard operating procedures (SOPs) unless directed by City of Los Altos Maintenance Services Manager.

# B. Organization of Plan

The key elements of the SORP are addressed individually as follows:

Section III Overflow Response Procedure Section IV Public Advisory Procedure Regulatory Agency Notification Plan Section V Section VI SSO Reporting (CIWQS) Water Quality Monitoring Requirements Section VII Section VIII Record Keeping Media Notification Procedure Section IX Section X Distribution and Maintenance of SORP

# C. SSO Tracking

The procedure to track the frequency and location of SSOs shall comply with current Federal, State and local regulations.

### III. OVERFLOW RESPONSE PROCEDURE

The Overflow Response Procedure presents a strategy for City of Los Altos to mobilize labor, materials, tools and equipment to correct or repair any condition that may cause or contribute to an unpermitted discharge. The plan considers a wide range of potential system failures that could create an overflow to surface waters, land or buildings.

# A. Receipt of Information Regarding an SSO

An overflow may be detected by system employees or by others. The Maintenance Services Department at the Municipal Service Center (MSC) (650/947-2785) is primarily responsible for receiving phone calls from the public of possible sewer overflows from the wastewater collection system, and for forwarding work orders to the sewer personnel.

Generally, telephone calls from the public reporting possible sewer overflows are received by an office assistant at the MSC (650/947-2785) Monday through Friday from 8:00 am to 5:00 pm. The Los Altos Police Department Dispatch Center (650/947-2770) receives after-hours emergency sewer calls and notifies our sewer standby personnel for immediate response. The emergency phone line is staffed 24 hours per day, every day of the year. The Police Department will notify sewer standby personnel at (650) 399-5480.

- 1. The office assistant, communications dispatcher or whoever receives the sewer call should obtain all relevant information available regarding the overflow including:
  - a. Time and date call was received
  - b. Specific location
  - c. Description of problem
  - d. Time possible overflow was noticed by the caller
  - e. Caller's name and phone number
  - f. Observations of the caller (e.g., odor, duration, back or front of property)
  - g. Other relevant information that will enable the responding investigator and crews, if required, to quickly locate, assess and stop the overflow.
  - h. The telephone operator then records the overflow information and creates a work order for assignment to sewer personnel.
- 2. Pump station failures are monitored and received by Communication Center at the Los Altos Police Department. The dispatcher on duty shall immediately convey all information regarding alarms to the Municipal Service Center during regular hours and to the sewer on-call personnel during after-hours to initiate the investigation.
- 3. Sewer overflows detected by any personnel in the course of their normal duties shall be reported immediately to the MSC. Dispatching personnel should record all relevant overflow information and dispatch additional response crews, as needed.
- 4. Sewer personnel shall confirm the overflow. Until verified, the report of a possible spill will not be referred to as a "sewer overflow."
- 5. Sewer personnel should complete an Overflow Report form within 24 hours of the sewer investigator's confirmation. Maintenance Services Manager is responsible for reviewing, updating and signing the final Overflow Report.

# B. Dispatch of Appropriate Crews to Site of Sanitary Sewer Overflow

Crews and equipment shall be available to respond immediately to any SSO locations. Crews will be dispatched to any site of a reported SSO immediately. Also, additional maintenance personnel shall be "on call" should extra crews be needed.

# 1. Dispatching Crews

- Dispatchers should receive notification of sewer overflows as outlined in Section A "Receipt of Information Regarding an SSO" and dispatch a sewer investigator and/or the appropriate crews and resources as required.
- □ Dispatchers shall notify the appropriate manager or supervisor by cell phone or public works radio regarding sewer overflows and field crew locations.

### 2. Crew Instructions and Work Orders

- Responding crews should be dispatched by cell phone or public works radio. Sewer personnel should receive instructions from the initial responder or their supervisors regarding appropriate crews, materials, supplies, and equipment needed.
- Dispatchers shall ensure that the entire message has been received and acknowledged by the crews who were dispatched. All standard communications procedures should be followed. All employees being dispatched to the site of an SSO shall proceed immediately to the site of the overflow. Any delays or conflicts in assignments must be immediately reported to the supervisor for resolution.
- Response crews should in all cases report their findings, including possible damage to private and public property, to Sewer Supervisor immediately upon making their investigation. If Maintenance Services Manager has not received findings from the field crew within one hour, Maintenance Services Manager shall contact the response crew to determine the status of the investigation.

#### 3. Additional Resources

- □ Sewer Maintenance Services Manager should receive and shall convey to appropriate parties requests for additional personnel, material, supplies, and equipment from crews working at the site of a sewer overflow.
- 4. Preliminary Assessment of Damage to Private and Public Property
  - The focus is to resolve the problem. The response crews should use discretion in assisting the property owner/occupant as reasonably as they can to avoid inflicting further damage to private property. Be aware that the Maintenance Services Department could face increased liability for any further damages inflicted to private property during such assistance. With property owner's permission, the response crew shall enter private property for purposes of assessing damage. Appropriate still photographs and video footage, if possible, should be taken of the outdoor area of the sewer overflow and impacted area in order to thoroughly document the nature and extent of impacts. Available photographs are to be forwarded to Maintenance Services Manager for filing with the Overflow Report.

### 5. Field Supervision and Inspection

- ☐ The supervisor of the sewer division personnel, who confirmed the sewer overflow, should visit the site of the overflow, if possible, to ensure that provisions of this overflow response plan and other directives are met.
- ☐ The supervisor is responsible for confirming that the Overflow Report was provided to Maintenance Services Manager within the specified time.

# 6. Coordination with Hazardous Material Response

- Upon arrival at the scene of a sewer overflow, should a suspicious substance (e.g., oil sheen, foamy residue) be found on the ground surface, or should a suspicious odor (e.g., gasoline) not common to the sewer system be detected, the sewer investigator or response crew should immediately contact the supervisor for guidance before taking further action.
- □ Should the supervisor determine the need to alert the hazardous material response team, the sewer investigator or crew shall await the arrival of the Fire Department to take over the scene. Remember that any vehicle engine, portable pump or open flame (e.g., cigarette lighter) can provide the ignition for an explosion or fire should flammable fluids or vapors are present. Keep a safe distance and observe caution until assistance arrives.
- Only when that authority determines it is safe and appropriate for the sewer investigator and crew to proceed can they then proceed under the SORP with the containment, clean-up activities and correction.

## C. Overflow Correction, Containment, and Clean-Up

Sanitary Sewer Overflows (SSO) of various volumes occur from time to time in spite of concerted prevention efforts. Spills may result from blocked sewers, pipe failures, or mechanical malfunctions among other natural or man-made causes. City of Los Altos is constantly on alert and should be ready to respond upon notification and confirmation of an overflow.

This section describes specific actions to be performed by the crews during an SSO.

The objectives of these actions are:

☐ To protect public health, environment and property from sewage overflows and restore surrounding area back to normal as soon as possible;

- ☐ To establish perimeters and control zones with appropriate traffic cones and barricades, vehicles or use of natural topography (e.g., hills, berms);
- ☐ To promptly notify the regulatory agency's communication center of preliminary overflow information and potential impacts;
- ☐ To contain and remove the sewer overflow to the maximum extent possible including preventing the discharge of sewage into surface waters; and
- ☐ To minimize the City of Los Altos exposure to any regulatory agency penalties and fines.

Under most circumstances, City of Los Altos will handle all response actions with its own maintenance forces. They have the skills and experience to respond rapidly and in the most appropriate manner. An important issue with respect to an emergency response is to ensure that the temporary actions necessary to divert flows and repair the problem do not produce a problem elsewhere in the system. For example, repair of a force main could require the temporary shutdown of the pump station and diversion of the flow at an upstream location. If the closure is not handled properly, sewage system back-ups may create other overflows.

Circumstances may arise when the City of Los Altos could benefit from the support of private-sector construction assistance. This may be true in the case of large diameter pipes buried to depths requiring shoring and dewatering should excavation be required. The City of Los Altos may also choose to use private contractors for open excavation operations that might exceed one day to complete.

# 1. Responsibilities of Response Crew Upon Arrival

It is the responsibility of the first personnel who arrive at the site of a sewer overflow to protect the health and safety of the public by mitigating the impact of the overflow to the extent possible. Should the overflow not be the responsibility of City of Los Altos but there is imminent danger to public health, public or private property, or to the quality of waters of the United States, then prudent emergency action should be taken until the responsible party assumes responsibility and provide actions. Upon arrival at an SSO, the response crew should do the following:

- □ Determine the cause of the overflow, e.g. sewer line blockage, pump station mechanical or electrical failure, sewer line break, etc.;
- ☐ Identify and request, if necessary, assistance or additional resources to correct the overflow or to assist in the determine of its cause;
- Determine if private property is impacted. If yes, the dispatcher should be informed and shall notify the

Santa Clara County Department of Environmental Health at (408) 918-3400.

- ☐ Take immediate steps to stop the overflow, e.g. relieve pipeline blockage, manually operate pump station controls, repair pipe, etc.
- □ Request additional personnel, materials, supplies, or equipment, if necessary that will expedite and minimize the impact of the overflow.

### 2. Initial Measures for Containment

Sewer personnel shall initiate these measures to contain the overflowing sewage and recover where possible sewage which has already been discharged, minimizing impact to public health or the environment.

- □ Determine the immediate destination of the overflow, e.g. storm drain, street curb gutter, body of water, creek bed, etc.;
- ☐ Identify and request the necessary materials and equipment to contain or isolate the overflow, if not readily available; and
- ☐ Take immediate steps to contain the overflow, e.g., block or bag storm drains, recover through vacuum truck, divert into downstream manhole, etc.

# 3. Sampling and Lab Tests

Samples should be collected as soon as possible. Call the City's approved water quality testing laboratory and request that samples are taken at the spill location.

- □ Samples should be taken 500 feet upstream of the spill and 500 and 1000 feet downstream.
- □ Ask the lab to test for total coliform.
- ☐ If unacceptable levels are observed, continue composite sampling until coliform/BOD levels are within permitted limits.

# 4. Additional Measures Under Potentially Prolonged Overflow Conditions

In the event of a prolonged sewer line blockage or a sewer line collapse, a determination should be made to set up a portable by-pass pumping operation around the obstruction.

□ Appropriate measures shall be taken to determine the proper size and number of pumps required to effectively handle the sewage flow.

- □ Continuous or periodic monitoring of the by-pass pumping operation shall be implemented as required.
- □ Regulatory agency issues shall be addressed in conjunction with emergency repairs.

# 5. Cleanup

Sewer overflow sites are to be thoroughly cleaned after an overflow. No readily identified residue (e.g., sewage solids, papers, rags, plastics, rubber products) is to remain.

- ☐ Where practical, the area is to be thoroughly flushed and cleaned of any sewage or wash-down water. Solids and debris are to be flushed, swept, raked, picked-up, and transported for proper disposal.
- ☐ The overflow site is to be secured to prevent contact by members of the public until the site has been thoroughly cleaned. Posting if required should be undertaken pursuant to Section IV.
- □ Where appropriate, the overflow site is to be disinfected and deodorized.
- □ Where sewage has resulted in ponding, the pond should be pumped dry and the residue disposed in accordance with applicable regulations and policies.
- ☐ If a ponded area contains sewage that cannot be pumped dry, it may be treated with bleach. If sewage has discharged into a body of water that may contain fish or other aquatic life, bleach or other appropriate disinfectant should not be applied and the California Department of Fish and Wildlife should be contacted for specific instructions.
- □ Use of portable aerators may be required where complete recovery of sewage is not practical and where severe oxygen depletion in existing surface water is expected.

# D. Overflow Report

For City of Los Altos and Los Altos service area in Santa Clara County, the Sewer Supervisor or sewer staff shall complete an overflow report. Information regarding the sewer overflow should include the following:

☐ Indication that the sewage overflow had reached surface waters, i.e., all overflows where sewage was observed running to surface waters, or there was obvious indication (e.g. sewage residue) that sewage flowed to surface waters; and

- ☐ Indication that the sewage overflow had not reached surface waters. Guidance in characterizing these overflows to include:
  - a. Sewage overflows to covered storm drains (with no public access) where personnel verify, by inspection, that the entire volume is contained in a sump or impoundment and where complete clean-up occurs leaving no residue.
  - b. Preplanned or emergency maintenance jobs involving bypass pumping if access by the public to a bypass channel is restricted and subsequent complete clean-up occurs leaving no residue (Any preplanned bypass under these circumstances will not be considered an overflow.); and
  - c. Overflows where observation or on-site evidence clearly indicates all sewage was retained on land and did not reach surface water and where complete cleanup occurs leaving no residue.
- □ Determination of the start time of the sewer overflow by one of the following methods:
  - a. Date and time information received and/or reported to have begun and later substantiated by a sewer investigator or response crew;
  - b. Visual observation; or
  - c. Pump station and lift station flow charts and other recorded data.
- □ Determination of the stop time of the sewer overflow by one of the following methods:
  - a. When the blockage is cleared or flow is controlled or contained; or
  - b. The arrival time of the sewer investigator or response crew, if the overflow stopped between the time it was reported and the time of arrival.

# Visual observations

An estimation of the rate of sewer overflow in gallons per minute (GPM) by one of the following criteria:

- a. Direct observations of the overflow; or
- b. Measurement of actual overflow from the sewer main.
- □ Determination of the volume of the sewer overflow:

- a. When the rate of overflow is known, multiply the duration of the overflow by the overflow rate; or
- b. When the rate of overflow is not known, investigate the surrounding area for evidence of ponding or other indications of overflow volume.
- □ Photographs of the event, when possible.
- Assessment of any damage to the exterior areas of public/private property. Personnel should only enter private property when requested by the property owner for purposes of estimating damage to structures, floor and wall coverings, and personal property.

# IV. PUBLIC ADVISORY PROCEDURE

This section describes the actions the City of Los Altos should take, in cooperation with the Palo Alto Regional Water Quality Control Plant, to limit public access to areas potentially impacted by unpermitted discharges of pollutants to surface water bodies from the wastewater collection system.

## A. Temporary Signage

The City of Los Altos has primary responsibility for determining when to post notices of polluted surface water bodies or ground surfaces that result from uncontrolled wastewater discharges from its facilities. The postings do not necessarily prohibit use of recreational areas, unless posted otherwise, but provide a warning of potential public health risks due to sewage contamination.

Sewer Supervisor shall determine if posting of a confirmed overflow is undertaken or that there is reasonable potential for an overflow to occur thus the need to post in advance. If posting is deemed necessary, the Santa Clara County Health Department shall be notified.

### B. Other Public Notification

Should the posting of surface water bodies or ground surfaces subjected to a sewer overflow be deemed necessary by the Sewer Supervisor, he/she shall also determine the need for further public notification through the use of pre-scripted notices made available to the printed or electronic news media for immediate publication or airing, or by other measures (e.g., front door hangers).

### V. REGULATORY AGENCY NOTIFICATION PLAN

### A. Primary Notification

Per the State Water Resources Control Board (SWRCB) Monitoring and Reporting Program (MRP) No. 2006-0003-DWQ (as revised by Order No. WQ 2008-0002-EXEC and Order No. WQ 2013-0058-EXEC), for any Category 1 SSO greater than or equal to 1,000 gallons that results in a discharge to a surface water or spilled in a location where it probably will be discharged to surface water, either directly or by way of drainage channel or Municipal Separate Storm Sewer System (MS4),

the Sewer Supervisor shall as soon as possible, but not later than two (2) hours after becoming aware of the discharge, notify the California Office of Emergency Services (Cal OES) (800/852-7550) and obtain a notification control number, the Santa Clara County Department of Environmental Health (408/918-3400) and the San Francisco Bay Region 2 Water Quality Control Board (510/622-2300).

Following initial notification to Cal OES and until such time that Public Works Engineering staff certify the SSO report in the California Integrated Water Quality System (CIWQS) Online SSO Database, the Sewer Supervisor shall provide updates to Cal OES regarding substantial changes to the estimated volume of untreated or partially treated sewage discharged and any substantial changes to known impacts.

<u>Private Lateral Sewer Discharges (PLSDs):</u> Sewer Supervisor is strongly encouraged to notify Cal OES of discharges greater than or equal to 1,000 gallons of untreated or partially treated wastewater that result or may result in a discharge to surface water resulting from failures or flow conditions within a privately owned sewer lateral or from other private sewer assets if the City becomes aware of the PLSD.

As soon as possible, but no later than twenty-four (24) hours after becoming aware of a discharge to a drainage channel or surface water, the Sewer Supervisor or designee shall submit to the San Francisco Bay Area Region 2 Water Quality Control Board a certification that the State OES and SCC Department of Environmental Health has been notified of the discharge.

#### B. Secondary Notification

After primary notification to Cal OES, if required, the Sewer Supervisor shall contact other agencies as necessary, as well as other interested and possibly impacted parties:

• City of Palo Alto Department of Public Works

Phone: (650) 329-2151

• City of Palo Alto Regional Water Quality Control Plant

Phone: (650) 329-2598 Fax: (650) 494-3531

• City of Mtn. View Department of Public Works

Phone: (650) 903-6311

#### VI. SANITARY SEWER OVERFLOW REPORTING

For reporting purposes under this program, there are three categories for Sanitary Sewer Overflows plus an additional category for Private Lateral Sewage Discharges (PLSD):

- 1. **Category 1** Discharges of untreated or partially treated wastewater of any volume resulting from an enrollee's sanitary sewer system failure or flow condition that:
  - a. Reach surface water and/or reach a drainage channel tributary to a surface water; or
  - b. Reach a MS4 and are not fully captured and returned to the sanitary sewer system or not otherwise captured and disposed of properly. Any volume of wastewater not recovered from the MS4 is considered to have reached

surface water unless the storm drain system discharges to a dedicated storm water or groundwater infiltration basin (e.g. infiltration pit, percolation pond).

- 2. Category 2 Discharges of untreated or partially treated wastewater greater than or equal to 1,000 gallons resulting from an enrollee's sanitary sewer system failure or flow condition that do not reach a surface water, a drainage channel, or a MS4 unless the entire SSO discharged to the storm drain system is fully recovered and disposed of properly.
- 3. **Category 3** All other discharges of untreated or partially treated wastewater resulting from an enrollee's sanitary sewer system failure or flow condition.
- 4. **PLSDs** Discharges of untreated or partially treated wastewater resulting from blockages or other problems within a privately owned sewer lateral connected to the City's sanitary sewer system or from other private sewer assets. PLSDs that the City becomes aware of may be voluntarily reported to the CIWQS Online SSO Database.

#### A. SSO Reporting to CIWQS - Timeframe

- Category 1 and Category 2 SSOs All SSOs that meet the above criteria for Category 1 and Category 2 SSOs shall be reported to the CIWQS Online SSO Database:
  - a. **Draft reports** for Category I and Category 2 SSOs shall be submitted to the CIWQS Online SSO Database within three (3) business days of the City becoming aware of the SSO. Minimum information that shall be reported in a draft Category 1 SSO report shall include all information identified in paragraph 1 of the **Mandatory Information to be Included in CIWQS Online SSO Reporting** section below. Minimum information that shall be reported in a Category 2 SSO draft report shall include all information identified in paragraph 3 of the same section below.
  - b. Final reports for Category 1 or Category 2 SSOs shall be certified through the CIWQS Online SSO Database within 15 calendar days of the end date of the SSO. Minimum information that shall be certified in the final Category I SSO report shall include all information identified in paragraph 2 of the Mandatory Information to be Included in CIWQS Online SSO Reporting section below. Minimum information that shall be certified in a final Category 2 SSO report shall include all information identified in paragraph 4 of the same section below.
- 2. Category 3 SSOs All SSOs that meet the above criteria for Category 3 SSOs shall be reported to the CIWQS Online SSO Database and certified within 30 calendar days after the end of the calendar month in which the SSO occurs (e.g., all Category 3 SSOs occurring in the month of February shall be entered into the database and certified by March 30). Minimum information that shall be certified in a final Category 3 SSO report shall include all information identified in paragraph 5 of the Mandatory Information to be Included in CIWQS Online SSO Reporting section below.
- 3. "No Spill" Certification If there are no SSOs during a calendar month, the City shall either 1) certify, within 30 calendar days after the end of each calendar month,

a "No Spill" certification statement in the CIWQS Online SSO Database certifying that there were no SSOs for the designated month, or 2) certify, quarterly within 30 calendar days after the end of each quarter, "No Spill" certification statements in the CIWQS Online SSO Database certifying that there were no SSOs for each month in the quarter being reported on. For quarterly reporting, the quarters are Ql - January/February/ March, Q2 - April/May/June, Q3 - July/August/September, and Q4 - October/November/December.

If there are no SSOs during a calendar month but the City reported a PLSD, the City shall still certify a 'No Spill' certification statement for that month.

4. Amended SSO Reports — The City may update or add additional information to a certified SSO report within 120 calendar days after the SSO end date by amending the report or by adding an attachment to the SSO report in the CIWQS Online SSO Database. SSO reports certified in the CIWQS Online SSO Database prior to the adoption date of this MRP may only be amended up to 120 days after the effective date of this MRP. After 120 days, the enrollee may contact the SSO Program Manager to request to amend an SSO report if the enrollee also submits justification for why the additional information was not available prior to the end of the 120 days.

#### B. SSO Technical Report

The City shall submit a SSO Technical Report in the CIWQS Online SSO Database within 45 calendar days of the SSO end date for any SSO in which 50,000 gallons or greater are spilled to surface waters. This report, which does not preclude the Water Boards from requiring more detailed analyses if requested, shall include at a minimum, the following:

- 1. Causes and Circumstances of the SSO:
  - a. Complete and detailed explanation of how and when the SSO was discovered.
  - b. Diagram showing the SSO failure point, appearance point(s), and final destination(s).
  - c. Detailed description of the methodology employed and available data used to
  - d. calculate the volume of the SSO and, if applicable, the SSO volume recovered.
  - e. Detailed description of the cause(s) of the SSO.
  - f. Copies of original field crew records used to document the SSO.
  - g. Historical maintenance records for the failure location.

#### 2. City Response to SSO:

- a. Chronological narrative description of all actions taken by the City to terminate the spill.
- b. Explanation of how the SSMP Overflow Emergency Response plan was implemented to respond to and mitigate the SSO.
- c. Final corrective action(s) completed and/or planned to be completed, including a schedule for actions not yet completed.

#### 3. Water Quality Monitoring:

- a. Description of all water quality sampling activities conducted including analytical results and evaluation of the results.
- b. Detailed location map illustrating all water quality sampling points.

#### C. Private Lateral Sewage Discharges

Discharges of untreated or partially treated wastewater resulting from blockages or other problems within a privately owned sewer lateral connected to the City's sanitary sewer system or from other private sanitary sewer system assets may be voluntarily reported to the CIWQS Online SSO Database.

- 1. The City is also encouraged to provide notification to Cal OES per the **Primary Notification** section above when a PLSD greater than or equal to 1,000 gallons has or may result in a discharge to surface water. For any PLSD greater than or equal to 1,000 gallons regardless of the spill destination, the City is also encouraged to file a spill report as required by Health and Safety Code section 5410 et. seq. and Water Code section 13271, or notify the responsible party that notification and reporting should be completed as specified above and required by State law.
- 2. If a PLSD is recorded in the CIWQS Online SSO Database, the City must identify the sewage discharge as occurring and caused by a private sanitary sewer system asset and should identify a responsible party (other than the City), if known. Certification of PLSD reports is not required.

#### D. CIWQS Online SSO Database Unavailability

In the event that the CIWQS Online SSO Database is not available, the Sewer Supervisor or designee must fax or e-mail all required information to the San Francisco Region 2 Water Quality Control Board office in accordance with the time schedules identified herein. In such event, the Sewer Supervisor or designee must also enter all required information into the CIWQS Online SSO Database when the database becomes available.

#### E. Mandatory Information to be Included in CIWQS Online SSO Reporting

The City has a CIWQS Online SSO Database account, with username and password, at <a href="https://ciwqs.waterboards.ca.gov/">https://ciwqs.waterboards.ca.gov/</a>. The City filed a Collection System Questionnaire with CIWQS, as required, and must updated the Questionnaire at least once every 12 months.

**SSO Reports** — At a minimum, the following mandatory information shall be reported prior to finalizing and certifying an SSO report for each category of SSO:

- 1. <u>Draft Category I SSOs:</u> At a minimum, the following mandatory information shall be reported for a draft Category 1 SSO report:
  - a. SSO Contact Information: Name and telephone number of enrollee contact person who can answer specific questions about the SSO being reported.
  - b. SSO Location Name.
  - c. Location of the overflow event (SSO) by entering GPS coordinates. If a single overflow event results in multiple appearance points, provide GPS coordinates for the appearance point closest to the failure point and describe each additional appearance point in the SSO appearance point explanation field.
  - d. Whether or not the SSO reached surface water, a drainage channel, or entered and was discharged from a drainage structure.
  - e. Whether or not the SSO reached a municipal separate storm drain system.
  - f. Whether or not the total SSO volume that reached a municipal separate storm drain system was fully recovered.

- g. Estimate of the SSO volume, inclusive of all discharge point(s).
- h. Estimate of the SSO volume that reached surface water, a drainage channel, or was not recovered from a storm drain.
- i. Estimate of the SSO volume recovered (if applicable).
- j. Number of SSO appearance point(s).
- k. Description and location of SSO appearance point(s). If a single sanitary sewer system failure results in multiple SSO appearance points, each appearance point must be described.
- l. SSO start date and time.
- m. Date and time the enrollee was notified of, or self-discovered, the SSO.
- n. Estimated operator arrival time.
- o. For spills greater than or equal to 1,000 gallons, the date and time Cal OES was called.
- p. For spills greater than or equal to 1,000 gallons, the Cal OES control number.
- 2. <u>Certified Category I SSOs:</u> At a minimum, the following mandatory information shall be reported for a certified Category 1 SSO report, in addition to all fields in paragraph 1 above:
  - a. Description of SSO destination(s).
  - b. SSO end date and time.
  - c. SSO causes (mainline blockage, roots, etc.).
  - d. SSO failure point (main, lateral, etc.).
  - e. Whether or not the spill was associated with a storm event.
  - f. Description of spill corrective action, including steps planned or taken to reduce, eliminate, and prevent reoccurrence of the overflow; and a schedule of major milestones for those steps.
  - g. Description of spill response activities.
  - h. Spill response completion date.
  - i. Whether or not there is an ongoing investigation, the reasons for the investigation and the expected date of completion.
  - j. Whether or not a beach closure occurred or may have occurred as a result of the SSO.
  - k. Whether or not health warnings were posted as a result of the SSO.
  - l. Name of beach(es) closed and/or impacted. If no beach was impacted, NA shall be selected.
  - m. Name of surface water(s) impacted.
  - n. If water quality samples were collected, identify parameters the water quality samples were analyzed for. If no samples were taken, NA shall be selected.
  - o. If water quality samples were taken, identify which regulatory agencies received sample results (if applicable). If no samples were taken, NA shall be selected.
  - p. Description of methodology(ies) and type of data relied upon for estimations of the SSO volume discharged and recovered.
  - q. SSO Certification: Upon SSO Certification, the CIWQS Online SSO Database will issue a final SSO identification (ID) number.
- 3. <u>Draft Category 2 SSOs:</u> At a minimum, the following mandatory information shall be reported for a draft Category 2 SSO report:
  - a. Items A through N in paragraph 1 above for Draft Category 1 SSO.

- 4. <u>Certified Category 2 SSOs:</u> At a minimum, the following mandatory information shall be reported for a certified Category 2 SSO report:
  - a. Items A through N in paragraph 1 above for Draft Category 1 SSO and Items A through I, and Q in paragraph 2 above for Certified Category 1 SSO.
- 5. <u>Certified Category 3 SSOs:</u> At a minimum, the following mandatory information shall be reported for a certified Category 3 SSO report:
  - a. Items A through N in paragraph 1 above for Draft Category 1 SSO and Items A through E, and Q in paragraph 2 above for Certified Category 1 SSO.

#### F. Reporting to Other Regulatory Agencies

These reporting requirements do not preclude the City of Los Altos from reporting SSOs to other regulatory agencies pursuant to state law.

TABLE I - NOTIFICATION AND REPORTING REQUIREMENTS THAT APPLY TO SANITARY SEWER OVERFLOWS IN THE CITY OF LOS ALTOS JURISDICTION

Communication (all are required)	Agency Being Contacted	Timeframe Requirements	Method for Contact
	City of Los Altos Maintenance Services Department	Category 1 SSO - As soon as possible, but not later than ½ hour after becoming aware of the SSO.	Sewer Supervisor: (650) 947-2873
		Category 2 or 3 SSO – As soon as possible	Maintenance Services Manager: (650) 947-2871
	State of	Category 1 SSO - As soon as	Telephone: (800) 852-7550
Notification	California Office of Emergency Services	possible, but not later than <b>2 hours</b> after becoming aware of the SSO if surface waters are imminently threatened.	(obtain a control number from Cal OES)
1. Notingation	County of Santa Clara Department of Environmental Health	Category 1 SSO - As soon as possible, but not later than 2 hours after becoming aware of the SSO.	Phone: (408) 918-3400 (8-5 pm)
			After hrs.: (408) 299-2501
			SCC Communications:
			Email: dehweb@deh.sccgov.org
	San Francisco Bay Regional Water Quality Control Board	<b>Category 1 SSO</b> - As soon as possible, but not later than <b>2 hours</b> after becoming aware of the SSO.	Phone: (510) 622-2300
			Fax: (510) 622-2460

Communication (all are required)	Agency Being Contacted	Timeframe Requirements	Method for Contact
Reporting     State Water Board (CIWQS)		Category 1 SSO: Initial draft report within 3 business days, final certified report within 15 calendar days after response activities have been completed.	Electronic (only): to CIWQS http://ciwqs.waterboards.ca.gov/
		Category 2 SSO: Initial draft report within 3 business days, final certified report within 15 calendar days after response activities have been completed.	
		Category 3 SSO: Certified report within 30 calendar days of the end of the month in which the SSO occurs.	
		SSO Technical report: Within 45 calendar days after the end date of any Category 1 SSO in which 50,000 gallons or greater are spilled to surface waters.	
		"No Spill" Certification: Certify that no SSOs occurred within 30 calendar days of the end of the month or, if reporting quarterly, the quarter in which no SSOs occurred.	
		Collection System Questionnaire: Update and certify every 12 months.	

#### VII. WATER QUALITY MONITORING REQUIREMENTS

To comply with subsection D.7(v) of the Sanitary Sewer System (SSS) Waste Discharge Requirements (WDR), the City shall develop and implement an SSO Water Quality Monitoring Program to assess impacts from SSOs to surface waters in which <u>50,000 gallons</u> or greater are spilled to surface waters. The SSO Water Quality Monitoring Program, shall, at a minimum:

- 1. Contain protocols for water quality monitoring.
- 2. Account for spill travel time in the surface water and scenarios where monitoring may not be possible (e.g. safety, access restrictions, etc.).
- 3. Require water quality analyses for ammonia and bacterial indicators to be performed by an accredited or certified laboratory.
- 4. Require monitoring instruments and devices used to implement the SSO Water Quality Monitoring Program to be properly maintained and calibrated, including any records to document maintenance and calibration, as necessary, to ensure their continued accuracy.
- 5. Within 48 hours of the enrollee becoming aware of the SSO, require water quality sampling for, at a minimum, the following constituents:
  - a. Ammonia
  - b. Appropriate Bacterial indicator(s) per the applicable Basin Plan water quality objective or Regional Board direction which may include total and fecal coliform, enterococcus, and e-coli.

#### VIII. RECORD KEEPING

The following records shall be maintained by the City of Los Altos Maintenance Services Department for a minimum of five (5) years and shall be made available for review by the RWQCB and SWRCB during an onsite inspection or through an information request:

- 1. **General Records:** The Maintenance Services Department shall maintain records to document compliance with all provisions of the SSS WDRs and this MRP for its sanitary sewer system, including any required records generated by any City sanitary sewer system contractor(s).
- 2. **SSO Records:** The Maintenance Services Department shall maintain records for each SSO event, including but not limited to:
  - a. Complaint records documenting how the City responded to all notifications of possible or actual SSOs, both during and after business hours, including complaints that do not result in SSOs. Each complaint record shall, at a minimum, include the following information:
    - i. Date, time, and method of notification.
    - ii. Date and time the complainant or informant first noticed the SSO
    - iii. Narrative description of the complaint, including any information the caller can provide regarding whether or not the complainant or informant reporting the potential SSO knows if the SSO has reached surface waters, drainage channels or storm drains.
    - iv. Follow-up return contact information for complainant or informant for each complaint received, if not reported anonymously.
    - v. Final resolution of the complaint.

- b. Records documenting steps and/or remedial actions undertaken by the City, using all available information, to comply with section D.7 of the SSS WDRs.
- c. Records documenting how all estimate(s) of volume(s) discharged and, if applicable, volume(s) recovered were calculated.
- 3. **SSMP Change Records:** Records documenting all changes made to the SSMP since its last certification indicating when a subsection(s) of the SSMP was changed and/or updated and who authorized the change or update. These records shall be attached to the SSMP.
- 4. **Monitoring Records:** Electronic monitoring records relied upon for documenting SSO events and/or estimating the SSO volume discharged, including, but not limited to records from:
  - a. Supervisory Control and Data Acquisition (SCADA) systems
  - b. Alarm system(s)
  - c. Flow monitoring device(s) or other instrument(s) used to estimate wastewater levels, flow rates and/or volumes.

#### IX. MEDIA NOTIFICATION PROCEDURE

When an overflow has been confirmed and is a threat to public health, the following actions should be taken, if necessary, to notify the media:

- A. Sewer Supervisor (SS) or response crew verifies overflow and reports back to the Maintenance Services Manager.
- B. The Maintenance Services Manager (MSM) shall be the "first-line" of response to the media for any overflow. Table II provides the DPW contact names and numbers.
- C. After hours and weekend sewer overflows are reported to the Sewer Supervisor at the number(s) listed on Table II.
- D. Calls received by the dispatcher from the media at any time are referred to the Maintenance Services Manager.

Table II - Public Information Office, CITY OF LOS ALTOS

Contact Name	Office	Mobile	Home
SS	650/947-2873	408/981-7689	408/978-7415
MSM	650/947-2871	408/768-6487	408/929-7571

#### X. DISTRIBUTION AND MAINTENANCE OF SORP

Annual updates to the SORP should be made to reflect all changes in policies and procedures as may be required to achieve its objectives.

#### A. Submittal and Availability of SORP

Copies of the SORP and any amendments should be distributed to the following departments and functional positions:

- 1. Maintenance Services Department
- 2. City Managers Office
- 3. Engineering Services Division
- 4. Police Department
- 5. Fire Department
- 6. Risk Manager

All other personnel who may become incidentally involved in responding to overflows should be familiar with the SORP.

#### B. Review and Update of SORP

The SORP should be reviewed annually and amended as appropriate. City of Los Altos should:

- i. Update the SORP with the issuance of a revised or new NPDES permit or state waste discharge permit;
- ii. Conduct annual training sessions with appropriate personnel; and
- iii. Review and update, as needed, the various contact person lists included in the SORP.

#### **Attachments:**

State Water Resources Control Board Order #2006-0003-DWQ

State Water Resources Control Board Order #WQ 2008-0002-EXEC

State Water Resources Control Board Order #WQ 2013-0058-EXEC

Appendix E – Document 2
Maintenance Division Sanitary Sewer Overflow
Response Operational Guidelines





#### MAINTENANCE SERVICES DEPARTMENT

## SANITARY SEWER OVERFLOW RESPONSE OPERATIONAL GUIDELINES

EFFECTIVE DATE: JUNE 1, 2008

Brian J. McCarthy, Maintenance Services Manager

#### Operational Guidelines for Sanitary Sewer Overflows

The purpose of this Sanitary Sewer Overflow guidelines is to insure that the City of Los Altos Personnel follow established procedures in receiving sewer overflow reports, responding appropriately and providing our customers with the proper information on sewer overflows which occur within the City of Los Altos service area. The City of Los Altos will follow reporting procedures in regards to sewer spills as set forth by Proposition 65 and California Code of Regulations Title 19.

#### DEFINITIONS AS USED IN THIS SEWER OVERFLOW RESPONSE PLAN

MINOR OVERFLOW: A sanitary sewer overflow that does not contaminate the homeowner's property inside of the home or is small enough outside that it can be effectively cleaned-up by the City of Los Altos personnel and does not require regulatory notification.

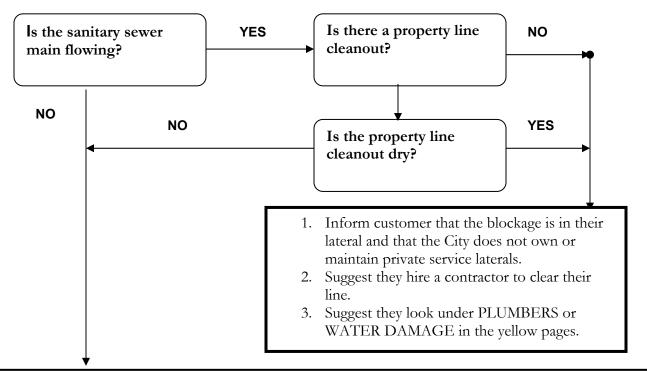
A minor INSIDE sanitary sewer overflow is one that:

- ☐ Is confined to the affected drain area and does not enter other rooms
- Does not contaminate carpet, walls, furniture or other homeowner belongings that require specialized cleaning and/or disinfection
- Does not pose a threat to public health

A minor OUTSIDE sanitary overflow is one that is less than 100 gallons.

# IN THE EVENT OF A SEWER BACKUP INTO A HOME OR BUSINESS FIRST RESPONDER READ ME FIRST

#### START HERE



This Packet Contains All the Forms You Must Complete

1st Make sure the blockage has been cleared

2<sup>nd</sup> Open this packet and:

- Review with the customer the CUSTOMER INFORMATION LETTER Customer Information Regarding Sewer Backup Claims (4B)
  - Have them sign the form and give them a copy
- GIVE the customer the CLAIM FORM
- COMPLETE the FIRST RESPONDER FORM (form 4C)

3<sup>rd</sup> Look for a backflow prevention device on the building service lateral. If you can't locate one, call for the sewer lateral camera to TV the service lateral and COMPLETE the LATERAL TV REPORT (form 4F) 4<sup>th</sup> PLACE THE FOLLOWING IN THIS ENVELOPE AND FORWARD TO YOUR SUPERVISOR

- Signed off copies:
  - Customer Information Letter
  - First Responder form
- Lateral TV Report, if applicable
- All photos (place digital or disposable camera in this envelope)

#### SUPERVISOR INSTRUCTIONS

Notify the ABAG Plan Claims Manager, Bruce Carey, Claims Manager (510/464-7946) of the incident Complete the BUILDING HISTORY FORM (form 4E)

Gather everything listed on the CLAIMS SUBMITTAL CHECKLIST (form 4G) and forward to ABAG Plan Claims Examiner, Bruce Carey.

#### **CUSTOMER RELATIONS PRACTICES**

#### **CUSTOMER RELATIONS**

It is important for employees to communicate effectively with the City of Los Altos customers, especially in the sewage backup situations. How we communicate – on the phone, in writing, or in person – is how we are perceived.

As a representative of City of Los Altos, you will occasionally have to deal with an irate homeowner. A backup is a stressful event and even a reasonable homeowner can become irate should he/she perceive us as being indifferent, uncaring, unresponsive, or incompetent.

Although sometimes difficult, effective management of a sewer backup situation is critical. If it is not managed well, the situation can end up in a costly prolonged process with the homeowner. We want the homeowner to feel assured that we are responsive and the homeowner's best interest is a top priority.

#### A Few Communication Tips

- 1. Give the homeowner ample time to explain the situation or to vent. Show interest in what the homeowner has to say, no matter how many times you have heard it before, or how well you understand the problem.
- 2. As soon as possible, let the customer know that you will determine if the source of the sewer backup is in the sewer main and, if it is, will have it corrected as quickly as you can.
- 3. Acknowledge the homeowner's concerns. For example, if the homeowner seems angry or worried about property damage, say something like, "I understand you're concerned about the possible damage to your property, but a professional cleanup crew can restore the area, and if it is determined that the City of Los Altos is at fault, the property owner has the right to file a claim for any reasonable repairs or losses resulting in this incident."
- 4. Express regret for any inconveniences caused by the incident, but do not admit fault.
- 5. As much as possible, keep the homeowner informed on what is being done and will be done to correct the problem.
- 6. Keep focused on getting the job done in a professional manner. Don't wander from the problem with too much unnecessary small talk with the homeowner.
- 7. Don't find fault or lay blame on anyone.
- 8. Before you leave, make sure the homeowner has the name and telephone number of someone at the City of Los Altos to call if he/she has questions and wants information. The Customer Information Letter contains this information and you should take the necessary time to review this with the homeowner.
- 9. Make sure someone follows up with a phone call to ensure everything is being handled as it should be.

#### Receiving A Sanitary Sewer Overflow/Backup Report

Point Person Responsibilities (This person takes the initial report & or is the person talking to the ABAG Plan Claims Examiner Scene Supervisor Responsibilities (this person will be in charge of the response at teh actual scene of the overflow)

#### SEWER OVERFLOW BACKUP INCIDENT **BUSINESS HOURS NON-BUSINESS HOURS** REPORT TO: <u>CITY OF LOS ALTOS POLICE</u> REPORT TO: Sewer Supervisor 650/947-2878 wk. 650/743-1442 cell DEPARTMENT 650/947-2770 IF UNAVAILABLE POLICE DEPARTMENT WILL NOTIFY REPORT TO: Public Works Superintendent STANDBY OR SUPERVISOR CALL BACK 650/947-2879 PERSONNEL This is the point person until relieved. **COMPLETE THE FOLLOWING:** Date: Time Call Received: \_\_\_\_\_ Received by:\_ OBTAIN THE FOLLOWING INFORMATION FROM THE CALLER CALLER'S NAME: PHONE #: **ADDRESS:** LOCATION OF OVERFLOW/BACKUP: **CROSS STREET:** 1. Provide Customer with the contact information for the responsible City No or Agency. IS IT IN 2. Point person notifies the responsible SERVICE City or Agency. AREA? Yes GO TO Tab 4A

## SANITARY SEWER BACKUPS

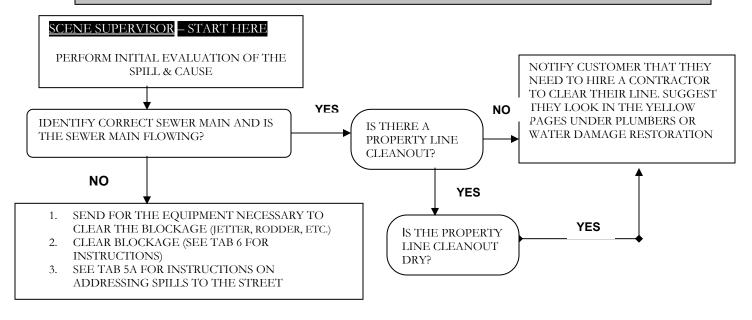
TOPIC	LOCATION
PROCEDURE FOR RESPONDING TO A SANITARY SEWER	4A
BACKUP INSIDE A BUILDING	
CUSTOMER INFORMATION LETTER	4B
FIRST RESPONDER FORM	4C
CITY CLAIM FORM	4D
BUILDING HISTORY FORM	4E
LATERAL TV REPORT	4F
CLAIMS SUBMITTAL CHECKLIST	4G
*THESE ITEMS ARE REQUIRED TO BE SUBMITTED!	
FIELD FORMS PACKET ASSEMBLY INSTRUCTIONS	4H

#### SEWER LINE BLOCKAGE CLEARING PROCEDURE

#### POINT PERSON RESPONSIBILITIES

SCENE SUPERVISOR RESPONSIBILITIES

#### POINT PERSON - DISPATCH CREWS & APPROPRIATE EQUIPMENT



We recognize sewer back flow incidents can be stressful. The City of Los Altos has prepared this brief set of instructions to help you minimize the impact of the loss by responding promptly to the situation.

The City of Los Altos is not responsible for clean up charges or damages caused by blockages in the property owner's sewer line or caused by code violations. At this time, the City is investigating the cause of the loss and does not assume liability for damages. However, if our investigation determines the City is responsible for this incident, the costs you incur for reasonable and necessary clean up will be included in the settlement of your claim. Regardless of whether you or the City is responsible for the loss, it is up to you to arrange for the repair of your property and to present a claim for consideration.

You or the property owner should immediately contact a firm for clean-up of the affected areas. If you do not know of a company to call for service, the following 24-hour emergency restoration companies are available to respond in your area: \*

Small Spills: (1-2 rooms or areas)

- □ Paul Davis Restoration: (800) 685-5320
- □ Service Master Disaster Restoration: (650) 299-9080

Larger Spills: (2+ rooms or areas)

- □ EV Link: (800) 413-2999
- □ Ideal Restoration: (800) 379-6881

#### What you need to do now:

- ✓ Contact a restoration company for clean up and removal of affected surfaces.
- ✓ Do not attempt to clean the area yourself, let the company you hire handle this.
- ✓ Avoid walking through the affected area into other areas of the residence. This will help prevent contamination
- ✓ Keep people and pets away from the affected area(s).
- ✓ Prevent flow from entering floor vents or unaffected areas.
- ✓ Turn off your heating or air conditioning system to prevent contamination.
- ✓ Do not remove items or furniture from the area the restoration company will handle the contents.
- ✓ Contact your homeowner's insurance carrier to report a claim
- ✓ If you had recent plumbing work, contact your plumber or contractor
- ✓ File your claim with the City Clerk as soon as practical see attached claim form. The Government Code requires filing a written claim.
- ✓ Call the City's Risk Manager and provide a number where you can be reached.

Risk Manager for City of Los Altos: 650/947-2700 Association of Bay Area Governments (ABAG) Bruce Carey, Claims Examiner 510-464-7946

\*This list is provided as a resource only. The City does not require or endorse the use of any of these firms. This list is not to be construed as exclusive, comprehensive or limiting in any way. Qualified contractors can be found in the Yellow Pages under "Water Damage Restoration" or "Fire & Water Damage Restoration". However, be sure you hire a firm with experience in sewer backups and enough resources to get the job done quickly.

DATE:	Resident Signature:	
	<u> </u>	
DATE:	Employee Signature:	


### First Responder Form

Instructions: Please fill this form out as completely as possible and provide to City of Los Altos

TIME STAFF ARRIVED ON-SITE:			
DID CUSTOMER CALL CLEANING CONTRACTOR?:	$\square$ Yes $\square$ No		
IF YES, WHO & WHEN?:			
SECTION A	ENDLOYEE MANG		
DATE: TIME:	EMPLOYEE NAME:		
RESIDENT	PROPERTY MANAGER		
STREET ADDRESS	STREET ADDRESS		
CITY STATE AND ZID	CITY CTATE AND ZID		
CITY, STATE AND ZIP PHONE NUMBER:	CITY, STATE AND ZIP PHONE NUMBER:		
CAUSE OF FLOODING:	THONE NUMBER.		
LOCATION/SEWER			
DAMAGE			
IS NEAREST SEWER MANHOLE VISIBLY HIGHER THAN	L J THE DRAIN THAT OVERFLOWED?		
□ Yes □ No	, 1111 5 1 1 1 1 1 0 , 21 1 2 0 1 1 2 1		
# OF PEOPLE LIVING AT RESIDENCE:			
COMMENTS:			
SECTION B DAMAGE ASSE			
APPROXIMATE AGE OF HOME	NUMBER OF BATHROOMS:		
NUMBER OF ROOMS AFFECTED:			
APPROXIMATE AMOUNT OF SPILL:	APPROXIMATE TIME SEWAGE HAS BEEN SITTING:		
GALLONS	MINUTES		
NUMBER OF PICTURES TAKEN:	DIGITAL OR FILM?		
DOES THE CUSTOMER HAVE A BACKFLOW PREVENTION	IF YES, WAS THE BFD OPERATIONAL AT THE TIME OF THE		
DEVICE (BFD)?	OVERFLOW?		
☐ Yes ☐ No HAVE THERE EVER BEEN ANY PREVIOUS SPILLS AT THIS LC			
	CATION?		
☐ Yes ☐ No ☐ UNKNOWN  TYPE OF FLOORING AFFECTED:			
	I.		
CONDITION OF TILE AND SEAMS (CRACKING, VISIBLE OPEN	N SPACES, ETC.):		
	, ,		
□ CARPET			
CONDITION OF TILE AND SEAMS (CRACKING, VISIBLE OPER	N SPACES, ETC.):		
T WOOD			
UWOOD CONDITION OF TILE AND SEAMS (CRACKING, VISIBLE OPE	N SPACES ETC)		
CONDITION OF THE THY DEFINE (CREEKING, VIOLET OF EA	Vol Mollo, E1 G.j.		
□OTHER			
PLEASE IDENTIFY:			
HAS THE CUSTOMER HAD ANY PLUMBING WORK DONE RE	CENTLY OR HAS THE AREA BEEN REMODELED?:		
$\square$ Yes $\square$ No IF YES, PLEASE DESCRIBE:			
ADECHIERE AND BACEBOARDS DV	BASEBOARD MATERIAL:		
ARE THERE ANY BASEBOARDS?   Yes   No  CONDITIONS OF BASEBOARDS:	DISEDOTAD MITERIAL.		
	DACEDOADD HACCDACE DETWEEN DOTTOM AND ELCOD		
BASEBOARD BOTTOM HAS TIGHT SEAL WITH FLOOR DANGERO			
$\square$ BASEBOARD TOP HAS TIGHT SEAL WITH WALL $\square$ BASEBOARD HAS SPACE BETWEEN BASEBOARD & WALL			

#### AFFECTED AREA(S) DIAGRAM

PLEASE DIAGRAM THE ROOMS AFFECTED (SHADE THE AREAS MOST HEAVILY AFFECTED)





#### **CLAIM REPORT**

CITY OF LOS ALTOS One North San Antonio Road Los Altos, California 94022-3087 WEB/EMAIL WWW.CI.LOS-ALTOS.CA.US

PHONE

(650) 947-2740

FAX (650) 941-7419

PLE	ASE RETURN TO: RISK MANAGER			
CON	IPLETE THE FOLLOWING, ADDING ADDITIONAL S	HEETS AS NECESSARY:		
1.	CLAIMANT'S NAME (Print):			
2	CLAIMANT'S ADDRESS:			
	(Street or P.O.	Box Number – City –State – Zip Code)		
3.	AMOUNT OF CLAIM \$(Attach Copies of bills/estimates)	HOME PHONE:		
	(Attach Copies of bills/estimates)	WORK PHONE:		
	IF AMOUNT CLAIMED IS MORE THAN \$10,000 IN Municipa1 Court Superior Court	DICATE WHERE JURISDICTION RESTS:		
4.	ADDRESS TO WHICH NOTICES ARE TO BE SENT	,		
	IF DIFFERENT FROM LINES 1 AND 2 (PRINT): (Name)			
	(Street or P.O. Box Number - City - State - Zip C	Code)		
5.	DATE OF INCIDENT:	TIME OF INCIDENT:		
	LOCATION OF INCIDENT:			
6.	DESCRIBE THE INCIDENT OR ACCIDENT INCLUTHAT THE CITY IS LIABLE FOR YOUR DAMAGES			
7.	DESCRIBE ALL DAMAGES WHICH YOU BELIEVE INCIDENT (attach additional sheets if necessary):	YOU I1AVE INCURRED AS RESULT OF THE		
8.	NAME(S) OF PUBLIC EMPLOYEE(S) CAUSING TH	E DAMAGES YOU ARE CLAIMING:		
Signa	nture of Claimant	Date		

Any person who, with intent to defraud, presents any false or fraudulent claim may be punished by imprisonment or fine or both.

(Note Claims must be filed within 180 days of incident. See Government Code Section 900 et seq.)

## **BUILDING HISTORY FORM**

#### PLEASE COMPLETE AS THOROUGHLY AS POSSIBLE

PERSON COMPLETING THIS FORM:	DATE:
PHONE NUMBER:	
RESIDENT NAME:	# OF RESIDENTS AT THIS ADDRESS:
	APPROXIMATE AGES:
DATE OF OVERFLOW:	APPROXIMATE GALLONS SPILLED:
IS RESIDENT THE OWNER? ☐ Yes ☐ No IF NO, PROVIDE FOLLOWING FOR PROPERTY OWNER:	AFFECTED PROPERTY STREET ADDRESS:
STREET ADDRESS:	CITY, STATE AND ZIP
CITY, STATE AND ZIP PHONE NUMBER:	PHONE NUMBER:
NAME OF EMPLOYEE(S) RESPONDING TO SPILL:	YEAR HOME BUILT: # OF BATHROOMS # OF ROOMS AFFECTED:
NAME OF CLEANING CONTRACTOR:	APPROXIMATE TIME SEWAGE WAS SITTING:
IS PROPERTY BELOW NEAREST UPSTREAM SEWER	ANY PLUMBING PERMITS W/IN LAST THREE
MANHOLE? □ Yes □ No	YEARS? $\square$ Yes $\square$ No
IF YES, BY HOW MUCH?FEET	IF YES, PLEASE DESCRIBE:
WAS A BPD INSTALLED ON THE PROPERTY?  ☐ Yes ☐ No	ANY ACTIVE PLUMBING PROJECTS OBSERVED:  ☐ Yes ☐ No IF YES, PLEASE DESCRIBE:
WAS THE BPD FUNCTIONING?  □ Yes □ No	ANY INDICATION THE BATHROOM OR GARAGE HAS BEEN REMODELED?   Yes  IF YES, PLEASE DESCRIBE:
WAS LATERAL TV'ed? ☐ Yes ☐ No IF YES, PLEASE INCLUDE COPY OF TV REPORT	WHEN WAS THIS LINE SEGMENT LAST CLEANED?
WHICH SEWER USE ORDINANCE APPLIES TO THIS PROPERTY? (PLEASE ENCLOSE COPY)	HAS THIS LINE SEGMENT BEEN REPAIRED?  □ Yes □ No IF YES, PROVIDE DATE AND DESCRIPTION OF REPAIRS:
IS THIS PROPERTY REQUIRED TO HAVE A BPD	
INSTALLED BY ORDINANCE? 🗆 Yes 🔻 🗆 No	

#### LATERAL TV REPORT

#### PLEASE COMPLETE AS THOROUGHLY AS POSSIBLE

PERSON COMPLETING THIS FORM:	DATE:
PHONE NUMBER:	
CAMERA TYPE:	LOCATION OF CAMERA ENTRY:
	LOCATION OF CAMERA STOP:
AFFECTED PROPERTY STREET ADDRESS:	DESCRIBE AREA TV'ED:
CITY, STATE, ZIP:	
	UPSTREAM SEWER MANHOLE #:
PHONE:	
PLEASE CHECK ALL THAT WERE DISCOVERED:	TIME OF OVERFLOW:
DESCRIBE EXTENT AND LOCATION USING CAMERA ENTRY POINT AS REFERENCE:	TIME BLOCKAGE RELIEVED:
	TIME BLOCKAGE RELIEVED.
	TIME LATERAL TV'D:
☐ BROKEN LATERAL- DESCRIBE	NOTES OR COMMENTS:
□ ROOTS: DESCRIBE	
□ GREASE – DESCRIBE	
□ SAG – DESCRIBE	
□ BPD – DESCRIBE	
□ CLEANOUT – DESCRIBE	
□ JOINT/JUNCTION – DESCRIBE	
□ GRADE – DESCRIBE	
- CALIBE BESCHEE	
□ GRIT – DESCRIBE	
□ OTHER – DESCRIBE	
SIGNATURE OF EMPLOYEE PROVIDING TV WORK:	DATE:

#### CLAIMS SUBMITTAL CHECKLIST

PLEASE ASSEMBLE THE ITEMS BELOW AND SEND AS SOON AS POSSIBLE TO:  CITY OF LOS ALTOS RISK MANAGER
☐ FORM 4B - CUSTOMER INFORMATION LETTER
□ FORM 4C - FIRST RESPONDER REPORT
□ FORM 4E - BUILDING HISTORY FORM
□ FORM 4F - LATERAL TV REPORT (IF APPLICABLE)
□ ALL PHOTOS TAKEN (HARD COPY OR ELECTRONIC)
□ BPD/SEWER USE ORDINANCE GOVERNING AFFECTED PROPERTY
☐ ANY INFORMATION YOU FEEL IS IMPORTANT TO THIS CLAIM

## FIELD FORMS PACKET ASSEMBLY INSTRUCTIONS

IN ORDER TO PROPERLY GATHER AND DISTRIBUTE ALL THE NECESSARY INFORMATION AT THE SCENE OF A SEWER BACKUP, IT IS RECOMMENDED THE FIELD FORMS PACKETS BE CREATED AND PLACED IN ALL FIELD VEHICLES THAT MAY BE USED TO RESPOND TO THE SEWER BACKUP. THE FOLLOWING INSTRUCTIONS WILL GUIDE YOU THROUGH THE ASSEMBLY OF THE FILLED FORMS PACKET USING THE FORMS CONTAINED IN SECTION 4 – SEWER BACKUPS

STEP	
1	DETERMINE HOW MANY PACKETS YOU WISH TO ASSEMBLE
2	OBTAIN THE SAME NUMBER OF TYVEK (WATER & TEAR RESISTANT) ENVELOPES
3	□ FORM 4B - CUSTOMER INFORMATION LETTER □ FORM 4C - FIRST RESPONDER REPORT □ FORM 4E - BUILDING HISTORY FORM □ FORM 4E - BUILDING HISTORY FORM □ FORM 4F - LATERAL TV REPORT (IF APPLICABLE) □ FORM 4G - CLAIMS SUBMITTAL CHECKLIST
4	TAPE OR OTHERWISE SECURE TO THE FRONT OF EACH ENVELOPE A COPY OF THE FIELD FORMS PACKET INSTRUCTIONS (MASTER IS LOCATED BEHIND THIS PAGE)
5	PLACE AT LEAST ONE COMPLETE FIELD FORMS PACKET IN EACH FIELD VEHICLE THAT MAY BE USED TO RESPOND TO A SEWER BACKUP

#### **SANITARY SEWER OVERFLOWS**

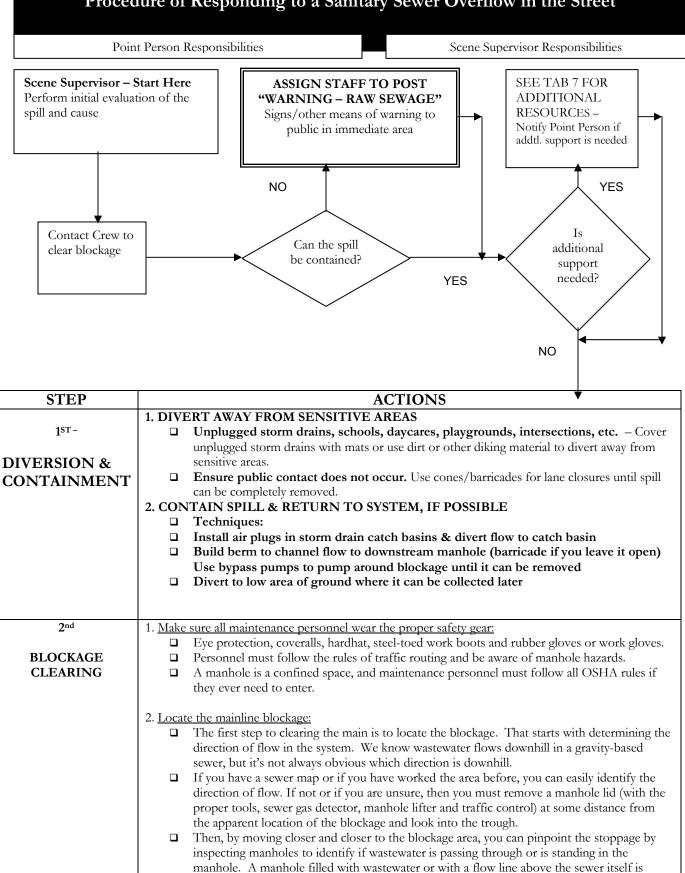
TOPIC	LOCATION
Procedure of Responding to a Sanitary Sewer Overflow in the Street	5A
(This page intentionally left blank)	5B
Procedure for Calculating Spill Volume	5C
Procedure for Calculating Spill Volume – Estimating Flow out of a Manhole	5D
Procedure for Calculating Spill Volume – Estimating Flow out of a Pick Hole	5E
Procedure for Calculating Spill Volume – Estimating Flow by Counting Service	5F
Connections	
Guide to Reporting to Regulatory Authorities	5G
Sewer Overflow Report Form	5H

#### The Responder's Role

- □ To protect public health, environment and property from sewage spill events and restore affected areas to normal as possible.
- ☐ To establish perimeters and control zones with cones, barricades, vehicles or terrain.
- ☐ To contain sewage discharged to the maximum extent possible.

Every effort must be made to prevent the discharge of sewage to surface waters.

#### Procedure of Responding to a Sanitary Sewer Overflow in the Street



typically the problem area. A full manhole means water and debris have entered the manhole but because of a blockage downstream cannot drain away. The blockage is normally between the first empty manhole (downstream) and the first full manhole (upstream). 3. Setting up: Use the sewer gas detector to determine the levels of sewer gas in the manhole. The sensor should be inserted into the sewer manhole cover access hole. If within tolerances, remove manhole cover utilizing the manhole cover puller and check sewer main to verify that it is clear. If not within tolerances crews are to ventilate air into the manhole every 15 minutes. Retest on a 15-minute interval. The next step is to position the water jet over the first empty manhole (below the stoppage) on the side nearer the blockage. Install a nozzle extension between the end of the hose and the nozzle to prevent the nozzle and hose from turning up a service lateral and causing property damage. Lower the hose, nozzle extension and nozzle (sand, grease or cleaning nozzle for day to day flushing or a penetrating nozzle for stoppages) to the bottom of the pipe (the invert). If you use a lower roller guide, insert it into the manhole and lock it in place. If you use a "tiger tail," then you must insert the jet hose through that device and tie the device in place to stabilize it. Operators shall use one of the above devices to protect the hose from being damaged while flushing the main. Remember to insert the water jet hose as far into the pipe as possible before you use the lower roller guide and engage the water pressure. Three feet is the minimum; five feet is ideal. Always use to use a leader hose – a hose section of a different color, We currently use 25 foot black leader hoses, which is attached to the end of the regular hose. The leader hose serves as a benchmark for inserting and retrieving. It helps sewer workers avoid having the hose enter or exit the pipe prematurely, thus causing injury. 4. Starting the jetter and flushing the main: Once the hose, the correct size nozzle extension and nozzle are inserted into the pipe completely and the hose is protected by a one of the above hose guide devices are in place, hydro flushing begins. Adjust the water pressure as needed: 2000 to 2500 p.s.i. for normal blockages, 2500 p.s.i. and higher for stubborn blockages. Water pressure breaks down the obstruction; water flow carries the debris out of the pipe. In sewer lines where property owner toilets have bubbled or overflowed due to high-pressure back flushing, a lower pressure must be used. This information is in the sewer flushing list and schedule. It is much more effective to clean a sewer from the lower end to the higher end of the flow. When the hose is retrieved, it works with the downward grade of the pipe and allows for more efficient cleaning. Operators are to pull the hose back in a slow continuous speed to ensure that the line is being cleaned sufficiently. Bringing the hose back too fast will leave the pipe with areas not cleaned and this is not the quality of work we do and will be unacceptable. The debris is pulled to the manhole by the water flow and the returning hose and nozzle. Experienced maintenance personnel allow the hose to enter slowly on the initial pass and pulls the hose and nozzle back occasionally to prevent them from exiting a defective pipe or becoming buried in\_debris. Caution: Always jet a sewer or storm mains a few feet at a time, returning the debris to the manhole. Pulling heavy debris is time consuming and laborious. If not done properly it can cause the hose and nozzle to be buried and stuck. Then you may need to dig up the sewer. Sanitary sewers usually contain lighter debris, less likely to cause hose entanglement (But this can and has happened before. Use care when flushing). Thus you can use longer pulls in a sanitary sewer but as carefully as possible. Always look into the bottom of the manhole for the amount and type of debris being pulled from the pipe to determine the number of passes and the length of the passes needed to clean the sewer effectively. Transfer this to the daily flushing report along with the amount of passes and severity and debris codes for every pass. It is our policy to leave the main as clean as possible with debris codes as close to zero as we can achieve. Remove the debris using the vacuum portion of the combination truck, or a debris removal hand tool.

downstream

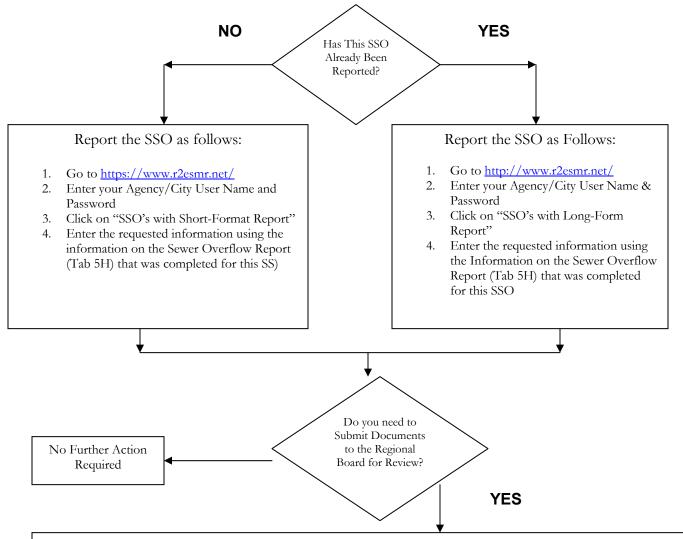
If you jet a sewer without using a vacuum system, you put the debris into solution, and it runs downstream. **This is called opening the sewer – not cleaning the sewer.** Anytime you hydro flush a sewer, completely **remove** the debris with a long handled spoon or fork or other debris catching devices to avoid future stoppages. If this cannot be done then the crew is to drag the debris into a high flow trunk main to prevent the stoppage from reoccurring

	T
	<ul> <li>5. Choosing the nozzle:         <ul> <li>Always choose the correct nozzle for the application. Nozzle selection is often the key to opening and cleaning the pipe effectively. There are too many nozzles to cover in detail here, but there are key design features to consider.</li> <li>Most common are 15-degree, 35-degree, and 45-degree nozzles. A 15-degree nozzle gives more thrust and pulling power than a 35- or 45-degree nozzle, but a 45-degree nozzle gives more cleaning power than a 15-degree nozzle.</li> <li>Often, a 15-degree nozzle is used to open a blocked pipe (mainline stoppage), and the 45-degree nozzle is used to clean effectively. Some nozzles have a penetrating orifice in the front designed to cut into the blockage and break it down while the rear holes provide thrust to drive the hose into the pipe.</li> </ul> </li> <li>There are other tricks to reach the upstream manhole, such as repositioning the jet and jet hose at a slightly different angle so that the hose and nozzle enter the pipe in a slightly different manner than before.</li> <li>Always rewind the jet hose with the water pressure on to avoid flattening the hose, causing damage to the hose or reel. Once you see the leader hose, turn off the water—it is dangerous to pull a hose out of a pipe under pressure.</li> <li>Sewer flushing should be started and completed from one manhole to the next manhole. Typical sewer flushing shots should be 250' to 400' long. Only in emergency conditions should flushing go beyond the second manhole. This would typically happen in areas that are difficult to access. The efficiency of the flushing is reduced on the longer shots and the second manhole does not get inspected since it does not get opened.</li> </ul>
3rd AREA CLEANUP	ASSIGN STAFF TO BEGIN CLEANUP IN STREET  Remove all signs of gross pollution (toilet paper, solids, grease, etc.)
	<ul> <li>Flush area w/metered water – unless raining (3 times the amount of the spill, if possible)</li> <li>Set up a berm or other means to contain all chlorinated flush water so that it can be delivered to the sewer or removed by the vactor.</li> <li>DO NOT USE ANY OTHER DISINFECTANT THAT MAY ENTER THE STORM DRAIN OR OTHER WATER SUPPLY!</li> </ul>
4 <sup>th</sup> REPORTING	<ol> <li>Photograph the spill location and the area affected</li> <li>Complete the Sewage Overflow Report (ΓΑΒ 5Η)</li> <li>Go to Side 2 and follow instructions</li> </ol>

#### SANITARY SEWER OVERFLOWS

Procedures for Determining Flow Volume and for Reporting to Regulatory Agencies

Side 2



## GUIDE FOR SUMITTING ELECTRONIC DOCUMENTS SAN FRANCISCO BAY REGIONAL WATER QUALITY CONTROL BOARD

- Submit all dcouments to the Board both as a paper copy for staff review and as an electronic file copy via Internet for archiving (electronic reporting is voluntary)
- Submit electronic documents as Portable Document Format (PDF) files
- The PDF files shall include images of signed, dated and letterhead pages as appropriate. Submit each document as a single PDF document. For example, signed cover letters accompanying reports should be included as the first page (s) of the PDF file. Each report should be submitted as a single PDF file, not separate chapters, figures, etc.
- The file name should be representative of the document or project. Example: Use "ParkRoadLosAltosRptSept03.pdf" instead of "4365.00 final"
- Submit files to the appropriate Board staff person's folder in the Board's File Transfer Protocol (FTP) site (see below)

  Document Submittal Procedure
  - 1. Access our FTP site via your Internet Browser <a href="mailto:ftp://rbnetn@rb2net.net/">ftp://rbnetn@rb2net.net/</a> User Name: rbnetn Password: sfbayrb2
  - 2. Click on "Incoming" folder
  - 3. Open the appropriate "LASTNAMEFIRSTNAME" folder for Board staff person and copy the file into that folder or the appropriate sub-folder.
  - 4. Send a confirming e-mail to the Board staff person

#### 5H

#### SANITARY SEWER OVERFLOW REPORT

#### FILL OUT ALL STARRED (\*) ITEMS AS COMPLETELY AS POSSIBLE

SIDE 2

NAME OF PERSON COMPLETING THIS REPORT:					
DATE*:		MAP ATTACHED SHOWING LOCATION?* YES NO			
INCIDENT STREET ADDRESS/SITE*:					
CITY:	COUNTY:	ZIP CODE:			
CAUSE OF SSO OCCURRED IN: LATERAL MAIN LINE	WEATHER AT TIME OF SSO:DRY  RAIN				
LINE SEGMENT STRUCTURE ID:	TO				
	SSO DETAILS*				
DATE OF SSO*:	TIME REPORTED*:	CREW ARRIVAL TIME*:			
DATE SSO STOPPED*:	TIME SSO STOPPED*:	SSO DURATION*:			
SSO RATE (GAL/MIN) *	ESTIMATED SSO VOLUME RECOVERED (GAL) *:	ESTIMATED SSO VOLUME (GAL) *:			
HOW WAS VOLUME CALCULATED? *					
CLEANUP METHODS USED*:		AMOUNT FLUSHED(GAL) *: AMOUNT FLUSH WATER RECOVERED (GAL) *:			
FINAL SSO DESTINATION*:					
RECEIVING WATERS AFFECTED*: YES NO DEVIDENCE OF FISH KILL: YES NO VISUAL OBSERVATIONS:					
ESTIMATED VOLUME DISCHARGED TO (GAL): *	AREA BARRICADED/CLOSED: YES ☐ NO				
LOCATION: *		DESCRIBE:			
SIGNS POSTED: YES NO					
NEIGHBORS NOTIFIED: YES NO					
PICTURE /VIDEO TAKEN: YES  NO DESCRIBE					
SAMPLE(S) COLLECTED: * YES \bigcup NO \bigcup	BY WHO?: *	WHEN?: *			
SAMPLE LOCATION(S):   FT UPSTREAM  FT DOWNSTREAM  AT DISCHARGE POINT CONDITIONS THAT MAY INFLUENCE SAMPLE RESULTS:  STORM DRAIN DISCHARGES  STREAM DISCHARGES RUNOFF CONTAINING ANIMAL WASTE  OTHER					
SAMPLE(S) RESULTS: * FECAL COLIFORM: DO: AMMONIA/NITROGEN:					

SUSPECTED CAUSE OF SSO: *  BLOCKAGE  IN DESCRIBE SOURCE & CAUSE OF SSO	FRASTRUCTURE FAILURE
RECOMMENDE	ED FOLLOWUP ACTIONS*
CURRENT PM FREQUENCY:	DATE OF LAST PM:
☐ 30-DAY ☐ 60-DAY ☐ 90-DAY ☐ ZONE RECOMMENDED ACTIONS: ☐ TV ☐ RE-RUN ☐ CF	HANGE CLEANING SCHEDULE REPAIR LINE SEGMENT
REPLACE LINE SEGMEN'T	
	LECTRONICALLY FOR SPILLS OVER 100 GALLONS
OFFICE OF EMERGENCY SERVICES (1-800-825-7550):	DATE AND TIME:
PERSON CONTACTING:	SPOKE TO:
CONTROL NUMBER:	
REGIONAL WATER QUALITY CONTROL BOARD - STEVE MOORE 800-852-7550	DATE AND TIME:
PERSON CONTACTING:	SPOKE TO:
FISH & GAME: 707-944-5500	DATE AND TIME
PERSON CONTACTING: OTHERS:	SPOKE TO:
OTHERS:	
CITY OF LOS ALTOS POLICE DEPARTMENT: 650-947-2770	DATE AND TIME:
PERSON CONTACTING:	SPOKE TO:
TOWN OF LOCAL TOO HILLS (50	DATE AND THE
TOWN OF LOS ALTOS HILLS 650- 941-7222	DATE AND TIME
PERSON CONTACTING:	SPOKE TO:
OTHERS?	DATE & TIME
PERSON CONTACTING:	DATECTIME
SERVICE CALL CUSTOMER NOTIFIED RE: STATUS [	☐ YES ☐ NO IF NO, WHY?:
MANAGER INFORMED: ☐ YES ☐ NO	SERVICE REQUEST NUMBER:

NOTES:							
	COPIES TO:						
MANAGER: DELIVER FINAL REPORT TO WITH COPIES TO THE							




## **WARNING!**

# RAW SEWAGE SPILL AREA CLOSED

## KEEP CHILDREN AND PETS OUT OF AREA

MAINTENANCE DIVISION 650/947-2785



## **PELIGRO!**

# DRENAGE DERRAMADO EN EL PISO

## **AREA CERRADO**

MANTENGAN NINOS Y
MASCOTAS FUERA DEL AREA

MAINTENANCE DIVISION 650/947-2785

### ATTACHMENTS

- ☐ Ordinance 67-13 Sewer Repair Responsibility Drawing
- ☐ California Regional Water Quality Control Board Letter
- □ RWQCB Reporting Requirements
- ☐ Possible Methods of Estimating Spill Volume
- □ Sanitary Sewer Overflow Report Form for Immediate Reporting by FAX
- ☐ Guide for Submitting Electronic Documents to SFBRWCQB
- ☐ City of Los Altos Guide to Preventing Sewer Backups



Appendix E – Document 3
Maintenance Division Standard Operating
Procedures for Sewer Pump Station Failure





## STANDARD OPERATING PROCEDURES FOR SEWER PUMP STATION FAILURE

EFFECTIVE DATE: FEBRUARY 12, 2015

## PINE LANE PUMP STATION

The Pine Lane pump station is owned by the City and is located within the City limits at 510 Pine Lane. The original pump station was constructed around 1962, but was abandoned and replaced by a new pump station at the new location in 2011. The pump station serves 27 properties within the City. Flow is pumped into a 30-foot long, 2-inch diameter force main that discharges into manhole C1S-506.

## In the event of multiple pump failure or loss of power:

- 1. Respond with Vac-Con (VE61-26)
- 2. Contain overflow and direct flow away from storm drains.
- 3. Empty wet well with Vac-Con.
- 4. Notify residents and ask them to reduce water usage.
- 5. Retrieve all overflows and return sewage to the sanitary sewer system.
- 6. Estimate required pump down intervals and empty wet well as required or at high level alarm.
- 7. Notify Sewer Supervisor (650/947-2873), Public Works Maintenance Services Manager (650/947-2871), Oak Alarm (408/629-4414) and Los Altos Police Department (650/947-2770) of the station's status.
- 8. Resolve the cause of malfunction ASAP.

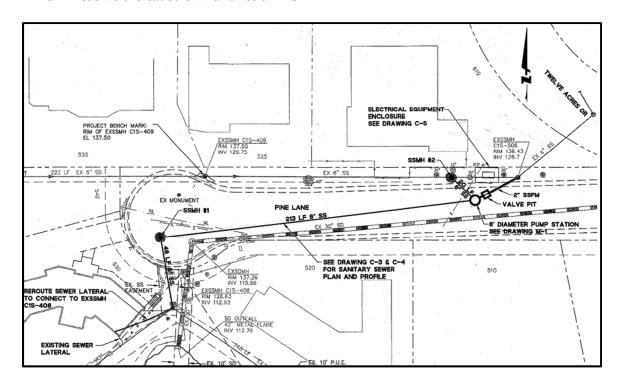


Figure 1. Pine Lane Pump Station Plan

## VAN BUREN AVENUE PUMP STATION

The Van Buren pump station is located in the City limits at the end of Van Buren Avenue, west of Dixon Way. It was constructed in the 1960s and rebuilt in 2009. The pump station serves four homes in the City. It is a submersible pump station.

## In the event of pump or power failure:

- 1. Respond with Vac-Con (VE61-26)
- 2. Contain overflow and direct flow away from storm drains.
- 3. Empty wet well with Vac-Con.
- 4. Notify residents and ask them to reduce water usage.
- 5. Retrieve all overflows and return sewage to the sanitary sewer system.
- 6. Estimate required pump down intervals and empty wet well as required or at high level alarm.
- 7. Notify Sewer Supervisor (650/947-2873), Public Works Maintenance Services Manager (650/947-2871), Oak Alarm (408/629-4414) and Los Altos Police Department (650/947-2770) of the station's status.
- 8. Resolve the cause of malfunction ASAP.

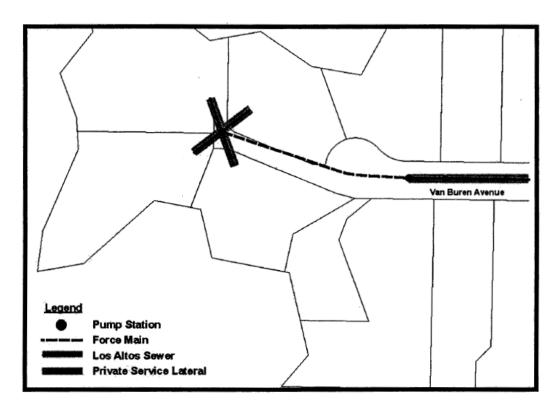


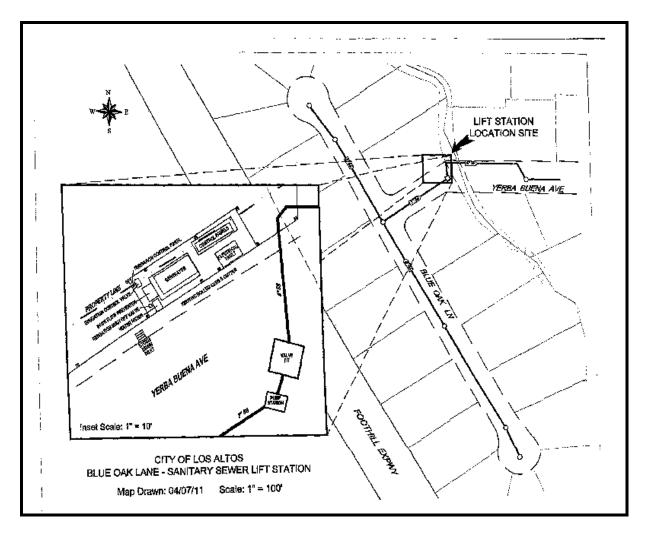
Figure 2-6. Van Buren Pump Station Schematic

## BLUE OAK LN. PUMP STATION

The Blue Oak Ln. pump station is located in the City limits at the end of Yerba Buena Ave., east of Blue Oak Ln. It was constructed in 2011. The pump station serves 21 homes in the City.

## In the event of pump or power failure:

- 1. Respond with Vac-Con (VE61-26)
- 2. Contain overflow and direct flow away from storm drains.
- 3. Empty wet well with Vac-Con.
- 4. Notify residents and ask them to reduce water usage.
- 5. Retrieve all overflows and return sewage to the sanitary sewer system.
- 6. Estimate required pump down intervals and empty wet well as required or at high level alarm.
- 7. Notify Sewer Supervisor (650/947-2873), Public Works Maintenance Services Manager (650/947-2871), Oak Alarm (408/629-4414) and Los Altos Police Department (650/947-2770) of the station's status.
- 8. Resolve the cause of malfunction ASAP.



App E3 - Basic Standard Operating Procedures for Sewer Pump Stations Failure\_FINAL.docx

Reviewed by:
Grant Gabler, Sewer Supervisor
Kishor Prasad, Maintenance Services Manager
Chris Lamm, Engineering Services Manager/City Engineer Offer Lamm
Data: 2/12/15



## Appendix F FOG Control Element Supporting Documents

## **Appendix F: FOG Control Element Supporting Documents**

## **Appendix F Documents**

- 1. List of food facilities in Los Altos
- 2. Blank restaurant inspection form
- 3. Sample FOG inspection follow-up letter
- 4. "Preventing Sewer Backups" public outreach brochure
- 5. ABAG "sewersmart.org" FOG brochure
- 6. "Watershed Watch" brochure
- 7. List of sewers cleaned on 30/60/90 day schedule, with FOG lines indicated

NameAddraA G FERRARI FOODS (Out of Business)295 NA GOOD MORNING4546AFC SUSHI AT DRAEGER'S #2342 FAKANE JAPANESE RESTAURANT250 T	Address	as high risk	Low Risk	Contact Name	Phone
iness)					Pnone
	295 MAIN STREET	z	z	HUBBARD, BILL	650-947-7930
	4546 EL CAMINO REAL, A-13	<b>&gt;</b>	z	CHOW, LING	650-235-5566
	342 FIRST STREET	z	z	Robert Thenston	650-948-4425
	250 THIRD STREET	Z	Z	Shih Kaneoya	650-941-8150
	388 MAIN STREET	Y	N	Larry Otani	650-949-2300
ALOTTA'S DELICATESSEN 2249	2249 GRANT ROAD	N	N	Mike	650-967-0599
AMBIENCE RESTAURANT 132.S	132 STATE STREET	z	z	Morgan	510-316-9254
ANDRONICO'S COMMUNITY MARKET (RANCHO SHOPPING CENTER) 690 F	690 FREMONT AVENUE	>		STIGGE, MERLIN	510-524-2696
ARCO AM/PM #83187 988 N	988 NORTH SAN ANTONIO ROAD	z	٨	SHAHEENUR RAHMAN	925-980-9638
ARMADILLO WILLY'S 1031	1031 NORTH SAN ANTONIO ROAD	<b>\</b>	Z	Frank	650-941-2922
BADRY'S CATERING 982 E	982 DOLORES STREET	z	z	Aio	650-941-5970
BASKIN-ROBBINS ICE CREAM STORE #143	264 STATE STREET	z	<b>\</b>	TRINA MORROW	510-205-0901
BELLA VITA 376 F	376 FIRST STREET	<b>\</b>	Z	John Unlu	650-917-0300
BOARDWALK RESTAURANT, THE 4940	4940 EL CAMINO REAL	<b>\</b>	Z		650-964-7500
BRIAN'S RESTAURANT (RANCHO SHOPPING CENTER) 680 F	680 FREMONT AVENUE	<b>&gt;</b>	Z	Brian	650-941-0680
BUMBLE 145 F	145 FIRST STREET	z	z		650-383-5340
BURGER TOWN 448 S	448 SAN ANTONIO ROAD SOUTH	>	z	Mike Kim	650-948-7294
CAFE NUR 280 N	280 MAIN STREET	z	z	Yousuf	650-917-2313
CAFE VITALE 987 F	987 FREMONT AVENUE	>	z	Francisco	650-559-1500
CARL'S JR RESTAURANT #7033 5000	5000 EL CAMINO REAL	Z	Z		650-965-9002
CARVEL ICE CREAM STORE #3147 2310	2310 HOMESTEAD ROAD	z	z	CHANG, JUDY	408-737-7702
CASA LUPE 185 N	185 MAIN STREET	<b>~</b>	z		650-941-7390
CHEF CHU'S 1067	1067 SAN ANTONIO ROAD NORTH	<b>*</b>	Z	Larry	650-948-2696
COURTYARD AT MARRIOTT 4320	4320 EL CAMINO REAL	z	z	CARRENO, SHERRIE	650-941-9900
	NORTH	N	γ		650-948-0881
DITTMER'S GOURMET MEATS 4540	4540 EL CAMINO REAL	N	Ν	Petra	650-941-3800
DONUT DU JOUR (Out of Business)	108 STATE STREET	Ν	N	PIZZO, HEIDI	408-941-0258
		٨	Z		650-948-4425
	4350 EL CAMINO REAL	N	Y	GREG	415-941-0244
ESTHER'S GERMAN BAKERY 987 S	987 SAN ANTONIO ROAD NORTH	Z	Z	Claudia	650-941-4463
ESTRELLITA RESTAURANT 971 S	971 SAN ANTONIO ROAD NORTH	Y	N	RUSSELL F. CLARK	650-948-9865
FIESTA VALLARTA 301 S	301 STATE STREET	Y	N	Edgar	650-559-5871
FIRST & MAIN SPORTS LOUNGE 397 N	397 MAIN STREET	<b>*</b>	z		650-949-1380
FOOTHILL PRODUCE/FELIPE'S MARKET	2310 HOMESTEAD ROAD SUITE D	z	>	DIAZ, SAIRA	650-279-3794
GO GO GYRO 4546	4546 EL CAMINO REAL A-11	z	z	George	650-949-4976
HILLVIEW SENIOR LUNCH PROGRAM 97 HI	97 HILLVIEW AVENUE	z	z	Greg, Milano	650-047-2848
HUNAN HOME'S RESTAURANT 4880	4880 EL CAMINO REAL	Y	N	YUAN, CARSON	650-965-8888
ITALIAN DELICATESSEN 139 N	139 MAIN ST	Z	Υ	TAMAR SLOAN	650-948-6745
J P LIQUORS 996 L	996 LORAINE AVENUE	Ν	N	Robert	650-941-7650
JACK IN THE BOX #421 4896	EAL	٨	Z	Rodrigo	650-964-3166
JESUIT RETREAT HOUSE 300 N	300 MANRESA WAY	z	z	Joshua Brandon	650-917-4000

		Identified			
Name	Address	as high risk	Low Risk	Contact Name	Phone
K J'S CAFE A LA CARTE	12345 EL MONTE ROAD	z	z	Lenny	650-853-0886
KIKKA SUSHI AT WHOLE FOODS MARKET	4800 EL CAMINO REAL	z	z	Gaetano	650-559-0300
LE BOULANGER	305 MAIN STREET	z	Z	Arthuro Diaz	650-949-3429
LISA'S TEA TREASURES	167 MAIN STREET	z	z	Mellissa	650-322-5544
LOS ALTOS BAKERY AND CAFE (RANCHO SHOPPING CENTER)	692 FREMONT AVENUE	N	Z	Kevin	650-559-0382
LOS ALTOS CHEVRON	2300 HOMESTEAD ROAD	N	λ	FEULNER, BILL	408-736-1135
LOS ALTOS CHRISTIAN SCHOOLS	625 MAGDALENA AVEUNE	z	<b>\</b>	SMITH, DEAN	650-948-5698
LOS ALTOS CULINARY ACADEMY	201 ALMOND AVENUE ROOM 604	z	z	Mike	650-968-6571
LOS ALTOS GOLF & COUNTRY CLUB	1560 COUNTRY CLUB DRIVE	<b>\</b>	z	ROTH, GARY	650-947-3100
LOS ALTOS GOLF & COUNTRY CLUB-MOBILE KITCHEN (Out of Business)	1560 COUNTRY CLUB DRIVE	z	z	Gary	650-947-3100
LOS ALTOS GOLF & COUNTRY CLUB-SNACK	1560 COUNTRY CLUB DRIVE	z	z	Gar	650-947-3100
LOS ALTOS GRILL	233 THIRD STREET	z	z	Keith	650-948-3524
LOS ALTOS HIGH SCHOOL	201 Almond	z	٨	Mike	
LOS ALTOS LIBRARY	13 SAN ANTONIO ROAD SOUTH	z	z	DAUBER, ELAYNE	650-948-7683
LOS ALTOS SUB-ACUTE AND REHABILITATION CENTER	809 FREMONT AVENUE	z	z	Donald	650-941-5255
LOS ALTOS UNITED METHODIST CHURCH	655 MAGDALENA AVENUE	z	z		650-948-1083
LOYOLA LIQUORS (Out of Business)	979 FREMONT AVENUE	z	<b>~</b>	DEAN, DIBAH	650-948-5450
LUCKY #723-DELI/BAKERY	2175 GRANT ROAD	<b>\</b>	z	GARCIA, AIDE	650-969-1326
LULU'S ON MAIN STREET	163 MAIN STREET	z		Joel	650-559-8226
MAIN STREET BAGELS	666 FREMONT AVENUE	Z	z	TRINH, SAN	408-226-5389
MAIN STREET CAFE & BOOKS	134 MAIN STREET	z	<b>\</b>	TOMASELLI, JAMIE	650-948-8040
MALTBY'S RESTAURANT, INC.	_	<b>\</b>	z	MALTBY, JAMES	650-917-8777
MIKADO	161 MAIN STREET	Y	Z	KIM, OCK JA	650-917-8388
MIYO YOGURT	270 MAIN STREET	Z	<b>\</b>	MATSUMOTO, DOUG	408-497-2136
MORE FLAVOR!	ROAD NORTH	N	λ	COLE, SEAN	650-949-2739
MURACCI'S JAPANESE RESTAURANT #2	244 STATE STREET	<b>~</b>	z	TAMIKO FUKUDA	650-917-1101
OPA! LOS ALTOS	325 MAIN STREET	γ		Sammy	650-209-5340
OREGANO'S WOOD-FIRED PIZZA	4546 EL CAMINO REAL A-6	N	N	KEYVAN NABAVIZADEH	650-941-3600
ORIGINAL PANCAKE HOUSE, THE	420 SAN ANTONIO ROAD SOUTH	Y	Z	MOURAD, SAM	650-559-9197
PASTA MARKET, THE	4546 EL CAMINO REAL	Z	N	Ignacio Acosta	650-949-1235
PEET'S COFFEE & TEA (367 STATE STREET)	367 STATE STREET	Y	N	GLASGOW, SHELLY	408-653-7876
PEET'S COFFEE & TEA (4598 EL CAMINO REAL)	4598 EL CAMINO REAL	N	λ	james	650-469-0035
PHO VI HOA RESTAURANT	4546 EL CAMINO REAL A-12	<b>*</b>	Z	NGUYEN, DANNY	650-947-1290
PINEAPPLE GRILL AND BAR (Out of Business)	4926 EL CAMINO REAL	z	z		650-898-0784
POMPEII	100 STATE STREET	<b>*</b>	Z	Felipe Gutierrez	650-949-2400
POSH BAGEL, THE	310 MAIN STREET	Z	N	LAO, LEN	650-941-7516
RANCHO PIZZA	630 FREMONT AVE A	Z	Z		650-949-5208
Red Berry Coffee Bar	145 Main Street	Z	Υ	Jeff Hampton	
RED PEPPER GRILL	AD J	<b>&gt;</b>	z	GURROLA, RAFAEL	408-737-8588
RESIDENCE INN BY MARIOTT	REAL	Z	N	ALVAREZ, RAMA	650-559-7890
RICK'S CAFE	205 STATE STREET	z	z	Sylvia	650-559-1941

		Identified			
Name	Address	as high risk	Low Risk	Low Risk   Contact Name	Phone
RITE AID #5886	2310 HOMESTEAD ROAD	z	>	ANDRADE, CARLOS	408-774-0131
ROUND TABLE PIZZA #2	399 FIRST STREET	z	z	LEVENS, PAMELA	408-446-0426
SATURA CAKES	200 MAIN STREET	z	z	John	650-948-3300
SEE'S CANDIES #64	4844 EL CAMINO REAL	z	<b>&gt;</b>		650-961-4500
SHELL GAS STATION	929 FREMONT AVENUE	z	>	Tess	650-949-3746
SKIP'S PLACE PIZZA, ETC.	299 FIRST STREET	z	z	HA, DAVID	650-949-1170
SPOT A PIZZA PLACE	133 MAIN STREET	z	z	MARIK, KELLY	650-947-7768
STANDARD LIQUOR	303 FIRST STREET	z	>	SINGH, JASPAL	650-949-2100
STARBUCK'S COFFEE # 571	296 MAIN STREET	z	<b>\</b>	ANTHONY, JOHN	415-917-1359
STARBUCK'S COFFEE #5280	654 FREMONT AVEUNE	z	>	MATTAUSON, DAVID	408-949-3565
SUDAM KOREAN CUISINE	4546 EL CAMINO REAL A-5	z	z	Daitong Suh	650-949-1200
SUMIKA	236 PLAZA CENTRAL	z	z	OZAWA, KUNIKO	650-941-5592
SUMO JAPANESE RESTAURANT	355 STATE STREET	z	z	CHEN, TONY	650-941-9898
SUSHIKO	4546 EI CAMINO REAL A-4	٨	z	Heesui Kim	650-559-9218
SWEET SHOP	994 LOS ALTOS AVENUE	z	>	Sandy	650-941-7467
TERRACES AT LOS ALTOS, THE	373 PINE LANE	z	z	Martin Neiman	650-948-8291
TOM'S DEPOT ICE CREAM & GRILL	991 FREMONT AVENUE	>	z	GONZALEZ, MARIA I	650-948-8515
TOUR EIFFEL VIETNAMESE RESTAURANT	200 STATE STREET	<b>&gt;</b>	z	LAM, TAI	650-917-1328
TRADER JOE'S #127	2310 HOMESTEAD ROAD	z	>	Kevin	408-245-1917
UNION 76	330 SOUTH SAN ANTONIO ROAD	z	<b>&gt;</b>		650-948-4771
VILLAGE KEBAB	233 STATE STREET	z	z	Aziz Dogan	650-397-5620
VILLAGE PANTRY	184 SECOND STREET	٨	z	DAVID OGILVIE	408-315-9528
VITAMIN SHOPPE, THE	4756 EL CAMINO REAL	z	>	ALAN SEIM	650-559-7780
WALGREENS DRUG STORE	303 SECOND STREET	z	<b>&gt;</b>	KO, BEN	650-949-8150
WEST FRESH CATERING	4546 EL CAMINO REAL B-12	Z	Z	Arnuled morales	650-941-9888
WHOLE FOODS MARKET- BAKERY	4800 EL CAMINO REAL	Z	Z	BECK, KIM	650-559-0300
WHOLE FOODS MARKET RESTAURANT	4800 EL CAMINO REAL	λ	Z	Gaetano	650-559-0300
WILDBERRY YOGURT	656 FREMONT AVENUE A	z	>		650-917-6188





## City of Los Altos FSE FOG Inspection Report

Name of Facility:Address:	Inspection Date:
Name and Title of Facility Contact: Interceptor/Trap Location: Estimated Interceptor/Trap Size (Gallons): Interceptor/Trap Liquid Depth:inches	
FACILITY INSPECTION: Grease Removal Equipment	t (GRE)
<ol> <li>Floating Fats, Oils, and Grease (FOG) Layer -(FF)</li> <li>Settable Solids (SS) Thickness:inches</li> <li>Total FF and SS Thickness:inches % Acc</li> <li>Mechanical Condition: See Results for Deficiencies</li> <li>Last cleaning/pump-out date:</li> <li>INTERCEPTOR/TRAP INSPECTION RESULTS</li> <li>Facility is in COMPLIANCE. No corrective action is required.</li> </ol>	umulated FOG and SS:%
Noncompliance  Interceptor/Trap is inaccessible for inspection Interceptor/Trap FOG and settable solids capacity exceeded Excessive FOG in the sample box	Corrective Actions  Promptly remove obstructions Pump out Interceptor/Trap completely  Pump out sample box completely when GRE is serviced
<ul> <li>□ Discharge (Effluent Line) restricted</li> <li>□ Baffle tubes plugged, submerged, damaged or missing</li> <li>□ Pumping Frequency not within required interval</li> <li>□ Insufficient GRE record keeping</li> </ul>	<ul> <li>☐ Clean effluent line (Hydro-jet)</li> <li>☐ Repair or replace baffle tubes</li> <li>☐ Pump interceptor/trap within required frequency interval</li> <li>☐ Maintain GRE Log Sheet</li> </ul>
<u>KITCHEN BMP INSPECTION RESULTS</u> ☐ Facility is in <b>COMPLIANCE</b> . No corrective action is requi	red at this time
Noncompliance  Food grinder (garbage disposal) installed  Drain screens missing/damaged/clogged  Employees observed not following scraping practices  Missing/inadequate or inaccessible absorbing materials  Employee Training Log missing or not current	Corrective Actions  Remove food grinder (garbage disposal) Install/repair/clean drain screen(s) Train employees on scraping practices Make available/accessible grease adsorbent grease material for spills Train employees on all BMPs & update Training Log
STORM WATER NPDES INSPECTION RESULTS  Facility is in COMPLIANCE. No corrective action is requi	red at this time
Noncompliance  Dumpsters messy/leaking/damaged Dumpster lids open Evidence of non-irrigation outdoor water usage Employees observed cleaning mats outside Grease container leaking/spilled, not present, or improperly labeled Grease Collection Log missing or not current	Corrective Actions  Ensure dumpster area is well maintained Ensure dumpster lids are kept closed and secured Limit outdoor water usage to irrigation only Clean mats inside or in designated cleaning area Provide, properly label, & maintain waste grease container  Make available/accessible and Grease Collection Log
The above checked item(s) must be corrected within	days of receipt of this Notice of Noncompliance.
Comments:	



Department of Public Works Engineering Division One North San Antonio Road Los Altos, California 94022-3087 (650) 947-2780 Fax (650) 947-2732

May 28, 2014

[FSE Manager] [FSE Name] [Street Address] Los Altos, CA [Zip]

## SUBJECT: WATER QUALITY PROTECTION INSPECTION SUMMARY REPORT – STATUS OF FINDINGS AND ACTION ITEMS

Dear [FSE Manager]

The City's Sewer Use Ordinance (SUO) Chapter 10.08 of the City of Los Altos Municipal Code (LAMC) is designed to protect the City's waste water and stormwater collection systems. The SUO requires food service facilities to have a properly sized Grease control Device (GCD) and to remove the contents of the GCD periodically to prevent fats, oils and grease (FOG) from entering the sanitary sewer.

On [Original date and Follow-up date], the City of Los Altos conducted inspections of your restaurant located at [Street Address]. You were notified after each inspection of deficiencies. Attached is a table that summarizes the findings of this inspection. This table indicates that there are remaining issues noted during previous inspections that are still unresolved.

By June 9, 2014 the deficiencies identified in the attacked table must be corrected in the manner indicated in the table. Continued violations of Chapter 10 of the LAMC may be subject to criminal penalties. If the required actions included in the attached table have not been addressed by a compliance date of June 9, 2014, the City has the authority to cite and fine your restaurant.

These action items will help the City minimize FOG in our sewer system and prevent pollution of our local water bodies. Please contact Aida Fairman with the City of Los Altos at (650) 947-2603 if you have any questions.

Sincerely,

Aida Fairman, P.E.

Associate Civil Engineer

Cc: Kyle Wagner, EEC

Attachment

Finding	Action	Finding Date(s)	Compliance Date
Maintenance Log not Properly Maintained	A maintenance log is required and shall document all grease removal device cleaning events, including the date of cleaning and the amount of contents removed. Grease removal device maintenance records shall be retained for a minimum of three years and made available to City inspectors upon request (Los Altos Municipal Code (LAMC) §10.08.280.D). All records were not available during the inspection. The facility shall properly document all future maintenance activities.  Please use the Grease Trap Maintenance Activity Log provided to you during the 3/20/2014 inspection to document future grease removal device cleaning events. By June 9, 2014, please fax a copy of the updated log sheet to the City FOG Inspection Representative (Attn. Kyle Wagner 714-667-2310).	3/20/2014 4/21/2014	Ongoing
Yellow Grease (Tallow) Bin Maintenace Log not Updated	Yellow grease (tallow) bin maintenance logs were provided to your facility during the 3/20/2014 inspection conducted by the City of Los Altos representative. The City of Los Altos requires that all food service establishments track and maintain records for maintenance activities conducted for the yellow grease bin. Records shall be retained for a minimum of three years. By June 9, 2014, please fax a copy of the updated log sheet to the City FOG Inspection Representative (Attn. Kyle Wagner 714-667-2310).	3/20/2014	Ongoing
Employee Training Logs not Updated	Employee training material and employee training logs were provided to your facility during the 3/20/2014 inspection conducted by the City of Los Altos representative. The City of Los Altos requires that all food service establishments train their employees on how to properly manage fats, oils and grease (FOG) to prevent FOG discharge to the sewer system. Each employee should sign the Employee Training Log Sheet to indicate that training has been conducted.	3/20/2014	Compliant as of 4/21/2014
Insufficient Grease Removal Device Maintenance: Over- Accumulation of FOG	LAMC §10.08.280.D requires that the contents of grease removal devices be removed periodically as necessary in order to prevent the discharge of grease into the sewer system. A standard rule of thumb is that grease removal devices do not operate properly if the accumulation of FOG and settled solids is allowed to exceed 25% of the capacity of the unit. During the recent inspection, the FOG content of the grease removal device was observed and estimated to exceed 25% of the unit's capacity.  The City Los Altos, or EEC as authorized by the City of Los Altos, will conduct unscheduled follow-up inspections to ensure compliance.	3/20/2014 4/21/2014	Compliant as of 4/21/2014





## How to prevent a Sewer Backup or Backflow?

## **Tips for Homeowners and Renters**

Sanitary sewer systems are designed to handle three types of waste products: used water, human body waste, and toilet paper.

## **To Prevent Backups:**

- DO NOT pour grease, fats, and oils from cooking down the drain.
- DO NOT use the sewer to dispose of food scraps.
- DO NOT use the toilet as a wastebasket for garbage and chemicals.
- DO NOT put "flushable wipe" products down the drain.
- DO NOT flush feminine hygiene products down the drain.

## Do the following to Prevent Backups:

- ✓ DO: Collect grease in a container and dispose of it in the garbage.
- ✓ DO: Place food scraps in the garbage and dispose of it in the garbage.
- ✓ DO: Place a wastebasket in the bathroom to dispose of solid waste, feminine products and "flushable wipes."

## **Special Tips:**

**Avoid** planting trees with shallow, spreading root systems near your sewer lateral. The roots seek water sources.

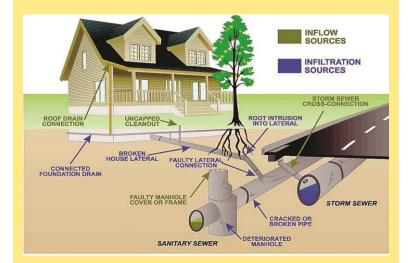
Install and maintain a backflow device and a cleanout.

## If a backup or backflow causes flooding in your home

- ✓ Turn off central heat and air-conditioning systems and prevent flow from reaching floor vents by using towels or blankets as a berm.
- ✓ Do not attempt to clean it yourself.
- Leave items in the affected area for the experts to handle.
- Call an experienced restoration company for cleanup and removal of affected surfaces.
- ✓ Keep people and pets away from the affected area(s).
- Report a claim to your homeowner's insurance carrier.
- ✓ If you had recent plumbing work, contact your plumber or contractor.
- ✓ If you have a claim against your city or local sewer district, file your claim as soon as possible.

### **Potential Sewer Problems**

A backup typically occurs in a home's plumbing system or lateral and will not cause damage if you discontinue using the plumbing fixtures until the system is cleared. Most slow-moving drains, toilets, or backups can be remedied with drain cleaners or a plunger. If your own methods fail, call a plumber. If the plumber establishes that the problem is not in your line, call your City's claim liaison.



**A backflow** may mean that the city main is blocked and wastewater is backing up into your lateral line and home. If you experience a backflow, call your local sewer or sanitation district *immediately*.

## When you submit a Sewer Claim

- Appropriate personnel will be dispatched to investigate and remedy any problem in the city or sewer district main or lateral maintained by the city or district.
- The homeowner is responsible for clearing any blockage in the home's plumbing system or maintained lateral and for any resulting flooding damage to the structure.
- The homeowner is also responsible for damage occurring due to an improperly constructed lateral, including a lack of required backflow prevention devices or illegal hookups.
- City or sewer district personnel will provide advice and assistance if a backflow occurs due to an obstruction originating from the city/town.



## THE BAD NEWS

Fats, Oils and Grease (FOG) will clog your pipes and backup into your home waterways. FOG CLOGS, or a sewer spill in the street that goes down may cause a sewage into the Bay or other the storm drain and

## **SEWER SMART FACTS FOG CLOGS**

- 1. US EPA shows that 65% of all sewer spills are F0G-related.
- 2. The majority of F0G-related sewer backups and spills originate in residential areas.
- and inconvenience if your sewer system backs up Clogged sewer pipes can cost you lots of money on your property.

## Grease Drop-off Centers

disposal techniques. Drop off locations in the greater Bay sanitary district or public works department for proper Please check with your local sewer service provider, Area are listed on the Sewer Smart website. Visit sewersmart.org for a step-by-step guide to sewer maintenance in your home.

**THE GOOD NEWS** 

Sewer backups and sanitary hese Sewer Smart Tips preventable. Just follow sewer overflows are rom Backup Buster:

- down the drain. Dispose of them properly. 1. Do not pour fats, oils and grease
- 2. Put a backflow device on your sewer cleanout if you are at risk of a sewer backflow.
- Plant appropriate trees but don't plant them over your sewer lateral.
- 4. Don't let your toilet turn on you! Be prepared for disaster.
- 5. Have a plan to maintain your sewer system annually.






## **JON'T LET YOUR SEWER YOUR NEIGHBORS TURN ON YOU OR**



"DO NOT Pour Fats, Oils or Grease(FOG)



## FOG 0 & A



Q. What is F0G?

A. Fats, oils and grease from food preparation, packaged foods and food scraps.

## Q. Where does it come from?

A. Meat fats and juices, lard, cooking oil, shortening, butter, margarine, food scraps, baking goods, olive oil, dressing, sauces and dairy products.

## Why shouldn't fats, oils and grease go down the drain?

A. Fats, oils and grease stick to the insides of sewer pipes when washed down the kitchen plumbing system. This solidifies and can block pipes. Clogged pipes cause sewer backups and sewage spills on residential property and on the street.

## Q. How does it affect me?

A. Improper FOG disposal leads to costly sewer backups and overflows, increased sewer rates, public health and environmental hazards as it washes down storm drains and into bays, water ways and creeks.

Residents make the biggest difference when it comes to reducing sewer backups and spills by adhering to Sewer Smart tips.

# FOG = FATS, OILS & GREASE

## Q. What can I do?

- A. Here are some quick **Dos & Don'ts** to keep fats, oils and grease out of our sewer system.
- Wipe down greasy pots and pans with a dry paper towel and dispose of it in your kitchen scrap recycling or garbage.
- X Do not pour FOG down the garbage disposal or sink drain.
- X Do not use hot water to wash the grease down the drain.
- ✓ Pour cooled oil, fats and grease into a can or other container with a tight lid (coffee can, glass jar or plastic container) and dispose of it in the garbage.
- If your city's green waste program allows disposal of food scraps – include FOG. It will be recycled into rich compost.
- ✓ Use baskets or strainers in sink drains to catch food scraps and other solids – and dispose of them in the trash.
- ✓ Drop off large amounts of F0G at your local recycling center, especially if you use a turkey fryer this holiday season and have a large amount of oil leftover. Once cooled, pour the oil into a container and dispose of it at your local collection center.

## Q. What are businesses doing?

A. FOG is discharged not only by residents but also by businesses. Food handling establishments are required to install and maintain grease traps or interceptors and have a management plan in place to prevent FOG discharge. Other industrial businesses are regulated and inspected regularly to ensure minimal FOG discharge. Working together we can all help prevent sewer clogging and sanitary sewer overflows (SSOs) and protect our environment.

## Q. Isn't throwing grease into the landfill just creating a different problem?

A. FOG effectively breaks down under landfill conditions over time. Fats, oils and grease cause greater environmental problems when they enter the wastewater system and end up in our waterways, the bay or ocean, impacting marine life.



www.sewersmart.org



## **Watershed Watch**

The Watershed Watch Campaign is a public education initiative of the Santa Clara Valley Urban Runoff Pollution Prevention Program (SCVURPPP), a coalition of local government agencies. Members include the cities of Campbell, Cupertino, Los Altos, Milpitas, Monte Sereno, Mountain View, Palo Alto, San Jose, Santa Clara, Saratoga, Sunnyvale, the County of Santa Clara, the Santa Clara Valley Water District and the towns of Los Gatos and Los Altos Hills. For more information about SCVURPPP, please visit www.scvurppp.org

The Watershed Watch Campaign is dedicated to raising awareness about water pollution in our creeks and the Bay, and encouraging actions that prevent urban runoff pollution and protect our watershed.

Visit the Watershed Watch website at www.myWatershedWatch.org or call I (866) WATERSHED for more information such as:

- **♦ Pollution prevention tips**
- **♦** How to find a Green Gardener
- Less toxic methods of pest control
- Volunteer opportunities
- **♦** Automotive care tips
- Discount offers from local businesses
- **♦ Programs for educators**
- Fun for kids



## Call to report:

## Illegal dumping in or near storm drains

Campbell, Los Gatos, (408) 354-5385 Monte Sereno, Saratoga (408) 777-3354 Cupertino Los Altos (650) 947-2770 Los Altos Hills (650) 941-7222 Milpitas 911 Mountain View (650) 903-6378 Palo Alto (24 hour support) (650) 329-2413 (408) 945-3000 San lose (24 hour support) Santa Clara (24 hour support) (408) 615-5580 Sunnyvale (408) 730-7270

Unincorporated

Santa Clara County (408) 918-3400

In case of emergencies or after business hours, please call 911 to report the incident

## Illegal dumping in creeks

Santa Clara Valley Water District Pollution Prevention Hot Line (24 hour support) I (888) 510-5151

www.valleywater.org

## Polluting vehicles'

license numbers I (800) EXHAUST www.baaqmd.gov/exhaust/exhaust.htm

### Litterbugs

in Santa Clara County (408) 277-4111 email: stopvehiclelittering@sanjoseca.gov

## For more information:

## Disposal of hazardous household products

Santa Clara County Household

Hazardous Waste Program (408) 299-7300 www.HHW.org

## City of Palo Alto's Household

Hazardous Waste Program (650) 496-6980

www.cleanbay.org

## Recycling

Santa Clara County

Recycling Hotline I (800) 533-8414

www.recyclestuff.org

## Carpooling

Rides for Bay Area Commuters 511

www.511.org


## Storm water pollution prevention

Watershed Watch Hotline: I (866) WATERSHED

(928-3774)

www.myWatershedWatch.org

## You are the Solution to Water Pollution





## You live in a watershed

A watershed is a land area that drains rain and other water into a creek, river, lake, wetland, bay or groundwater aquifer. Rain and irrigation from lawns and gardens wash pollutants off surfaces like streets, sidewalks, roofs, driveways and parking lots, into storm drains and creeks, and out to the Bay.

## You may live miles away from the Bay and still be polluting its waters

Water from your neighborhood enters the storm drain system and flows directly to local creeks and the Bay without any treatment. It often is contaminated by pollutants that can be toxic to fish, wildlife, and people.

Residents and small businesses are the leading causes of local storm water pollution, and have become the primary threats to the Bay. Pollutants that get into storm water because of our daily choices and activities can end up in our creeks and the Bay. You may be polluting the Bay without realizing it.

## Storm drains carry water and pollutants directly to our local creeks and the Bay.

Never put anything into the gutter, street or storm drain. Help prevent pollutants from entering local storm drains.

## Storm water pollutants like these come from our everyday activities:

- Motor oil and auto fluids which leak from our vehicles
- Antifreeze, oil, paint or household cleaners dumped or rinsed into the gutter
- Soap and dirt from washing cars in the driveway or street
- Litter and grime that collects on parking lots and sidewalks
- Weed killers, fertilizers and pesticides that are washed off lawns
- Pet waste left on lawns, streets, in the gutter or on sidewalks

- Dirt, leaves and lawn clippings that clog storm drains and choke creeks with too much organic material, depriving them of vital oxygen
- Soil from construction or landscaping that erodes or blows into the street, often containing pesticides or other pollutants
- Pollutants in the air carried by rain through storm drains into our creeks





### **Chores**

Keep garbage and recycling cans tightly covered to prevent litter from being blown away or scattered by foraging animals.



- Clean leaves and trash out of your rain and street gutters.
- When using a cleaning company (e.g. carpet cleaners, window washers, power washers), be sure they dispose of wastewater in a utility sink, toilet, sanitary sewer cleanout, or a vegetated area.
- Dispose of pet waste in the garbage.

## Lawn and Garden

Use "green" gardening methods such as conserving water, planting native plants, protecting the soil and



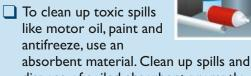
- reducing the use of toxic pesticides.
- Adjust your sprinklers or irrigation systems to prevent over-watering, and prevent water from draining onto paved surfaces such as driveways and sidewalks.
- Use a broom, not a hose, to clean up outside.
- Compost leaves and yard clippings, or recycle them through your yard waste recycling program.
- Sweep dirt into landscaping to prevent it from entering storm drains.
- When using a gardening service, be sure they follow the guidelines listed above.

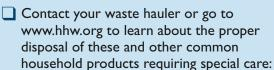


## Home **Improvement Projects**

- Rinse latex paint tools in a sink, not outdoors.
- Drain your pool or spa into a sanitary sewer cleanout or drain to a vegetated area, not into a street or storm drain.
- Keep concrete, cement, dirt or mortar from blowing or flowing into the street or storm drain. Don't wash tools or dispose of excess materials in the gutter or storm drain.
- Provide landscaping next to sidewalks and driveways to collect runoff from paved surfaces.
- Use "green building" materials and practices, such as pervious paving, for your next project.

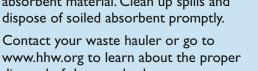
## Household **Hazardous Waste Disposal**





- Fluorescent light bulbs
   Medicines
- Pesticides
- Cleaning chemicals and solvents
- Batteries
- Paints and paint thinners





- Motor oil and filters
- Toxic spills and clean ups greater than one gallon
- Electronics



Printed on FSC 55% recycled paper with 30% post consumer waste, acid free, using soy-based inks. 08/10

FSC



## **Automotive**

Regularly maintain your vehicle to prevent airpolluting exhaust and leaks of auto fluids. Fix leaks promptly.



- If you change your own oil, recycle it and the filter with your local curbside recycling pickup, or through a household hazardous waste collection program.
- Use a commercial car wash, or wash cars on a lawn or dirt surface. Empty your bucket of soapy water into a sink or toilet.
- Keep a trash bag in the car. Collect all trash and dispose of it properly.
- When hauling by truck, enclose your loads or cover with a tarp.

## **Protect and Enjoy** Your Watershed

If you see litter, pick it up and put it in a trash can.



- Buy fewer harsh or toxic cleaning chemicals. Store and dispose of them properly.
- Cars pollute air and water, so drive less.
- Ride a bike or walk along a creek. For trail information, visit www.parkhere.org
- Take a walk along the wetlands with a naturalist. Call the Don Edwards San Francisco Bay National Wildlife Refuge at Alviso at
  - (408) 262-5513 for more details.
- Adopt your local creek or park. For these and other volunteer opportunities visit www.myWatershedWatch.org
- Create a legacy of pollution prevention. Teach your children about the importance of protecting the watershed for the health and survival of all living things. Show them how to prevent storm water pollution.



мн	мн	Location	Length between M/H's	Amount of H20 used	Debris Type	Initial Debris Severity	Nozzle	FOG Segments	Comments :	Crews Initials	Date of Flushing	Time of Completion
F2S-514	F2S-512	First	269				Grease	FOG				-
F2S-501	F2S-514	First	309				Grease	FOG				
F2S-502	F2S-501	First	319				Grease	FOG				
F2S-111	F2S-502	First	301				Grease	FOG				
F2S-109	F2S-111	First	278				Grease	FOG				
		Alley 1st/2nd	305				Grease	FOG	Use <u>LOW</u> Pressure 800- 1000psi.			
F2S-503	F2S-506	Alley 1st/2nd	324				Grease	FOG	Use LOW Pressure 800- 1000psi/ Inform 338 2nd St. before flushing			
		Alley 1st/2nd	331				Grease	FOG				
		Alley 2nd/3rd	290				Grease	FOG				
		Alley 2nd/3rd	297				Grease	FOG				
F2S-110	F2S-202	Alley 1st/2nd	352				Grease	FOG				
F2S-110	F2S-109	Plaza S / 1st	197				Grease	FOG	Use <u>LOW</u> Pressure 800- 1000psi.			
F2S-205	F2S-204	Plaza S / 1st	292				Grease	FOG				
		Plaza S / 1st	351				Grease	FOG	Use <u>LOW</u> Pressure 800- 1000psi. Remove c/o cap at chicos			
F2S-206	F2S-208	Plaza S / 1st	335				Grease	FOG				
F2S-206	F2S-205	Plaza S / 1st	350				Grease	FOG	Use <u>LOW</u> Pressure 800- 1000psi.			
E2S-512	F2S-206	Plaza S / 1st	360				Grease	FOG	Use LOW Pressure 800- 1000 psi./inform 151 Main St. before flushing			
E2S-510	E2S-508	SAR	370				Grease	FOG				
E2S-510	E2S-512	SAR	260				Grease	FOG				
E2S-506	E2S-508	W. Edith	237				Grease	FOG				
E2S-507	E2S-506	W. Edith	360				Grease	FOG				
		Fremont	298				Grease	FOG	Use 4" proofer. Check upstream manhole to confirm hose went all the way.			
	J4S-206		350				Grease	FOG				

1 = Grit

2 = Grease

3 = Liquified Grease

4 = Roots

5 = Other material

**Debris Severity** 

1 = clear

2 = Moderate

3 = Heavy

мн	мн	Location	Length between M/H's	Amount of H20 used	Debris Type	Initial Debris Severity	Nozzle	FOG Segments	Comments :	Crews Initials	Date of Flushing	Time of Completion
L5S-101	L5S-118	Crooked Creek Dr.	144				Grease	FOG				
M6S-204	M6S-305	Grant Rd.	369				Grease	FOG				
L6S-519	M6S-204	Grant Rd.	375				Grease	FOG				
L6S-518	L6S-519	Grant Rd.	17				Grease	FOG				
L6S-517	L6S-518	Easement	252				Grease	FOG				
L6S-516	L6S-517	Easement	158				Grease	FOG				
L6S-510	L6S-517	Easement	185				Grease	FOG				
L6S-511	L6S-510	Easement	26				Grease	FOG				
G4S-412	G4S-405	Parma Way	269				Grease	FOG				

Started:	Supervisor Signature: Date:	
30-day Flushing Date Completed:	Superintendent Review:Date:	_
11	Strikethrough on line segments that were root foamed in sees will be televised in Summer 2006 per MAR and	Summer 2006. Lines will be flushed

## Sample observed results:

Type of Debris - 1, 2, 3 would be grit, grease and liquefied grease

**Severity of Debris** - 1, 2, 3 would indicate no grit, moderate grease and heavy liquefied grease

Debris Type:

1 = Grit

2 = Grease

3 = Liquified Grease

30-day Flushing Date

4 = Roots

5 = Other material

**Debris Severity** 

1 = clear

2 = Moderate

3 = Heavy

			Length	Amount	Dalada	Initial		500		0	D-4f	Time
мн	МН	Location	between M/H's	of H20 used	Debris Type	Debris Severity	Nozzle	FOG Segments	Comments :	Crews Initials	Date of Flushing	Time of Completion
F2S-112	F2S-115	First/Main	380				Grease	FOG				•
F2S-113	F2S-112	First	170				Grease	FOG				
E2S-412	F2S-108	First	300				Grease	FOG				
E2S-405	E2S-412	First	300				Grease	FOG				
E1S-610	E2S-405	First	314				Grease	FOG				
F2S-114	F2S-113	Plaza Central	320				Grease	FOG				
E2S-502	F2S-114	Plaza Central	363				Grease	FOG				
E2S-515	E2S-502	Plaza Central	350				Grease	FOG				
E2S-501	E2S-515	State at 4th	360				Grease	FOG				
E2S-415	E2S-413	Alleyway off Shasta	274				Grease	FOG	Remove from maintenance			
E2S-407	E2S-406	Edith to Shasta	340				Grease	FOG				
E2S-413	F2S-101	Plaza N	130				Grease	FOG				
E2S-413A	E2S-413	Plaza N	185				Grease	FOG				
E2S-409	E2S-411	Alley @ 2nd/3rd	227				Grease	FOG				
E2S-410	E2S-409	Alley @ 2nd/3rd	200				Grease	FOG				
									Remove clean out cap at			
E2S-403	E2S-410	Plaza N	316				Grease	FOG	102 3rd st. Use low pressure.			
		Alley @ 3rd/4th	170				Grease	FOG	process.c.			
E2S-402		Plaza North	156				Grease	FOG				
E2S-401	E2S-402	3rd St	47				Grease	FOG				
		3rd St	383				Grease	FOG				
E2S-504	E2S-401	3rd St	176				Grease	FOG				
E2S-503		4th St.	178				Grease	FOG				
E2S-503		4th St.	140				Grease	FOG				
E2S-505	E2S-503	Plaza North	166				Grease	FOG				
		Plaza North	168				Grease	FOG	Use <u>LOW</u> Pressure 800- 1000psi.			
F2S-616	F2S-611	Lyell/Gabilan	251				Grease	FOG				
J5S-406	J5S-404	B St.	233				Grease	FOG				

**Debris Severity** 

1 = Grit

2 = Grease

3 = Liquified Grease

4 = Roots

5 = Other material

1 = clear 2 = Moderate

3 = Heavy

			Length between	Amount of H20	Debris	Initial Debris		FOG		Crews	Date of	Time of
МН	MH	Location	M/H's	used	Туре	Severity	Nozzle		Comments :	Initials	Flushing	Completion
J5S-406	J5S-405	B St.	177				Grease	FOG				
J5S-407	J5S-406	Carob Ln.	230				Grease	FOG				
I7S-505	I7S-501	Joel Way	153				Grease	FOG				
B3S-504	B3S-501	ECR/E. DISTEL	324				Grease	FOG	8 " main use 8" proofer / skid			
B3S-506	B3S-504	ECR/W. DISTEL	237				Grease	FOG	8 " main use 8" proofer / skid			
B3S-506	B3S-511	ECR/W. DISTEL	295				Grease	FOG	8 " main use 8" proofer / skid			
B3S-507	B3S-506	ECR/W. DISTEL	97				Grease	FOG	8 " main use 8" proofer / skid			
B3S-510	B3S-507	ECR/W. DISTEL	332				Grease	FOG	8 " main use 8" proofer / skid			
B3S-403	B3S-510	ECR/W. DISTEL	334				Grease	FOG	8 " main use 8" proofer / skid			
B3S-405	B3S-403	ECR/W. DISTEL	322				Grease	FOG	8 " main use 8" proofer / skid			
B3S-301	B3S-405	ECR/W. DISTEL	330				Grease	FOG	8 " main use 8" proofer / skid			
B2S-304	B2S-301	ECR/SHOWERS	335				Grease	FOG	8 " main use 8" proofer / skid Use LOW Pressure 800- 1000psi.			
B2S-303	B2S-304	ECR/SHOWERS	387				Grease	FOG	8 " main use 8" proofer / skid, take a picture of MH			
B2S-310	B2S-303	ECR	270				Grease	FOG	8 " main use 8" proofer / skid			
B2S-319	B2S-310	Sherwood/ECR	103				Grease	FOG	8 " main use 8" proofer / skid			
B2S-308	B2S-319	Acacia Alley	218				Grease	FOG	8 " main use 8" proofer / skid			
B2S-216	B2S-217	Acacia Alley	190				Grease	FOG	8 " main use 8" proofer / skid			
B2S-213	B2S-216	Acacia Alley	190				Grease	FOG	8 " main use 8" proofer / skid			
B2S-220	B2S-213	Acacia Alley	94				Grease	FOG	8 " main use 8" proofer / skid			
B2S-307	B2S-220	Acacia Alley	52				Grease	FOG	8 " main use 8" proofer / skid			

1 = Grit

2 = Grease

3 = Liquified Grease

4 = Roots

5 = Other material

**Debris Severity** 

1 = clear

2 = Moderate

3 = Heavy

мн	МН	Location	Length between M/H's	Amount of H20 used	Debris Type	Initial Debris Severity	Nozzle	FOG Segments	Comments :	Crews Initials	Date of Flushing	Time of Completion
B2S-307	B2S-308	Acacia Alley	106				Grease	FOG	8 " main use 8" proofer / skid			
B2S-212	B2S-307	Acacia	139				Grease	FOG	8 " main use 8" proofer / skid			
B2S-210	B2S-215	SAR/Loucks	215				Grease	FOG	8 " main use 8" proofer / skid			
B2S-211	B2S-210	Market/SAR	199				Grease	FOG	8 " main use 8" proofer / skid			
B2S-212	B2S-211	Market	149				Grease	FOG	8 " main use 8" proofer / skid			
B2S-313	B2S-212	Market	121				Grease	FOG	8 " main use 8" proofer / skid			

60-day flushing date Completed:	Date: Superintendent	
	Strikethrough on line segments that were root foamed in Summerness will be televised in Summer 2006 per MAR and BJM.	r 2006. Lines will be flushed

Supervisor Signature:\_\_\_\_\_

## Sample observed results:

**Type of Debris** - 1, 2, 3 would be grit, grease and liquified grease

**Severity of Debris** - 1, 2, 3 would indicate no grit, moderate grease and heavy liquified grease

Debris Type:

1 = Grit

60-day flushing date

started:

2 = Grease

3 = Liquified Grease

4 = Roots

5 = Other material

**Debris Severity** 

1 = clear

2 = Moderate

3 = Heavy

мн	мн	Location	_	Amount of H20 used	Debris Type	Debris Severity	Nozzle	FOG Segments	Comments :	Crews Initials	Date of Flushing	Time of Completion
E4S-503	E4S-502	Arroyo Rd.	300				Grease	FOG				
I5S-111	I5S-110	Suffolk Ct	176				Grease	FOG				
I5S-111	I5S-201	Suffolk Way	485				Grease	FOG				
I5S-112	I5S-111	Suffolk Way	140				Grease	FOG				
I5S-112	I5S-114	Suffolk Way	145				Grease	FOG				
I5S-101	I5S-112	Eastwood Ct	130				Grease	FOG				
I5S-107	I5S-101	Eastwood Ct	197				Grease	FOG				
H2S-213	H2S-214	Bay Tree	142				Grease	FOG				
H2S-103	H2S-213	Bay Tree	350				Grease	FOG				
H2S-104	H2S-103	Bay Tree	222				Grease	FOG				
H2S-106	H2S-102	Bay Tree	196				Grease	FOG				
H2S-104	H2S-106	Bay Tree	226				Grease	FOG				
H2S-105	H2S-104	Deep Well	127				Grease	FOG				
G2S-406	H2S-105	Morningside	208				Grease	FOG				
G2S-403	G2S-510	Morningside	108				Grease	FOG				
G2S-401	G2S-403	Morningside	201				Grease	FOG				
G2S-401	G2S-407	Morningside	75				Grease	FOG				
G2S-401	G2S-402	Morningside	200				Grease	FOG				
G2S-406	G2S-407	Morningside	10				Grease	FOG				
G2S-405	G2S-406	Morningside	75				Grease	FOG				
G2S-512	G2S-405	Morningside	375				Grease	FOG				
K6S-107	K6S-106	Bright Oaks	340				Grease	FOG				
K6S-108	K6S-107	Bright Oaks	307				Grease	FOG				
K6S-105	K6S-108	Bright Oaks	189				Grease	FOG				
J6S-412	K6S-105	Siesta Dr.	356				Grease	FOG				
J6S-413	J6S-412	Siesta Dr.	350				Grease	FOG				
J6S-413	J6S-507	Siesta Dr.	175				Grease	FOG				

1 = Grit

2 = Grease

3 = Liquified Grease

4 = Roots

5 = Other material

**Debris Severity** 

1 = clear

2 = Moderate

3 = Heavy

мн	МН	Location	Length between M/H's	Amount of H20 used	Debris Type	Debris Severity	Nozzle	FOG Segments	Comments :	Crews Initials	Date of Flushing	Time of Completion
J6S-504	K6S-201	Fremont/Julie	322				Grease	FOG				
J6S-510	J6S-504	Fremont/Julie	278				Grease	FOG				
J6S-509	J6S-510	Julie Lane	150				Grease	FOG				
J6S-509	J6S-508	Julie Lane	139				Grease	FOG				
J6S-508	J6S-507	Julie Lane	58				Grease	FOG				
J6S-204	J6S-509	Ranchita/Julie	400				Grease	FOG				
F3S-307	F3S-305	S. Clark	230				Grease	FOG	8 " main use 8" proofer / skid			
F3S-311	F3S-310	S. Clark	307				Grease	FOG				
F3S-311	F3S-307	S. Clark	263				Grease	FOG	8 " main use 8" proofer / skid			
F3S-303	F3S-311	S. Clark	274				Grease	FOG	8 " main use 8" proofer / skid			
E3S-611	F3S-303	S. Clark	286				Grease	FOG	8 " main use 8" proofer / skid			
E3S-608	E3S-611	S. Clark	280				Grease	FOG	8 " main use 8" proofer / skid			
E3S-606	E3S-608	El Monte	280				Grease	FOG	8 " main use 8" proofer / skid			
E2S-108	E2S-106	Mt. Hamilton Ave.	226				Grease	FOG				
L5S-101	L5S-118	Crooked Creek Dr.	144				Grease	FOG				
I5S-607	I5S-608	Portland Ave.	184				Grease	FOG				
M5S-202	M5S-206	Kent Dr.	230				Grease	FOG				
M5S-201	M5S-202	Kent Dr.	138				Grease	FOG				
L5S-512	M5S-201	Kent Dr.	132				Grease	FOG				
L5S-509	L5S-512	Scott Ln.	438				Grease	FOG				
I4S-613	J4S-311	Manor Way	213				Grease	FOG				
I4S-612	I4S-613	Clinton Rd.	133				Grease	FOG				
I4S-601	I4S-612	Altos Oaks Dr.	295				Grease	FOG				
I4S-607	I4S-601	Altos Oaks Dr.	21				Grease	FOG				
I4S-608	I4S-607	Golden Way	354				Grease	FOG				
I4S-307	I4S-608	Golden Way	333				Grease	FOG				
I4S-308	I4S-307	Golden Way	103				Grease	FOG				

1 = Grit

2 = Grease

3 = Liquified Grease

4 = Roots

5 = Other material

**Debris Severity** 

1 = clear

2 = Moderate

3 = Heavy

мн	мн	Location	between	Amount of H20 used	Debris Type	Debris Severity	Nozzle	FOG Segments	Comments :	Crews Initials	Date of Flushing	Time of Completion
90-day flush started: 90-day flush completed:_	ning date		Supervisor Date: Superinten	· · · · · · · · · · · · · · · · · · ·					Sample observe Type of Debris and liquified gre Severity of Deb would indicate n heavy liquified g	- 1, 2, 3 w ase o <b>ris</b> - 1, 2, 3 o grit, mod	ould be grit,	
		p needed: Strikethron 16 per MAR and BJM		egments that	were root-f	oamed in Si	ummer 2006.	Lines will be	<b>-</b>			

1 = Grit

2 = Grease

3 = Liquified Grease

4 = Roots

5 = Other material

Debris Severity

1 = clear

2 = Moderate

3 = Heavy

# Appendix G System Evaluation and Capacity Management Element Supporting Documents

# **Appendix G: System Evaluation and Capacity Management Element Supporting Documents**

## **Appendix G Documents**

1. Schedule of Proposed Sewer Capital Improvement Projects through FY 26/27

		1	2	3	4	5	9	7	8	6	10	11	12	13	14	15	16	
MP Code	CIP Project Name	FY 11/12	FY 12/13	FY 13/14	FY 14/15	FY 15/16	FY 16/17	FY 17/18	FY 18/19	FY 19/20	FY 20/21	FY 21/22	FY 22/23	FY 23/24	FY 24/25	FY 25/26	FY 26/27	TOTAL
(1)	Annual Sewer Main Repair	369,000	1	-	1	-	-	-	-	-	-	-	-	-	•	-	-	1
(1)	Sewer Collection System Upgrade	942,000		-	1	-	1		1			-	•	-	1	1	-	•
CRT	Annual Sewer Root Foaming	332,000	200,000	200,000	200,000	200,000	200,000	200,000	200,000	200,000	200,000	200,000	200,000	200,000	200,000	200,000	200,000	3,332,000
GIS	Annual GIS Updates	-	20,000	20,000	20,000	20,000	20,000	20,000	20,000	20,000	50,000	20,000	20,000	20,000	20,000	20,000	20,000	750,000
FOG	FOG Program	-	20,000	20,000	20,000	50,000	20,000	20,000	20,000	20,000	20,000	20,000	50,000	20,000	20,000	20,000	20,000	750,000
H1	South Sewer Replacement, Ph.2 (City Proj. 11-14)	-	323,500	202,200	1	-	1		1			-	•	-	1	1	-	525,700
51	Structural Reach Replacement, PCR A	-	611,600	209,700	509,700	209,700	509,700											2,650,400
M1	Maintenance problem areas, 30-day locations	-	508,400	564,900	564,900	564,900												2,203,100
C2 (2)	CIPP corrosion rehabilitation, phase 2	-		137,150	16,550													153,700
3	CIPP corrosion rehabilitation, phase 3	-			313,150	245,263	245,263	245,263	245,263	313,150	245,263	245,263	245,263	245,263				2,588,400
C4	CIPP corrosion rehabilitation, phase 4	-											445,100	278,200				723,300
52	Structural Reach Replacement, PCR B	-					795,350	883,733	883,733	883,733	795,350	883,733	883,733	883,733				6,893,100
M2	Maintenance problem areas, 60-day locations	-													606,033	478,433	478,433	1,865,900
M3	Maintenance problem areas, 90-day locations	-													740,600	1,234,300	1,234,300	3,209,200
MP	Sewer Master Plan Update	-			-	-	-	-	-	-	-	300,000	-	-		-	-	300,000
SSMP	Biannual SSMP Update	-		-	20,000	-	20,000		20,000		20,000	-	20,000	-	20,000	1	20,000	140,000
CCTV	Sewer Main CCTV	379,000	-	-	-	-	-	240,000	240,000	240,000	240,000	240,000	-	-	-	-	-	1,579,000
CADB	CCTV Condition Assessment/Mapguide Updates	-	-	-	-	-	-	000'06	90,000	90,000	90,000	90,000	-	-	-	-	-	450,000
	Subtotal	2,022,000	1,743,500	1,713,950	1,724,300	1,619,863	1,870,313	1,758,996 1,778,996		1,826,883	1,690,613	2,058,996 1,894,096		1,707,196	1,969,633 2,012,733	2,012,733	2,032,733	29,424,800



# Appendix H Monitoring, Measurement, & Program Modifications Element Supporting Documents

# **Appendix H: Monitoring, Measurement, & Program Modifications Element Supporting Documents**

## **Appendix H Documents**

1. SSMP Monitoring Tracking Sheet

Element 9: SSMP Monitoring Tracking Sheet

\* Includes data from Nov. 2012 thru Dec 2013

	SWRCB WDR			Year		
Parameter	Element No.	2010	2011	2012	2013*	2014
1. Total Number of SSOs	9	9	2	7	7	17
2. Total Volume of SSOs	9	1,060	62	35	6,445	3,009
3. Number of repeat SSOs	9	0	0	0	0	0
4. Number of SSOs due to FOG	4	2	0	0	ī	ī
5. Number of SSOs due to wet weather or capacity	8	0	0	0	0	0
6. Number of mainline blockages	9	4			4	10
7. Number of mainline blockages due to FOG	4	0			2	2
8. Number of pump station failures	9	0	0	0	0	0
9. Number of pipe failures	9	0	0	0	0	0
10. Number of FOG facility inspections	4	15	16			117 @ 108 FSE's
11. Average emergency response time	3	15			15	23
12. Maximum emergency response time	3	45			30	09
13. % of SSO volume contained and/or returned to sewer	3	%86	19%	100%	%8	%89
30-day 60-day 14. Length of pipe Cleaned (lineal feet) 90-day 90-day	30-day 60-day 90-day	150,180 103,805 78,916	236,772 120,492 109,040		233,643 117,657 110,817	246,259 107,601 119,135
15. Length of pipe CCTV'd	9	152,000	113,250	9,239	16,369	13,246
16. Length of pipe root foamed	9	280,000	203,400		482	482,600
17. 3-year backlog for rehabilitation and/or repair projects	9				Yes	Yes
18. 3-yr backlog for capacity improvement projects	8				Not req'd	Not req'd
19. Completion date of most recent capacity assessment	8	30-Inf	30-Inf	2012	2012	2012
20. Completion date of annual SSMP audit	10	3/11/2011	3/13/2012	11/2012 Update	By 3/1.	ву 3/15/2015

Element 9: SSMP Monitoring Tracking Sheet	eet						
		SWRCB WDR			Year		
Parameter		Element No.	20	20	20	20	20
1. Total Number of SSOs		9					
2. Total Volume of SSOs		9					
3. Number of repeat SSOs		9					
4. Number of SSOs due to FOG		4					
5. Number of SSOs due to wet weather or capacity		8					
6. Number of mainline blockages		9					
7. Number of mainline blockages due to FOG		4					
8. Number of pump station failures		9					
9. Number of pipe failures		9					
10. Number of FOG facility inspections		4					
11. Average emergency response time		3					
12. Maximum emergency response time		3					
13. % of SSO volume contained and/or returned to sewer	wer	3					
	30-day						
14. Length of pipe Cleaned (lineal feet)	60-day 90-day	9					
	Zone flushing						
15. Length of pipe CCTV'd		9					
16. Length of pipe Root Foamed		9					
17. 3-year backlog for rehabilitation and/or repair projects	)jects	9					
18. 3-yr backlog for capacity improvement projects		8					
19. Completion date of most recent capacity assessment	ent	8					
20. Completion date of annual SSMP audit		10					

## Appendix I SSMP Program Audits Element Supporting Documents

## **Appendix I Documents**

- 1. 2011 SSMP audit
- 2. 2010 SSMP audit
- 3. 2009 SSMP audit



## Maintenance Services Department One North San Antonio Road Los Altos, California 94022-3087 (650) 947-2785 Fax (650) 947-2739

March 13, 2012

Claudia Villacorta
REGIONAL WATER QUALITY CONTROL BOARD
San Francisco Bay Region
1515 Clay St., Suite 1400
Oakland, CA 94612

SUBJECT: CITY OF LOS ALTOS -

SANITARY SEWER MANAGEMENT PLAN (SSMP)

2011 AUDIT ANNUAL REPORT

Dear Mrs. Villacorta:

This letter is submitted by the City of Los Altos, in conjunction with the Sanitary Sewer Management Plan (SSMP) Audit Report for the Year 2011.

The audit report summarizes activities performed during 2011 in accordance with the City of Los Altos' SSMP dated June of 2008. The SSMP was prepared in compliance with the requirements of the San Francisco Bay Regional Water Quality Control Board (RWQCB) pursuant to Section 13267 of the California Water Code. Also, the State Water Resources Control Board (SWRCB) requires all public wastewater collection system agencies in California with greater than one mile of sewers to be regulated under General Waste Discharge Requirements (GWDR). Therefore, City of Los Altos' SSMP is intending to meet the requirements of both the RWQCB and the Statewide GWDR.

## **Contents of the Annual Audit Report**

The goals of this Annual Audit Report are to: 1) document implementation of our SSMP and the year 2011 work plan; 2) evaluate program results for continuous improvements; and

3) share this information with other co-permittees, municipal decision-makers, and the public.

## **Program Highlights and Accomplishments**

The City of Los Altos continued to implement our Sanitary Sewer Management Plan (SSMP) to the maximum extent practicable during the year 2011. Some brief program highlights of our many accomplishments during the year 2011 are described below.

The Sanitary Sewer Master Plan dated 2004 and the CCTV Video Review and Manhole Condition Assessment done by V&A on August 2009 identified the different locations where existing sanitary sewer lines needed to be spot repaired, rehabilitated or replaced. The Sanitary Sewer Master Plan is currently being updated by Brown and Caldwell. This is the same consulting firm that prepared the 2004 Sanitary Sewer Master plan.

Some highlights of our sewer capital improvement projects include:

- The construction of three projects called "the Annual Sewer Spot Repairs, Sewer Main Corrosion Rehabilitation and the Sewer Main Replacements S1 PCR-Phase 2 Projects" was completed and accepted by City Council at the end of August 2011.
- The construction of the Pine Lane Sewage Lift Station was completed and accepted by City Council in June 2011.
- The construction for the South Sewer Main Replacement Phase I, Project 10-14 is almost completed.
- The final design for the South Sewer Main Replacement Phase II, Project 11-14, Fallen Leaf Lane Sewer Main, Project 11-15 and the Annual Sewer Main Repair 2010/2011, Project 11-04, was completed in March 2012 and these projects are currently being advertised for bids.
- The sewer design contract for two sewer projects called Sewer Collection System Upgrade, project 12-10 and the Annual Sewer Repair, Project 12-04 was awarded at the December 13, 2011 City Council meeting and the consultant is currently preparing the 100% Plans and Specifications.
- In 2011, as part of our sewer pipeline condition assessment program, the City conducted televising inspections of approximately 113,250 feet of various sanitary sewer lines. The sewer lines ranged in size from 4 inches up to 15 inches and were in various locations throughout the City of Los Altos.
- The City performed root foaming in approximately 203,400 feet of various sanitary sewer pipes ranging in size from 6 inches up to 15 inches. The intent of the root foaming project was to kill the root growth present in the lines and to inhibit root regrowth and sewer line intrusion without permanently damaging the vegetation producing the roots and without disrupting water treatment plant processes.

• As mentioned above, the Sanitary Sewer Master Plan is being updated by Brown and Caldwell and our goal is to have the final version of this master plan to be completed in 2012. The same consulting firm is also updating the Sewer System Management Plan (SSMP) for the City of Los Altos.

In addition, the City's Sewer Maintenance Division maintained cleaning schedules of problem sewer lines on 30, 60 and 90-day periods. Also, they continued cleaning of the remaining sanitary sewer system (up to 15" lines) in the past 18-month period. In FY10-11 budget, authorization was made to replace our 10 year old sewer combination flushing and vacuum truck with a new 2011 Combination vacuum/flushing truck at the cost of \$308,000.

## Sewer Maintenance Division Highlights

Sewer Main Line Cleaning

o 30 day cleaning schedule: 236,772 linear feet flushed

o 60 day cleaning schedule: 120,492 linear feet flushed

o 90 day cleaning schedule: 109,040 linear feet flushing

Quadrant flushing program: 264,034 linear feet

 California Water Environment Association Certificate holders and levels: Grant Gabler – Grade IV, Michael Ramon - Grade IV, Martin Herrera - Grade III, Emerio Esquivez - Grade III, Rangel Reynoso - Grade III, Matt Estrella - Grade II, Ross Stanley – Grade I

2011 Sanitary Sewer Overflows

Date	Location	Overflow Amount (Gallons)	Overflow Recovered (Gallons)	Mainline SSO	City Lateral SSO	Event ID#
7/26/11	12500 Barley Hill Rd.	60	10	X		769030
8/29/11	1817 Juarez Ave.	2	2	X		770465

## **Continuous Improvement Activities**

The City continues to address challenges encountered in implementation of improvements to its SSMP operations with the existing staff. Overall, the program is being implemented consistently throughout the City and is effective in reducing SSO's.

The City's Maintenance Services Department maintains appropriate flushing schedules for sewer lines servicing commercial and restaurant areas and is able to quickly respond to blockage due to the FOG causes. After sewer maintenance personnel respond to a sewer call a follow up letter is sent advising them to begin a preventative maintenance program for their lateral. Included in the mailer is a plastic pan scraper that was developed by the Palo Alto Regional Water Quality Control Plant.

Our municipal code requires that any commercial facility that has a kitchen and where food is served shall have a grease trap. In 2011, the City conducted 16 grease trap inspections at

various restaurants throughout the City. Staff explained to the FSE managers and staff that FOG in the sanitary sewer system increases the City's maintenance costs, reduces capacity, and causes backups and discharges that endanger public health and environment.

During the inspections, staff stressed the importance of disposing all food waste into the trash or food scrap container prior to rinsing any plates, containers, pots, pans, etc. This practice decreases the amount of solids and FOG that accumulates in the grease removal device, improves grease removal device performance, and helps prevent backups.

The FSE that were inspected were asked by staff to address the findings that developed during the inspection. The incorporation of the inspection team's recommendations will help the City to minimize FOG in our sewer system.

I welcome your review of this Annual Audit Report and any comments that you might have to offer that would help the City improve the managing of the program. If you have any questions, please contact me at (650) 947-2873.

Sincerely,

Grant Gabler

Public Works Supervisor

Attachment 1 – 2011 SSMP Audit

Attachment 2 – 2011 SSO's

Attachment 3 – FY11-13 Enterprise Fund Budget

Attachment 4 – FY10-11 Capital Improvement Status Report Summary

## CITY OF LOS ALTOS Sewer System Management Plan (SSMP) 2011 Annual Audit Report

The purpose of the Annual SSMP Audit is to evaluate the effectiveness of the City of Los Altos SSMP and to identify deficiencies, if any, and steps to correct them. The audit is submitted pursuant to the San Francisco Bay Regional Water Quality Control Board's Sewer System Management Plan Development Guide, July 2005.

**Directions**: Please check **YES** or **NI** (needs improvement) for each question. If **NI** is answered for any question, describe the updates/changes needed and the timeline to complete those changes in the "Description of Scheduled Updates/Changes to the SSMP" section on Page 5 of this form.

A. Are the goals stated in the SSMP still appropriate and accurate?	
ELEMENT 2 ODCANIZATION	
ELEMENT 2 ODCANIZATION	
ELEMENT 2 ORGANIZATION	
A. Is the Engineering and Maintenance Services Key Staff Telephone List	
Current?	
B. Is the Sanitary Sewer Overflow Responder Telephone List current?	
C. Is Figure 1 of the SSMP, entitled "City Organization Chart," current?	
D. Are the position descriptions and accurate portrayal of staff	
responsibilities?	
E. Is Table 2 of the SSMP, titled "Chain of Communication for Reporting	
and Responding to SSOs," accurate and up-to-date?	
ELEMENT 3 – OVERFLOW EMERGENCY RESPONSE PLAN	
Does the City's Sanitary Sewer Overflow and Backup Response Plan	
A. establish procedures for the emergency response, notification, and	
reporting of sanitary sewer overflows (SSOs)?	
Are Sewer Maintenance Division staff and contractor personnel	
B.   appropriately trained on the procedures of the Sanitary Sewer Overflow     🖂	
and Backup Response Plan?	
Considering performance indicator data in the Annual SSO Report, is the	
C.   Sanitary Sewer Overflow and Backup Response Plan effective in handling   🔀	
SSOs in order to safeguard public health and the environment?	

EL	EMENT 4 – FATS, OILS, AND GREASE (FOG) CONTROL PROGRA	<b>УМ</b>	
A.	Does the Fats, Oils, and Grease (FOG) Control Program include efforts to		
71.	educate the public on the proper handling and disposal of FOG?		
	Does the City's FOG Control Program identify sections of the collection		<u> </u>
В.	system subject to FOG blockages, establish a cleaning schedule and		
	address source control measures to minimize these blockages?		
	Are requirements for grease removal devices, best management practices		
C.	(BMP), record keeping and reporting established in the City's FOG		
	Control Program?		
D.	Does the City have sufficient legal authority to implement and enforce the	$\boxtimes$	
D.	FOG Control Program?		اللا
E.	Is the current FOG program effective in minimizing blockages of sewer	$\boxtimes$	
E.	lines resulting from discharges of FOG to the system		
EL	EMENT 5 – LEGAL AUTHORITY		
Do	es the SSMP contain excerpts from the current City of Los Altos Municipal C	ode	
doc	cumenting the City's legal authority to:		
A.	Prevent illicit discharges?		
B.	Require proper design and construction of sewers and connections?	$\boxtimes$	
C.	Ensure access for maintenance, inspection, or repairs for portions of the	$\boxtimes$	
C.	lateral owned or maintained by the City?		
D.	Limit discharges of fats, oil and grease?	$\boxtimes$	
E.	Enforce any violation of its sewer ordinances?	$\boxtimes$	
ELI	EMENT 6 – MEASURES AND ACTIVITIES		
	Collection System Maps		
٨	Does the SSMP reference the current process and procedures for		
A.	maintaining the City's sewer collection system maps?		
В.	Are the City's sewer collection system maps complete, current, and		
ъ.	sufficiently detailed?		
i	Resources and Budget	_	
	Does the City allocate sufficient funds for the effective operation,		
C.	maintenance and repair of the wastewater collection system and is the	$\boxtimes$	
	current budget structure documented in the SSMP?		
	Prioritized Preventive Maintenance		
D.	Does the SSMP describe current preventive maintenance activities and the		
<u>ل</u> .	system for prioritizing the cleaning of sewer lines?		
	Based upon information in the Annual SSO Report, are the City's		
E.	preventive maintenance activities sufficient and effective in minimizing	$\boxtimes$	
	SSOs and blockages?		

	Scheduled Inspections and Condition Assessments		
F.	Is there an ongoing condition assessment program sufficient to develop a capital improvement plan addressing the proper management and protection of infrastructure assets? Are the current components of this program documented in the SSMP?	$\boxtimes$	
	Contingency Equipment and Replacement Inventory		
G.	Does the SSMP list the major equipment currently used in the operation and maintenance of the collection system and document the procedures of inventory management?		
H.	Are contingency equipment and replacement parts sufficient to respond to emergencies and properly conduct regular maintenance?	$\boxtimes$	
	Training		
I.	Is the training calendar current?	$\boxtimes$	
J.	Does the SSMP document current training expectations and programs within the City's Sewer Maintenance Division?	$\boxtimes$	
	Outreach to Plumbers and Building Contractors		
K.	Does the SSMP document current outreach efforts to plumbers and building contractors?	$\boxtimes$	

		YES	NI	
EL	EMENT 7 – DESIGN AND PERFORMANCE STANDARDS			
A.	Does the SSMP contain current design and construction standards for the installation of new sanitary sewer systems, pump stations and other appurtenances and for the rehabilitation and repair of existing sanitary sewer systems?			
В.	Does the SSMP document current procedures and standards for inspecting and testing the installation of new sewers, pumps, and other appurtenances and the rehabilitation and repair of existing sewer lines?	$\boxtimes$		
			_	
ELEMENT 8 – CAPACITY MANAGEMENT				
A.	Does the City of Los Altos Sanitary Sewer Master Plan evaluate hydraulic deficiencies in the system, establish sufficient design criteria and recommend both short and long term capacity enhancement and improvement projects?			
B.	Does the City's Capital Improvement Plan (CIP) establish a schedule of approximate completion dates for both short and long-term improvements and is the schedule reviewed and updated to reflect current budgetary capabilities and activity accomplishment?			

		YES	NI	
EL	EMENT 9 – MONITORING, MEASUREMENT, AND PROGRAM MODIFICATIONS			
A.	Does the SSMP accurately portray the methods of tracking and reporting selected performance indicators?	$\boxtimes$		
В.	Is the City able to sufficiently evaluate the effectiveness of SSMP elements based on relevant information?	$\boxtimes$		
ELEMENT 10 - SSMP AUDITS				
A.	Will the SSMP Audit be submitted to the Regional Water Board by March 15 <sup>th</sup> of the year following the end of the calendar year being audited?	$\boxtimes$		
ELI	EMENT 11 – COMMUNICATION PROGRAM			
A.	Does the City effectively communicate with the public and other agencies about the development and implementation of the SSMP and continue to address any feedback?	$\boxtimes$		

## Maintenance Services Department One North San Antonio Road Los Altos, California 94022-3087 (650) 947-2785 Fax (650) 947-2739

March 13, 2012

Claudia Villacorta

California Regional Water Quality Control Board, San Francisco Bay Region
1515 Clay Street, Suite 1400
Oakland, CA 94612
ATTN.: Michael Chee

## SUBJECT: ANNUAL REPORT OF SANITARY SEWER OVERFLOWS FOR CALENDAR YEAR 2011

Dear Mrs. Villacorta,

The purpose of this letter is to report the Sanitary Sewer Overflows (SSOs) that occurred in the City of Los Altos sanitary sewer system during the period January 1, 2011 through December 31, 2011. This report is submitted pursuant to the requirements included in the San Francisco Bay Regional Water Quality Control Board letter, New Requirements for Reporting Sanitary Sewer Overflows dated November 15, 2004.

## Number and Size of SSOs

The total number of SSOs for the reporting period was two. All of the SSOs were associated with gravity sewers. All SSOs were associated with dry weather conditions and none were associated with wet weather conditions. The sizes of SSOs are summarized as shown on Table 1.

Table 1

Size of SSO (gallons)	Number	Percent of Total by Number
Greater than or equal to 1,000	0	0%
From 100 to 999	0	0%
From 10 to 99	1	50%
Less than 10	1	50%
Total	2	100%

Claudia Villacorta 2011 SSO Report Page 2

The volume of spills contained and returned to the sewer system, as well as the volume reaching waters of the State is shown in Table 2.

Table 2. Volume of SSOs

	Volume (gallons)	
Total volume contained and returned to sewer system for treatment	12	19%
Total volume reaching waters of the State	0	0%
Total volume not contained but not reaching waters of the State (everything else)	50	81%

This table does not include SSOs that occurred from private sewer laterals within the Los Altos jurisdiction that were caused by conditions in privately owned laterals or on private property. The property owners are responsible for the operation and maintenance of those sewer service laterals.

## Cause of SSOs

The predominant cause of SSOs during the period of this report was roots and debris. The distribution of SSOs by cause is shown in Table 3.

Table 3. Causes of SSOs

Cause of SSO	Number	Percent of Total
Blockage:		
Roots	1	50%
Grease		
Debris	1	50%
Debris from Laterals		
Vandalism		

Animal Carcass		
Construction Debris		
Multiple Causes		
Subtotal for Blockage	2	100%
Infrastructure Failure (Pump Failure)		
Inflow and Infiltration		
Electrical Power Failure		
Flow Capacity Deficiency		
Natural Disaster	-	
Bypass		
Cause Unknown		
Total	2	

## Location of SSOs

The two SSOs in Los Altos occurred in the southern half our seven square miles of responsibility. Both of the blockages were in the 6" vitrified clay pipe in residential collector mainlines with the probable cause being roots or debris (see table).

## Status of Development of Sewer System Management Plan (SSMP)

All elements of the SSMP have been completed and approved by the City Council. We've also completed a system wide Sewer Master Plan that address the hydraulic aspects of the system and provides a 20 year capital program for sewer system improvements and maintenance.

Claudia Villacorta 2011 SSO Report Page 4

## Other Information

The City's Engineering Division again conducted an aggressive chemical root control program and is continuing to systematically televise the entire system to aid in our ongoing maintenance efforts. The Engineering Division and Maintenance Services Department have worked cooperatively to reduce the number of SSOs this past year. We have experienced fewer SSOs this year as a result of our preventative maintenance program of cleaning, inspecting and root-foaming sewer lines.

## Certification

I certify under penalty of law that this document and all attachments are prepared under my direction or supervision in accordance with a system designed to assure that qualified personnel properly gathered and evaluated the information submitted. Based on my inquiry of the person or persons who managed the system, or those persons directly responsible for gathering the information, the information submitted is, to the best of my knowledge and belief, true, accurate, and complete. I am aware that there are significant penalties for submitting false information, including the possibility of fine and imprisonment for knowing violations.

Sincerely,

Grant Gabler

Public Works Supervisor

# Enterprise & Other Funds

				•										
TOTAL	TOTAL OTHER FUNDS	DEBT SERVICE	INTERNAL SERVICE	SPECIAL REVENUE	ENTERPRISE OPERATIONS	STORM DRAIN	SOLID WASTE	SEWER CAPITAL PROJECTS	SEWER SERVICES	CAPITAL	EQUIPMENT	GENERAL CAPITAL PROJECTS	PROGRAM EXPENDITURES	
		Debt	Int	Spec Rev		Ent	Ent	Ent	Ent		Equip	CIP	FUND	
10,823,222	1,357,655	203,699	1,104,712	49,244	6,395,866	148,532	1,573,347	854,635	3,819,353	3,069,701	0	3,069,701	ACTUAL	08-09
12,911,787 11,991,252	2,201,982	303,359	1,793,725	104,899	6,326,551	199,139	1,825,616	768,302	3,533,493	4,383,254	0	4,383,254	ACTUAL	09-10
11,991,252	2,070,500	248,500	1,104,000	718,000	8,079,752	237,295	792,330	2,775,500	4,274,627	1,841,000	61,000	1,780,000	ворсет	10-11
9,786,790	2,014,275	249,775	1,129,000	665,500	6,766,515	250,785	463,911	2,022,000	4,029,819	976,000	86,000	890,000	ADOPTED	11-12
10,572,275	2,455,500	252,500	1,129,000	1,074,000	6,786,775	257,475	440,311	2,023,000	4,065,989	1,330,000	0	1,330,000	ADOPTED	12-13
(2,204,462)	(26,225)	1,275	25,000	(52,500)	(1,313,237)	13,490	(328,419)	(753,500)	(244,808)	(865,000)	25,000	(890,000)	CHANGE \$	10-11 to 11-12
-18.38%	-1.27%	0.51%	2.26%	-7.31%	-16.25%	5.68%	-41.45%	-27.15%	-5.73%	-46.99%	40.98%	-50.00%	CHANGE \$ CHANGE %	o 11-12

## apshot

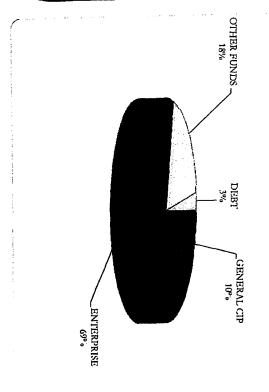
Capital Project changes are variable based upon their allotment with the five-year CIP plan

Sewer service costs are lower given the prior year approval and purchase of a new Sewer Vacuum Truck

Solid waste total costs are lower now that they are aligned with the new Waste Contract model

Storm Drain funds remain fairly level in the short term and are fully dependent on General Fund transfers as indicated in the Issues & Options Policy Papers

No new debt issued in the biennial term



# Resources

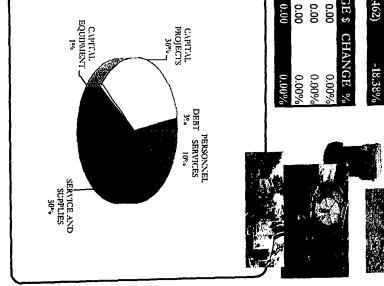
	08-09	09-10	10-11	11-12	12-13	10-11 to 11-1	11-12
COST CATEGORY	ACTUAL	ACTUAL	ACTUAL BUDGET	ADOPTED	ADOPTED	CHANGE \$ CHANGE '	CHANGE %
PERSONNEL SERVICES	739,030	847,443	978,633	994,703	1,041,363	16,070	1.64%
SERVICE AND SUPPLIES	5,956,157	6,609,109	5,139,619	4,928,812	4,901,412	(210,807)	-4.10%
CAPITAL EQUIPMENT	0	320	369,000	86,000	0	(283,000)	-76.69%
CAPITAL PROJECTS	3,924,336	5,151,556	5,255,500	3,527,500	4,377,000	(1,728,000)	-32.88%
DEBT	203,699	303,359	248,500	249,775	252,500	1,275	0.51%
ENTERPISE COMBO	10,823,222	12,911,787 11,991,252	11,991,252	9,786,790	10,572,275	(2,204,462)	-18.38%

POSITIONS	08-09	09-10	10-11	11-12	12-13	CHANGE \$	CHANGE %
SEWER	6.75	6.25	6.25	6.25	6.25	0.00	0.00%
SOLID WASTE	0.25	0.25	0.25	0.25	0.25	0.00	0.00%
STORM WATER	1.00	1.00	1.00	1.00	1.00	0.00	0.00%
	8.00	7.50	7.50	7.50	7.50	0.00	0.00%

This fund group is made up of several separate funds including the Capital Projects Fund, the Equipment Replacement Fund, the newly formed Community Facility Renewal Fund, Enterprise, Internal Service and Debt Service Funds.

The Capital Projects Fund holds long-term capital funding reserves and accounts for all revenue and costs associated in managing the construction of new and replacement infrastructure for the City's governmental activity. This fund targets the maintenance and replacement of all City facilities, roadways, parks, and general public right-of-way improvements. Finding funding sources for infrastructure remains a challenge for most cities which have limited ability to increase the level of revenue streams necessary for these material project costs.

Enterprise Funds include Sewer, Solid Waste and Storm Drain. Internal Service Funds include all Gas Tax, grant, State provided funds, special revenue proceeds and debt funds.





## AGENDA REPORT

MEETING DATE:	Februar	y 28,	2012
---------------	---------	-------	------

TO: City Council

FROM: Russell J. Morreale, Finance Director

SUBJECT: Fiscal Year 2011-2012 Mid-Year CIP Status Update

## RECOMMENDATION:

- A. Receive the CIP Project Status Report as of December 31, 2011;
- B. Accept the Project savings subject to reallocation and return to fund balance;
- C. Affirm and appropriate the recommended CIP Project reallocations;
- D. Approve new Project 12-17 "Citywide Document Management Systems;" and
- E. Approve recommendation to not solicit new CIP Projects for FY2012-2013.

## **SUMMARY:**

## **Estimated Fiscal Impact:**

Amount: \$432,371 of CIP Fund and \$543,134 of Sewer Fund Savings/Defunding

Budgeted: Yes - See projects proposed for fund reallocations

Previous Council Consideration: Prior mid-year report February 8, 2011

CEQA Status (If Required): N/A

## Attachments:

- 1. Capital Improvement Status Report December 31, 2011 Mid-Year Review
- 2. Proposed Project Reallocations
- 3. Project Description 12-17 "Citywide Document Management Systems"
- 4. Schmitz Memo of February 28, 2012

Russell J. Morreale, Finance Director	Date
Douglas J. Schmitz, City Manager	Date

February 28, 2012 Fiscal Year 2011-2012 Mid-Year CIP Status Update Page 2

### **DISCUSSION:**

## Mid-Year CIP Status Report

This report provides a CIP status report update through December 31, 2011 and an update on the progress made on approved and active capital projects. It also is the time of year to assess the fiscal impact of project completions and make necessary adjustments as needed.

The "Capital Improvement Project Status Report," included as **Attachment 1**, presents a graphical display of the total inventory of active projects with a count of how many have been completed. At this point 139 of the total 197 projects have achieved a completed status with six others on hold. Status highlights at mid-year follow:

- Fifty three (53) projects remain open and active. This amount includes 15 new projects adopted and added as part of the FY2011-2012 CIP. The total balance of all outstanding active projects equals \$17.5 million 31% CIP funded 25% Sewer funded and 43% subject to external funding.
- Fifty percent (50%) of active projects fall within a 24-month start date range, an additional 30% within the four-year range and the remainder in earlier years.
- This report is noteworthy as it indicates that 16 projects have been rendered a status of "completed" over the past six months. This is consistent with the trend noted in the prior year audit report presented at the last regular meeting.
- This report presents a return of over \$400,000 in project savings and/or defunding to the benefit of the CIP Fund. Some of these funds are recommended for reallocation as part of this report.
- Although not listed on this report to maintain brevity of presentation, staff is tracking historical detail for those projects completed, closed and/or deferred projects for all periods captured from the time of this report's creation. This information is available upon request and used internally.

The following sections of this report will address proposed actions which include the affirmation of project savings, approval of resulting reallocations and, finally, the approval of one new project, Project 12-17 "Citywide Document Management Systems" using a reallocation of existing project dollars.

## Project Savings and Defunding Through Mid-Year

In the process of compiling the CIP status report, sixteen (16) projects were completed or defunded within the past six-month term and moved from the status of "Active" to "Closed." These are listed below along with the estimated dollar savings – an amount that totals \$432,371 for the CIP Fund and \$543,134 for the Sewer Fund. The sum total of the Sewer Fund dollars will return to reserve while a portion of the CIP Fund savings are subject to reallocation within this report.

	CIP Fund			
01113	Safe Routes To School Project	Defunded	Grant Not Awarded	43,500
00718	Traffic Signal Controller & Cabinet Replacement	Savings	Completed under budget	44,795
01007	Annual Special Projects and Studies	Savings	Completed under budget	4,866
01009	El Monte Avenue Bicycle Lane	Savings	Completed under budget	50,418
01015	Collector Traffic Calming Master Plan	Savings	Completed under budget	3,031
01102	Annual Street Striping	Savings	Completed under budget	6,664
01103	Annual Concrete Repair	Savings	Completed under budget	57,664
01108	Annual NTMP Projects	Savings	Completed under budget	67,980
01109	Annual Special Projects and Studies	Savings	Reallocated Per Attachment 2	78,558
01110	Biennial Street Slurry Seal	Savings	Completed under budget	74,894
01112	San Antonio Road Resurfacing	Savings	Completed under budget	-
01121	Historic Resources Rating System - Phase III	Savings	Completed under budget	1_
12	Branch Control of the			432,371
	Sewer Fund			
00926	Annual Sewer Main Repair	Savings	Completed under budget	57,009
00928	Sewer Main Corrosion Rehabilitation Project A	Savings	Completed under budget	401,319
00929	Sewer Main Replacements - Sewer Master Plan	Savings	Completed under budget	43,244
00937	Pine Lane Sewer Pump Station	Savings	Completed under budget	41,562
4			<u> </u>	543,134
16		<u></u>		975,505

## **Project Reallocations**

As part of the mid-year CIP update, staff evaluates project costs to date and assesses the need to re-allocate dollars between projects, and/or update project budget and descriptions for Council consideration and approval. Much like the operating budget process, mid-year is an opportunity to refine estimates and adjust appropriations. In this regard the following is proposed:

This report proposes the reallocation of project savings and partial balances as listed on **Attachment 2** and described further below:

Facility Repairs & Master Plan Bond Consulting: Project 11-09 is noted as completed with savings of \$78,558 in the chart above. Staff is proposing reallocating these dollars for the following purposes:

\$38,200 to fund a variety of facility improvements including additional fire code and hazardous material testing dollars expended in the completion of San Antonio Club as part of Project 10-22. These reallocated dollars will be reassigned to the San Antonio Club Project budget to be subsequently closed.

\$40,000 to fund bond consulting services for Project 08-14 "Community Center Project Master Plan." At the June 19, 2008 City Council meeting, Council appropriated dollars as part of this project to fund legal counsel, and financial and survey professional services to assist in developing a finance plan for the development of the Community Center Master Plan. The consultant team of Charles Heath/TBWB, Godbe Research, Northcross, Hill, and Ach, and Jones Hall were recommended by the management team following a

February 28, 2012 Fiscal Year 2011-2012 Mid-Year CIP Status Update Page 4

competitive evaluation process with several consultant teams. These funds were allocated to the General Master Plan account and the proposed \$40,000 reallocation requested herein is necessary to complete this assignment.

**Document Management Systems:** A portion of Project 09-21, \$35,000 out of a balance of \$90,000, is proposed for reassignment towards a citywide document management initiative with a focus on developing an efficient and easy-to-use electronic search engine for core legislative and public records documents. This action will allow the City Clerk to develop a Request for Proposal and bring the results back to Council for contract approval. A new project description for this project, Project 12-17 "Citywide Document Management Systems," is included for approval as **Attachment 3.** 

Annual Special Projects: An additional \$250,000 is reallocated from project savings to be used for project contingencies and other CIP project uses that may arise. Four 2010 and 2011 CIP projects with resulting savings have been identified as the source for these reallocated funds.

## FISCAL IMPACT:

The fiscal impact of this CIP update is to replenish nearly \$1 million in fund balances, \$432,371 to the CIP Fund and \$543,134 to the Sewer Fund as a result of completed project savings and defunding actions. CIP Fund savings of \$329,156 is proposed for reallocation per **Attachment 2** and no Sewer Fund reallocations have been proposed.

## **ALTERNATIVES:**

Council can accept, deny or modify staff's CIP recommendations and/or request further information.

Attachment 1
Capital Improvement Project Status Report December 31, 2011 - Mid-Year Review

1,268,789 31% 1,690,141 22%	12.5					
_		2,160,000	2%		Prior	
		1,848,825	6%	. ω	02-03	
. 0%		•	0%	0	03-04	
2			0%	0	04-05	
9,460 96%		247,150	4%	2	05-06	
280,501 90%		2,796,000	4%	2	06-07	
122,388 93%		1,866,230	9%	Cī	07-08	
4,760,581 18%	4.	5,781,566	15%	æ	08-09	
3,256,252 52%	ω	6,763,062	11%	6	09-10	
2,556,520 11%	2,5	2,869,611	21%	1	10-11	
3,519,894 0%	<u>3</u>	3,527,500	28%	15	11-12	Distribution By Year
Balance % Remaining Expended	Bal. Rema	Project Budget	% Count	Count	Fiscal Year	

e cal	Count	% Count	Project Budget	Balance Remaining	% Expended
12	15	28%	3,527,500	3,519,894	0%
7	<u>-</u> 1	21%	2,869,611	2,556,520	11%
-10	6	11%	6,763,062	3,256,252	52%
-09	œ	15%	5,781,566	4,760,581	18%
-08	Οī	9%	1,866,230	122,388	93%
07	2	4%	2,796,000	280,501	90%
9	2	4%	247,150	9,460	96%
6	0	0%			0%
04	0	0%	•		0%
03	ω	6%	1,848,825	1,268,789	31%
rior	_	2%	2,160,000	1,690,141	22%
	3				
	53	100%	27,859,944	17,464,526	37%

196,500 2,712,577 680,952 122,388 280,501 6,452

4,079,629

3,519,894 2,556,520 3,256,252 4,760,581

3,008

280,501 9,460 0 122,388

956,989 1,400,541 **7,545,348** 

0 1,268,789 1,690,141 17,464,526

윾

Sewer

External

Total

2,020,997 1,870,340 543,675

615,500 489,680

Active Projects Balance - Funding Sources

2	Average Per Month
58	Twenty Four Months
52	Eighteen Months
33	Past Year
17	Past Six Months
9	Past Quarter
	Number of Projects Completed Per Period

Distribution By Type

Annual

Streets
Facilities
Parks
Sewer
Other

53 11 10 5 2 17 8

15% 32% 4% 9% 19% 21%


1,424,111 13,408,931 1,695,125 2,773,000 5,541,150 3,017,627

1,416,226 8,352,131 1,347,341 451,042 4,438,020 1,459,766 \$17,464,526

1% 38% 21% 84% 20% 52% 52%

\$27,859,944

All Projects On Hold Co
spos
posii
138 Completed
Open



Funding Sources

CIP - Project is to be funded using the City's available Capital Improvement Fund balance in line with adopted Capital projects

Sewer - Project is to be funded using the City's rate driven Sewer enterprise operations

Restricted - Project is funded through special revenue funds, state or federal restricted funding, grants, donations and/or contributions

Scope - This Schedule reports on active and Capital projects that have been adopted and/or completed in a current or prior budget year

Attachment 1
Capital Improvement Project Status Detail Report
December 2011 - Mid-Year Report

SERVICE CATEGORY CIP#

PROJECT TITLE

PROJECT
ADOPTION PREMARY ASSIGNED
YEAR STAFF ENGINEER

BUDGET

EXPENDED ESTIMATED INCEPTION TO: START DATE DATE (MMYR)

% SPENT PHASE PROJECT STATUS

CIP

EXTERNAL

							Amidai Projects	Annual Projects											Other Projects	Other Brokers	40									Sewer	,				Parks	2	Infrastructure	17														
01212	01209	CIZUB	70210	01203	01202			04407	NI MIN	2 5	3 -	01118	00930	00923	00921	00814	00813	00717	00316	21500		01210	01202	01204	01117	01115	01114	01104	01014	00612		01214	00920	00707	00611	0,000	01008		01122	01120	01119		01027	01026	01023	01011	00922	00934	00933	00817	00816	00325
Traffic Sign Replacement	Annual Special Projects and Studies	Annual News Projects	Annual ACA Scheening	Annual Conciete Aspair	Anticatoring	Bungungan Janus Kunun	A Partie ACA Accessioning	Approx ADA Approximit	100 ty		Office Completions Coage	NDDES Compliance Desire	Demolition of 400 Main Street	Police Records Mamt & Dispatch System	Public Works/Finance Document Archiving	Community Center Project Master Plan	Regional Public Safety Interoperability & Emergency Communications	Storm Drain System Master Plan	Financial System Upgrade	Emergency Operations Center Ungrade		Sewar Collection System Upgrade	ATTITUTE OF WELL ALIES	Annual Sewer Main Repairs	Sewer Master Plan Update	Fallen Leaf Lane Sewer Main Replacement	Sewer Main Replacement - Phase II	Annual Sewer Main Repair	South Sewer Main Replacement - Phase I	Sewer Metering Stations		Roslia Park Playeround	Parks Master Plan	Rosita Park & Right of Way	San Antonio Club Playground Renovation	Con Charles (And Contained Charles of the	San Antonio Road Construction (Streetcone)		Traffic Signs Replacement	Grant Rd Pathway Bryant to Altamead	Portola Ave Sidewalk	Pederikan Master Bion	First Street Streetscape Construction (Formerly First Street	Downtown Intersections Construction (Formerly First Street)	First Street Utility Undergrounding - Phase II	Bicycle Transportation Plan Update	First Street Utility Undergrounding - Phase 1	Homestead Road Safety Improvements	Miramonte Ave & Covington Road Traffic Signal	Loyola Corners Streetscape Design	First Street Streetscape Deskin	Rehabilitate Portland Avanue Bridge
																	nunications																																			
	2		2 6	2012	3 h	3 6 6	3 :	2011	1015	9019	2012		_						2003			2012		2012					2010			2012				1.	2008		l.		2011						2009		_		2008	
2	James	- 1		ī :	1	Ī	Î	3	000000	lamas	iamas		Dave	Tuck	1	James	Tuck !	Jim	Russ	1			3 5	Ē	: <u>`</u>	뉽	Jim	ij	<b>a</b>			# 3	Jon	Brian	Beverly		James		iñ	₹ :	<b>7</b>	Ē	Dave	Dave	Dave	din :	Dave	ī <u>ā</u>	ij	Dave	CÓ.	3
Aida	Atda	Alua	A 200			200	2	3			Corry	larv	Michelle		Aida			Adam				Larry	Lality	Larry	Larry	Aida	Aida	Aida	Aida	Larry		Adam					Ē		Kathy	Larry	arry	Adam	Ì			Kathy	Valid	Adam	Kathy		Hirbory	Adam
50,000	50,000	70,000	25,000	115,000	200,000	75,000	650 000	200 111	3.017.627	15,000	75,000	70,000	288,000	1,064,000	102,262	672.365	10,000	306.000	315.000	100 000	5 541 150	942 000	333,000	369,000	150,000	430,000	1,172,500	358,000	1,172,500	236,150	2 773 000	103,500	71,500	2,490,000	11.000	1.695.125	345,125	13,408,931	50,000	88.000	51 000	25,000	2,231,337	1,894,225	240,000	75,000	2.952.000	417,804	250,000	230,790	607,850	1 433 825
-				<b>-</b>		<b>.</b>		7 885	1 557.861	6 604		0	229,656	81,778	12,210	654.024	7,649	269.168	223,523	72 25	1.103.130	0	133	57.	117,627	40,849	53,256	28,428	628,825	233,142	2 321 958		71,079	2,246,331	4.548	347.784	345,202	5,056,800	48,500	4.598	11 948		1,219,001	1,575,136	8,276	72,991	141.045	89,726	0	156,942	580.025	283 263
STUZ Summer 2012			75 000 Summer 2011	115 000 Winter 2012	200 000 Est 2011	75 000 Winter 2012		201 226 Eall 2010		8 397 Fall 2011	75 000 Winter 2012	70 000 Spring 2011	58,344 Summer 2010	982,222 In Process	90,052 In Process		2,351 In Process		91,477 In Process		- 1	942,000 Fall 2011	376,429 Fall 2011				1,119,244 Summer 2010			3,008 Under Const.		103,500 Spring 2012	421 Fall 2010	243,669 Summer 2011	6.452 Fall 2010	1.347.341	(77) In Process				39 052 Winter 2011						2.810.955 Summer 2010				27.925 Summer 2010	
  -	,						. ;	4%	52%	44%	•	. ;	80%	8%	12%	97%	76%	88%	71%	795.7	20%	' 2	2 2	2 .	78%	45%	45%	45%	54%	99%	84%		99%	90%	41%	21%	100%	38%	97%	5%	23%		55%	93%	3%	97%	2 %	21%		68%	95%	200
U%	20%	2 6	2 2	3%	200	20,2	9592	50%		40%	0%	8%	90%	0%	82%	95%	76%	85%	71%	7657		2%	10%	908/	90%	95%	95%	95%	80%	95%	1	75%	85%	95%	75%	2	95%		99%	15%	20%	50%	80%	95%	3%	95%	%2B	80%	8%	85%	95%	7997
0%	0 %	6 8	200	18.	79CF	196	30%	18%		40%	0%	3%	%06	9	82%	100%	76%	85%	71%	7027		* 5	26.95	350	90%	33%	33%	33%	87%	97%	10.00	26% %0	85%	97%	75%	2	95%		99%	5%	18%	20%	40%	95%	3%	95%	%28	28%	3%	80%	%c2	2000
ž	5 6	s a	7	à à			5	B		A i	è	ð	ð	ð	ð	ę	×.	ð	A 3	×		8 8	5 8				Đ	ð	ð.	ð		A S	유	۸	ð	П	8 8	ı						ç	ð	B				A i		
Not started	Ploject Oliderway	Verious return resuces	Various NTMD legues	in Design	in Design	Descrip	b Decim	In Design Const in Spring 2012		Project Underway	Project Underway	ln Design	Building Removed Site Improvements Underway	Vendor Agreement in process	In Design	Closed pending final Invoicing	Closed and remaining funds to be transferred to 00923	Sludy Only	Business Licensing Installed - Grant Tracking Underway	Closed and remaining funds to be transferred to 00923		in Design	in Constitution	T Desire	In Design (Study)	In Design	In Design	In Design	In Construction	In Construction		noi Started	Presented At Council Study Session on Feb 14, 2012	In Construction	Under Construction-Near Complete	1 0000	n Design		Study	In Design	In Design	in Design	Under Construction	Closed Pending Final Detail Work & Payments	UUD Formation Completed - Awaiting PGE Approval	In Design (Study)	in Constitution  Restoration work in coordination w/streetscape work	n Design	In Design	On Hold pending SCC Bridge Design	Phase B construction documents under development	la Design & Environmental Studies
00,000	50.00	50,000	75 000	0	300 000	0	425,000	0	477.544	8.397	75,000	70,000	58,344	0	90,052	18.341	2,351	36.832	91,477	26 740	1				. 0		0	0	0 (	0	250 125		0	243,669	6.452	1,347,341	(7)	2,609,160	1,500	50.000	000,00	76 000	1,012,336	119,089	231,724	2,009	218.955	300	250,000	73,848	27 925	103 573
										0	0 1	0	0	0	0	0	0	0 (	٥.	3	4 435 012	942,000	370,429	369,000	32,373	389,151	1,119,244	329,572	543,675				0	0	۰			-	0	0 (				0	0	0 .	<b>-</b>	. 0	0			
				115.000	į	75 000	225 000	201 226	982.222					982 222							4									3 008	200. 10	103,500						5,742,971		33,402	ž	276,000	;				500,005	328,078			686'996	0.00,000

Attachment 1
Capital Improvement Project Status Detail Report
December 2011 - Mid-Year Report

	SERVICE CATEGORY CIP#
00408 008709 00815	CIP#
AG-Cachie - In Construction OHACH Nebt funding preserved OHACH Nebt funding preserved OHACH Nebt funding preserved OHACH Nebt funding preserved OHACH Nebt funding fund Individual Caches OHACH Nebt funding funding funding Caches AK-Campaled - Return dollars to fund belaince  AK-Campaled - Return dollars to fund belaince  Funding Sources  Funding Sources OHACH Nebt funded using the City sandable Capital Improvement Fund balance OHACH Project is to be funded using the City sandable Capital Improvement Fund balance OHACH Project is to be funded using the City sandable Capital Improvement Fund balance OHACH Project is to be funded through sain or federal restricted funding, grants, domain Sewer Popiet is to unded through sain or federal restricted funding, grants, domain Restricted Growthstare Cantor  ON ACT OF THE TOWN OF THE	PROJECT TITLE.  Status Codes  MCAND Status - in Design
Cachire. In Construction HAOn Hold funding preserved HAOn Hold funding preserved P-Cumplesed - Pending Final Review L.Classed-Ratum collans to fund balance It.Classed-Ratum collans to fund balance in line with adopted Capital properties It.Classed-Ratum collans to funded through state or federal restricted apprehens teastfelted - Popied is to be funded through state or federal restricted funding, grants, donations and/or contributions teastfelted - Popied is funded through state or federal restricted funding, grants, donations and/or contributions teastfelted - Popied is funded through state or federal restricted funding, grants, donations and/or contributions teastfelted - Popied is funded through state or federal restricted funding, grants, donations and/or contributions teastfelted - Popied is funded through state or federal restricted funding, grants, donations and/or contributions teastfelted - Popied is funded through state or federal restricted funding, grants, donations and/or contributions teastfelted - Popied is contributed funding, grants, donations and/or contributions teastfelted - Popied is contributed funding, grants, donations and/or contributions	PROJECT PHIARY ASSIGNED ADOPTION FRIMARY ASSIGNED YEAR STAFF ENGINEER
iza sa 1 112 sa 1 118 sa 1 118 ca 2 15 ca 2 27 ca 2	8UNGET 27,859,944
51,945 59,341 14,607	
77,946 Funded On Hold 138,660 Funded On Hold 15,000 Funded On Hold 507,383 Funded On Hold 207,000 Funded On Hold	EXPENDED ESTRATED.  INCEPTION TO START DATE % SPENT PHASE PROJECT STATUS  10,395,418 17,464,526 37%  Scope - This Schedule presents indise Capital projects that have been adopted in a current of prior budget years
40% 0%	% SPEN 37%
100% 100% 0% 0%	ENT PHASE PROJECT STATUS
100% 20% 0% 0%	PROJECT
<u> </u>	STATUS or prior Budg
On Hold Pending Civic Center Improvements Pending Council Discussion & Action Pending Park Master Papa Project Panding Park Master Panding Area Council Park Master Panding Area Council Panding Area	COMMENTS
77,546 138,660 15,000	CIP 5,484,166
267.393	8EWER 4,435,012
227,000	EXTERNAL 2 7,545,348
	prop process and

Attachment 2 Proposed Project Reallocations

2,558	0	0	0	40,000	36,000	(76,000) 36,00				Subtotal
	40,000			40,000				CIP		Community Center Project Master Plan (Bond Consultants)
	14,000				14,000			CIP		San Antonio Club - Asbestos Sampling & Monitoring
	22,000				22,000			CIP		San Antonio Club - Fire Alarm Systems
2,558	(76,000)					(76,000)	<b>78,558</b> (76,000)	CIP	Closed	Project 11-09 "Annual Special Projects and Studies" Savings:
Savings	Fiscal Impact		acilities	11-09 10-22 08-14 Facilities Streets	10-22	11-09	Project Status Funding Dept Savings	Funding	Project Status	Proposed Project Savings Reallocations
				То			From			

		From				_	10		
Proposed Project Reallocations	Project Status	Funding De	Dept Savings	10-09	11-03 11-08	3 11-10	12-09	Fiscal Impact	Fiscal Remaining mpact Balance
Projet 10-09 "El Monte Avenue Bicycle Lane" Savings	Closed	CIP	50,418	(50,418)				(50,418)	,
	Closed		57,664		(57,664)			(57,664)	1
Project 11-08 "Annual NTMP Projects" Savings	Closed	-	67,980		(67,980)			(67,980)	
Project 11-10 "Biennial Slurry Seal" Savings	Closed		74,894			(74,894)		(73,938)	956
Reallocation to Project 12-09 " Annual Special Projects & Studies"		CIP					250,000 250,000	250,000	
Subtotal				(50,418)	(50,418) (57,664) (67,980) (74,894) 250,000	) (74,894)	250,000	0	956
							i		
Savings Reallocation Total						(326,956)			
	_				1	i			
			From			To			
	Project							Fiscal	Fiscal Remaining
Proposed Project Reallocations	Status	Funding De	Dept Savings	09-21	12-18	Facilities	Streets	Impact	Balance
Project 09-21 "P Works/Finance Document Archiving" Balance	Active	CIP	<b>90,052</b> (30,000)	(30,000)				(30,000)	60,052
Newly Created Project 12-18 "Citywide Document Imaging"		CIP			30,000			30,000	
Subtotal				(30.000) 30.000	30.000	0	0	0	60.052

## ATTACHMENT 3

## CITYWIDE DOCUMENT MANAGEMENT PROJECT

## **DESCRIPTION:**

This project continues the work initiated under the prior named P Works/Finance Document Archiving Project that dealt primarily with an imaging and archival process for the Building and Planning Department maps. This newly created project will focus on the assessment, selection and implementation of a citywide document management system with a focus on key legislative and public record documents and the installation of a citywide search engine tool that is scalable, easily distributed and web enabled.

## **COST SUMMARY:**

Consulting and Software	\$35,000
Total Estimate	\$35,000

## **POTENTIAL FUNDING SOURCES:**

Capital Improvement Fund*	\$35,000
Total Potential Funding Sources:	\$35,000

<sup>\*</sup> Transfers from CIP's 09-21

## IMPACT ON ANNUAL MAINTENANCE AND OPERATION COSTS:

Minimal and to be built into the annual operating budget.

## **ALTERNATIVES:**

An alternative is to not proceed and seek other solutions.

## **ATTACHMENT 4**

TO: Valorie Cook Carpenter, Mayor

Members of the City Council

FR: Douglas J. Schmitz, City Manager

DATE: 28 February 2012

RE: CIP: 2012-13

## RECOMMENDATION

Instruct staff to not solicit during the spring from the Commissions or the community additional new CIP projects.

## BACKGROUND

The City currently has 52 active CIP projects totaling \$27,187,579. If the 16 listed projects in the CIP for 2012-13 remain unchanged and are activated as of 1 July, there will be approximately 68 active projects, give or take a few that could be completed during the balance of the existing fiscal year.

Our past practice has been for the staff to solicit from the Commissions in March-April of each spring projects the Commissions would like included in the five-year CIP for Council's consideration in June when it receives and reviews the proposed capital projects.

I am recommending that the Council instruct staff to not solicit from Commissions during the coming spring additional new CIP projects. In addition to the 68 probable active projects as of the commencement of the new fiscal year in July, the CIP has a listing of 30 unscheduled/unfunded projects identified on page 77 of the CIP.



## Maintenance Services Department One North San Antonio Road Los Altos, California 94022-3087 (650) 947-2785 Fax (650) 947-2739

March 11, 2011 Mr. Bruce H. Wolfe **REGIONAL WATER QUALITY CONTROL BOARD** San Francisco Bay Region 1515 Clay St., Suite 1400 Oakland, CA 94612

SUBJECT: CITY OF LOS ALTOS -

SANITARY SEWER MANAGEMENT PLAN (SSMP)

2010 AUDIT ANNUAL REPORT

Dear Mr. Wolfe:

This letter is submitted by the City of Los Altos, in conjunction with the Sanitary Sewer Management Plan (SSMP) Audit Report for the Year 2010.

The audit report summarizes activities performed during 2010 in accordance with the City of Los Altos' SSMP dated June of 2008. The SSMP was prepared in compliance with the requirements of the San Francisco Bay Regional Water Quality Control Board (RWQCB) pursuant to Section 13267 of the California Water Code. Also, the State Water Resources Control Board (SWRCB) requires all public wastewater collection system agencies in California with greater than one mile of sewers to be regulated under General Waste Discharge Requirements (GWDR). Therefore, City of Los Altos' SSMP is intending to meet the requirements of both the RWQCB and the Statewide GWDR.

## Contents of the Annual Audit Report

The goals of this Annual Audit Report are to: 1) document implementation of our SSMP and the year 2010 work plan; 2) evaluate program results for continuous improvements; and 3) share this information with other Co-permittees, municipal decision-makers, and the public.

### **Program Highlights and Accomplishments**

The City of Los Altos continued to implement our Sanitary Sewer Management Plan (SSMP) to the maximum extent practicable during the year 2010. Some brief program highlights of our many accomplishments during the year 2010 are described below.

The City continued to aggressively implement its sanitary sewer maintenance and repair program. The Sanitary Sewer Master plan dated 2004 and the CCTV Video Review and Manhole Condition Assessment done by V&A on August 2009 identified the different locations where existing sanitary sewer lines needed to be spot repaired, rehabilitated or replaced.

Some highlights of our sewer capital improvement projects include:

- Replacement of the existing 6-inch sewer mains with the 8-inch mains crossing under Foothill Expressway using the jack and bore method. The final construction cost of this project was \$276,037.50.
- The design for the replacement of the sewer line that runs underneath the Hale Creek box culvert at Mountain View Avenue was completed in December 2010. This sewer replacement will be performed as part of the Santa Clara Valley Water District (SCVWD) Permanente Creek Flood Protection Project in the Spring of 2012. Even though the construction of this sewer line will be part of the SCVWD project, the construction of the sewer line will be done using City funds through a cost sharing agreement with the District. The estimated construction cost for this project is \$34,100.
- We are also under construction for the upgrade and relocation of the Pine Lane Sewage Lift Station and its projected time of completion is April 2011. The construction contract is in the amount of \$496,877.
- In 2010, as part of our sewer pipeline condition assessment program, the City conducted televising inspections of approximately 152,000 feet of various sanitary sewer lines. The sewer lines ranged in size from 6 inches up to 39 inches and were in various locations throughout the City of Los Altos. The final construction cost was \$113,262.59.
- The City performed root foaming in approximately 280,000 feet of various sanitary sewer pipes ranging in size from 6 inches up to 15 inches. The intent of the root foaming project is to kill the root growth present in the lines and to inhibit root regrowth and sewer line intrusion without permanently damaging the vegetation producing the roots and without disrupting water treatment plant processes. The final construction cost was \$219,683.39
- The construction phase of three projects called "the Annual Sewer Spot Repairs, Sewer Main Corrosion Rehabilitation and the Sewer Main Replacements S1 PCR-Phase 2 Projects" will start at the end of January 2011. The construction contract for these three projects is in the amount of \$1,126,620.

• The design for the South Sewer Main Replacement Phase I was completed and project is currently out for advertisement. The project scope of work includes, but is not limited to potholing of existing utilities, point repairs of existing 15" VCP Sanitary Sewer Mains, pipe bursting of approximately 3,700 feet of existing 15" VCP sanitary sewer mains with 20"O.D. HDPE pipe, disconnecting and reinstating approximately 50 lateral connections, traffic control, and bypass pumping of sanitary sewer flow. The estimated construction cost is \$1,272,125.

In addition, the City's Sewer Maintenance Division maintained cleaning schedules of problem sewer lines on 30, 60 and 90-day periods. Also, they completed cleaning of the remaining sanitary sewer system (up to 12" lines) in the past 18-month period. In FY10-11 budget, authorization was made to replace our 10 year old sewer combination flushing and vacuum truck with a new 2011 Combination vacuum/flushing truck at the cost of \$308,000.

### Sewer Maintenance Division Highlights

- Sewer Main Line Cleaning
  - o 30 day cleaning schedule: 150,180 linear feet flushed
  - o 60 day cleaning schedule: 103,805 linear feet flushed
  - 90 day cleaning schedule: 78,916 linear feet flushing
  - O Quadrant flushing program: 257,747 linear feet
- California Water Environment Association Certificate holders and levels: Grant Gabler – Grade IV, Michael Ramon - Grade IV, Martin Herrera - Grade III, Emerio Esquivez - Grade III, Rangel Reynoso - Grade III, Matt Estrella - Grade I

### 2010 Sanitary Sewer Overflows

Date	Location	Overflow Amount (Gallons)	Overflow Recovered (Gallons)	Mainline SSO	City Lateral SSO	Event ID#
3/19/2010	Lyell St.	35	35	X		750804
5/15/2010	Cuesta Dr. X S. Clark Ave.	275	275	X		752480
10/29/2010	1037 Crooked Creek Dr.	35	35	X		758245
11/12/2010	5 May Ln.	_10	10	X		758602
11/24/2010	805 Parma Way	25	0	X		758893
12/23/2010	2057 Grant Rd.	680	680	X		759869

### **Continuous Improvement Activities**

The City continues to address challenges encountered in implementation of improvements to its SSMP operations with the existing staff. Overall, the program is being implemented consistently throughout the City and is effective in reducing SSO's.

The City's Maintenance Services Department maintains appropriate flushing schedules for sewer lines servicing commercial and restaurant areas and is able to quickly respond to blockage due to the FOG causes. Sewer maintenance personnel responding to a sewer call, are still passing out a brochure titled: "What Every Property Owner Needs to Know about Sewer System Maintenance and Preventing Sewer Backups". This was developed by the Association of Bay Area Governments (ABAG). A follow up letter which advises them to begin a preventative maintenance program for their lateral is also sent as well as plastic pan scraper that was developed by the Palo Alto Regional Water Quality Control Plant.

Our municipal code requires that any commercial facility that has a kitchen and where food is served shall have a grease trap. In 2010, the City conducted 15 grease trap inspections at various restaurants throughout the City. Follow up letters were sent to each business noting deficiencies and steps needed to correct them.

I welcome your review of this Annual Audit Report and any comments that you might have to offer that would help the City improve the managing of the program. If you have any questions, please contact me at (650) 947-2879.

Sincerely,

Brian I. McCarthy

Maintenance Services Manager

Attachment 1 – 2010 SSMP Audit

Attachment 2 – 2010 SSO's

Attachment 3 – FY10-11 Enterprise Fund Budget

Attachment 4 – FY10-11 Capital Improvement Status Report Summary

### CITY OF LOS ALTOS Sewer System Management Plan (SSMP) 2010 Annual Audit Report

The purpose of the Annual SSMP Audit is to evaluate the effectiveness of the City of Los Altos SSMP and to identify deficiencies, if any, and steps to correct them. The audit is submitted pursuant to the San Francisco Bay Regional Water Quality Control Board's Sewer System Management Plan Development Guide, July 2005.

**Directions**: Please check **YES** or **NI** (needs improvement) for each question. If **NI** is answered for any question, describe the updates/changes needed and the timeline to complete those changes in the "Description of Scheduled Updates/Changes to the SSMP" section on Page 5 of this form.

		YES	NI
EL	EMENT 1 – GOALS		
A.	Are the goals stated in the SSMP still appropriate and accurate?		
EL	EMENT 2 ORGANIZATION		
A.	Is the Engineering and Maintenance Services Key Staff Telephone List		
Α.	current?		
В.	Is the Sanitary Sewer Overflow Responder Telephone List current?	$\boxtimes$	
C.	Is Figure 1 of the SSMP, entitled "City Organization Chart," current?	$\boxtimes$	
D.	Are the position descriptions and accurate portrayal of staff	$\boxtimes$	
D.	responsibilities?		
E.	Is Table 2 of the SSMP, titled "Chain of Communication for Reporting		
L.	and Responding to SSOs," accurate and up-to-date?		Ш
EL	EMENT 3 – OVERFLOW EMERGENCY RESPONSE PLAN		
	Does the City's Sanitary Sewer Overflow and Backup Response Plan		
A.	establish procedures for the emergency response, notification, and	$\boxtimes$	
	reporting of sanitary sewer overflows (SSOs)?		
	Are Sewer Maintenance Division staff and contractor personnel		
В.	appropriately trained on the procedures of the Sanitary Sewer Overflow	$\boxtimes$	
	and Backup Response Plan?		
	Considering performance indicator data in the Annual SSO Report, is the		
C.	Sanitary Sewer Overflow and Backup Response Plan effective in handling	$\boxtimes$	
	SSOs in order to safeguard public health and the environment?		

EL	EMENT 4 – FATS, OILS, AND GREASE (FOG) CONTROL PROGRA	4M			
A.	Does the Fats, Oils, and Grease (FOG) Control Program include efforts to				
Δ.	educate the public on the proper handling and disposal of FOG?				
	Does the City's FOG Control Program identify sections of the collection				
В.	system subject to FOG blockages, establish a cleaning schedule and				
	address source control measures to minimize these blockages?				
	Are requirements for grease removal devices, best management practices				
C.	(BMP), record keeping and reporting established in the City's FOG				
	Control Program?		<u> </u>		
D.	Does the City have sufficient legal authority to implement and enforce the	$\boxtimes$			
	FOG Control Program?				
E.	Is the current FOG program effective in minimizing blockages of sewer		П		
	lines resulting from discharges of FOG to the system		<b>└</b>		
	EMENT 5 1 FOAL AUTHORITY				
	EMENT 5 – LEGAL AUTHORITY	1 1			
	es the SSMP contain excerpts from the current City of Los Altos Municipal C	oae			
	rumenting the City's legal authority to:				
A.	Prevent illicit discharges?				
В.	Require proper design and construction of sewers and connections?		<u> </u>		
C.	Ensure access for maintenance, inspection, or repairs for portions of the lateral owned or maintained by the City?				
<u> </u>					
D.	Limit discharges of fats, oil and grease?				
Е.	Enforce any violation of its sewer ordinances?		<u> </u>		
	TATALT C. MEAGLIDEG AND ACTIVITIES				
	EMENT 6 – MEASURES AND ACTIVITIES				
	Collection System Maps		<u> </u>		
A.	Does the SSMP reference the current process and procedures for	$\boxtimes$			
	maintaining the City's sewer collection system maps?				
В.	Are the City's sewer collection system maps complete, current, and	$\boxtimes$			
	sufficiently detailed?				
	Resources and Budget				
	Does the City allocate sufficient funds for the effective operation,				
C.	maintenance and repair of the wastewater collection system and is the	$\boxtimes$			
	current budget structure documented in the SSMP?		L		
	Prioritized Preventive Maintenance				
D.	Does the SSMP describe current preventive maintenance activities and the	$\boxtimes$			
	system for prioritizing the cleaning of sewer lines?		_ <del>_</del>		
_	Based upon information in the Annual SSO Report, are the City's				
E.	preventive maintenance activities sufficient and effective in minimizing	$\boxtimes$			
- 1	SSOs and blockages?				

	Scheduled Inspections and Condition Assessments					
F.	Is there an ongoing condition assessment program sufficient to develop a capital improvement plan addressing the proper management and protection of infrastructure assets? Are the current components of this program documented in the SSMP?					
	Contingency Equipment and Replacement Inventory					
G.	Does the SSMP list the major equipment currently used in the operation and maintenance of the collection system and document the procedures of inventory management?					
Н.	H. Are contingency equipment and replacement parts sufficient to respond to emergencies and properly conduct regular maintenance?					
•	Training					
I.	Is the training calendar current?	$\boxtimes$				
J.	Does the SSMP document current training expectations and programs within the City's Sewer Maintenance Division?	$\boxtimes$				
	Outreach to Plumbers and Building Contractors					
K.	Does the SSMP document current outreach efforts to plumbers and building contractors?	$\boxtimes$				

		YES	NI
EL	EMENT 7 – DESIGN AND PERFORMANCE STANDARDS		
A.	Does the SSMP contain current design and construction standards for the installation of new sanitary sewer systems, pump stations and other appurtenances and for the rehabilitation and repair of existing sanitary sewer systems?		
В.	Does the SSMP document current procedures and standards for inspecting and testing the installation of new sewers, pumps, and other appurtenances and the rehabilitation and repair of existing sewer lines?		
EL	EMENT 8 – CAPACITY MANAGEMENT		
A.	Does the City of Los Altos Sanitary Sewer Master Plan evaluate hydraulic deficiencies in the system, establish sufficient design criteria and recommend both short and long term capacity enhancement and improvement projects?		
В.	Does the City's Capital Improvement Plan (CIP) establish a schedule of approximate completion dates for both short and long-term improvements and is the schedule reviewed and updated to reflect current budgetary capabilities and activity accomplishment?		

	·	YES	NI
EL	EMENT 9 – MONITORING, MEASUREMENT, AND PROGRAM MODIFICATIONS		
A.	Does the SSMP accurately portray the methods of tracking and reporting selected performance indicators?	$\boxtimes$	
B.	Is the City able to sufficiently evaluate the effectiveness of SSMP elements based on relevant information?	$\boxtimes$	
EL	EMENT 10 – SSMP AUDITS		
A.	Will the SSMP Audit be submitted to the Regional Water Board by March 15 <sup>th</sup> of the year following the end of the calendar year being audited?	$\boxtimes$	
EL	EMENT 11 – COMMUNICATION PROGRAM		
A.	Does the City effectively communicate with the public and other agencies about the development and implementation of the SSMP and continue to address any feedback?	$\boxtimes$	



### BRIEFING NOTES

DATE:

December 3, 2010

TO:

City Council

FROM:

Russell J. Morreale, Finance Director

SUBJECT: Capital Improvement Project Status Report (CIP) - November, 2010

Attached please find a CIP status report update through November 2010. This is a preliminary view of the mid-year results for CIP activity. Budget to actual dollars reflect full activity through November 30<sup>th</sup> and status updates are current up to the date of this report. This report also reflects all 10-11 adopted projects and adjustments to date. This report is intended to provide a timely, relevant, and complete status update on the progress made on approved and active capital projects.

The "Capital Improvement Project Status Summary Report" includes a graphical display of the total inventory of active projects with an indication of how many have been completed. We are pleased to report that at this point 97 of the total 182 projects have achieved a completed status with 12 others having been deferred. In terms of status, please note the following:

- As of November 2010, 73 projects remain open and active. The total value of all outstanding projects equals \$25.8 million - 39% CIP funded - 25% Sewer funded - and 36% subject to external or State subvention funding.
- Per Council direction, the Rosita Park funding now reflects the use of available Park In Lieu funding and the Dog Park remains in the plan and is been deferred to 11-12.
- The report detail now presents active projects only for ease of presentation completed detail is available upon request.

In so far as this report presents a project status update it does not project available fund balances and reserves needed to support capital projects planned for the future. Those discussions evolve during future operating and CIP budget reviews and discussions. At that time we can address the long-term funding patterns and needs for citywide facilities, maintenance, and improvements as we update our long term financial plan.

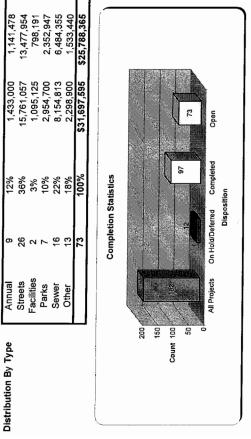
### Attachments:

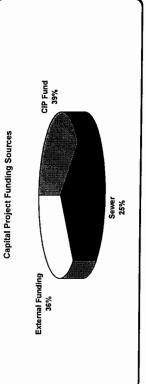
- Capital Improvement Project Status Summary Report
- Capital Improvement Project Status Detail Report

# Capital Improvement Project Status Summary Report November 2010

			Active Proj	Active Projects - Budget Status	S	
	Fiscal Year	Count	% Count	Project Budget	Balance Remaining	% Expended
Distribution By Year	10-11	23	32%	5,282,500	5.053.012	4%
	09-10	18	25%	7,974,900	7.219.274	%6
	60-80	15	21%	8,389,692	7,412,854	12%
	07-08	7	10%	2,224,528	513.294	72%
	20-90	4	2%	3,570,000	2.430.018	30%
	02-06	7	3%	247.150	14 008	94%
	04-05	0	%0			2
	03-04	0	%0	•	•	•
	02-03	က	4%	1,848,825	1.323.974	28%
	Prior	1	1%	2,160,000	1,821,933	16%
		73	100%	31,697,595	25.788.365	48%

Active	Active Projects Balance - Funding Sources	e - Funding Sou	Irces
CIP Funding	Sewer Funding	External Funding	Total
937,720	2,775,061	1,340,230	5.053.012
5,503,441	1,226,226	489,607	7.219.274
857,780	2,316,443	4,238,630	7.412.854
349,676	163,617	•	513,294
1,831,054		598,964	2.430,018
11,000	•	3,008	14,008
	•		0
	•	•	0
331,221		992,753	1,323,974
289,600	•	1,532,333	1,821,933
10,111,493	6,481,348	9,195,524	25,788,365
39%	72%	36%	100%





20% 14% 27% 20% 33%

1,433,000 15,761,057 1,095,125 2,954,700 8,154,813 2,298,900 \$31,697,595

12% 36% 3% 10% 22% 18%

9 26 27 7 116 113

Annual Streets Facilities Parks Sewer Other

Distribution By Type

Funding Sources

CIP Funded - Project is to be funded using the City's available Capital Improvement fund balance in line with adopted Capital projects

Sewer Funded - Project is to be funded using the City's rate driven Sewer enterprise operations

Restricted Funding- Project is funded through special revenue funds, state or federal restricted funding, grants, donations and/or contributions

Scope - This Schedule reports on active and Capital projects that have been adopted and/or completed in a current or prior budget year

### Capital Project Status Detail Report November 2010

							מו לי הו ה							
			PROJECT	Sec. 25.		EXPENDED	ESTIMATED							
SERVICE CATEGORY	RY CIP#	PROJECT TITLE	ADOPTION YEAR	PRIMARY STAFF	IN: BUDGET	О	START DATE BALANCE (MM/YR)	% SPENT PROJECT		STATUS	COMMENTS	SEWER		EXTERNAL
												uli rowden ro		DNING
		OPEN & ACTIVE PROJECTS												
Traffic& Streets	00220	Fremont Avenue Bridge Replacement	2002	Eip	2,160,000	338,067	1	16%	26%	1	nvironmental Initial Study 30day period	200 000	,	4 500 000
	00718	Traffic Signal Controller & Cabinet Replacement	2003	E :	1,433,825	247,499		17%	26%		Environmental Initial Study 30day period	193.573		992,533
	00816	First Street Streetscape Design	2008	E C	276,000	18,088		%	77%	AC L	Under Construction	257,912		0
	00817	Loyola Corners Streetscape Design	2008	Dave	230.790	129 114	189,809 Summer 2010	%69	82% 80%		In Final Constrution Design	189,809	0	0
	00933	Miramonte Ave & Covington Road Traffic Signal	2009	Ë	250,000	0		R.00	%0% 0%	A 4	In Construction Design	101,676	0	0
	00934	Homestead Road Safety Improvements	2009	Ë	417,804	49,369		12%	2,86		okali Exploing Design Alternatives In Design	250,000	0 (	0
	51 700	Pedestrian Safety Improvements @ Various Safe Routes to S Grant	2007	Ë	498,000	468,671		94%	%66		Pending Acceptance	30 320		368,435
	20800	Pedestrian Duck Buttons at Internations	2008	Ę,	636,000	82,390		13%	30%		In Design	63,600		400 040
	00922	First Street Utility Undergounding-Descu	2009	탈	241,488	221,680		95%	94%	_	Under Construction	00,50		19 808
	01009	El Monte Avenue Birvole Lane	2009	Lave	2,952,000	83,553		3%	75%		In Construction	276,447	. 0	2.592.000
	01011	Bicycle Transportation Plan Update	2010	<u> </u>	86,000	8,428	77,572 Fall 2010	10%	38%		Under Construction	77,572	0	0
	01012	Collector Street Traffic Calming	2010	į	400,000	7 090	30,279 N/A	29%	35%		In Design (Study)	53,279	0	0
	01013	Audible Pedestrian Signals	2010	티	180,500	103.321	382,010 Spring 2011	% Z L	8.70		n Design	0	0	392.010
	01015	Collector Traffic Calming Master Plan	2010	Ë	110,000	0		e .	40%	2 4	Under Construction	0	0	77,179
	01023	First Street Utility Undergrounding - Phase II	2010	Dave	240,000	7,530		3%	3%		Engineer engaged; UUD Formation Completed	110,000	0 0	0 0
	01026	Circl Street Street Street	2010	Dave	1,694,225	77,541		2%	%0		Spring 2011 Construction	1616.684		-
	01111	First Street Sureriscape Construction (Formerly First Street)  Homestead Road Mediens & Parks	2010	Dave	2,117,475	0			%0		Construction Documents Being Developed	2,117,475		0
	01112	San Antanto Road Resurfacing	0102	Ē <u>E</u>	216,000	0 (			2%		Under Design. Funding for Design Only	0		216,000
	DH 113	Safe Routes Ta School Project	2010	E	435,000		289,000 Fall 2010		<b>%</b> 3	9 9	Under Design	0	0	289.000
	01118	Padestian Master Plan 20 5	2010	트	25,000				80		New FY10-11 CIP. Awaiting Grant Funding	43,500	0	391,500
	01116	Portole Ave Sidewalk	2010	mil	51,000				8 80		New FY10-11 CIP	25.000	0 0	0
	121 PO	CHRIST CONTROL BY AND TO A TRANSPORT	2010	rij :	88,000	0			%0	SN	New FY10-11 CIP	20 000	<b>.</b>	90.15
26	201146		2010	Ë	20,000	0	50,000 Fall 2010		2%	_	in Design (Study)	50.000		36,000
Facilities		ı			15.761.057	2 283 103	13 477 054	440						
	00819	San Antonio Rd Streetscape Design	2008	James	345,125		48.191 in Process	86% 86%	95%	1	Construction Design	6,027,925		7,450,029
Dorbe	01008	- [	2010	Fil	750,000	0		3,	888	8 8	In Construction Design	48.191	0 0	0 0
an un	00611	San Antonio Cith Diavaround December	0000		1,095,125	296,934	798,191	27%				798,191	-	
	00707	Rosita Park & Right of Way	2002	Beverly	11.000	0		•	%0		Plans and specs to developed in Jan 2011	11.000	0	-
	00920	Parks Master Plan	2009	Joh	71.500	51349	2,091,703 Summer 2011	16%	25%		Construction to commence Jan 2011	1,492,739	0	598,964
	01017	Park Land Acquisition	2010	James	130,000	134,583	(4,583) TBD	104%	15%		Administrative Uraft Submitted Redwolf Shoun Daily Directored - Directored April 2014	0 (	0	20,151
	01020	History House Renovation	2009	Beverly	31,000	0	31,000 Fall 2010	;	%		Neumon Strough Faut Putchased - Buaget Closed 10-11 Plans and specs to developed in Jap 2011	15.500	0 0	(4.583)
*	01022	San Antonio Club Rehabilitation Garden House ADA Compliance	2010	Beverly	171,200	11,546	159,654 Fall 2010	2%	%	8	Bids have been distributed to be opended Dec 15 2010	159.654	0 0	15,500
Sewer			2010	Beverly	50,000	5,978	44,022 Fall 2010	12%	%06	ı	Near Completion	19.022	0	25,000
	00612	Sewer Metering Stations	2006	Ei,	236.150	233 142	3.008 Under Const	7000	0707	ľ		1,697,914	0	655,032
	00801	Asbestos Concrete Pipe Sewer Main Replacement	2008	Ē	359,243	349.503		% Z 6	8,66		Under Construction	0 (	0	3.008
	90800	Sewer Main Replacement-Sewar Master Plan Project PCR A. Phase I	2008	ᄩ	455,000	335,386	119,614 Under Canst,	74%	%66	Y S	Under Construction		9,740	0 0
	00926	Annual Sewer Main Repair	2008	<u> </u>	216,420	182,156		84%	38%	_	Under Construction		34,264	
	00928	Sewer Main Corrosion Rehabilitation Project A	2009	ĘĘ	874 690	75 905	709 795 Summer 2010	14%	36%		Under Construction	0	460,386	0
	00929	Sawer Main Replacements - Sawer Master Plan Project	2009	Ē	543,000	48,119		8 % n 6	36%	۲ کا کا کا	Under Construction	0 0	98,785	0
	00937	Pine Lane Sewer Pump Station	2009	Fig	636,000	73,609		12%	38%	_	Under Construction	D C	1881	0 0
	01003	Annual Sewer Main Repair South Sewer Main Replacement - Dhase I	2010	탈	348,000	253,729		73%	989		Ph#1 In Canst, Ph #2 in Design	,	94,271	0
	01104	Araual Sewer Main Repair	2010	<b>=</b> =	358 000	40,545	1,131,955 Winter 2010 358 000 Summer 2010	3%	32%	9 g	In Design	1,1	31,955	0
	01105	Annual Sever Main Vided	2010	Ē	343,000	179		. %	33%		in Design		58,000	0
	D-1106	Annual Sewer Rook Foaming.	2010	Ë	322,000	260		%0	33%		in Design		342,821	0 0
	01114	Sawer Main Replacement Phase	2010	<u>F</u>	1,172,500	0			%		In Design	-	1 172 500	
12	71110	Sewer Master Plan Undate	2010	Ę <u>.</u>	430,000	0 (			% :	Q :	In Design		430,000	0
Other Projects			200	5	8.154.813	1 670 458	150,000 Fall 2010	2000	1%		In Design (Study)	0 1	150,000	0
	00315	Emergency Operations Center Upgrade	2003	Tuck	100.000	59 069	40 931 In Process	50%	0562	1		اُف	481,348	3,008
	00316	Financial System Upgrade	2003	Russ	315,000	218,283		%69 %69	%69 %69	\$ \$	Awarung Technology Link to PD Business Lic Implementation & Enhancements Underway	40,931	0 0	0 0
	71,00	Storm Drain System Master Plan	2007	Ē	306,000	254,926		83%	%59		Study Only	51.074		
	00916	regional Fuoric Salety Interoperability & Emergency Communications Housing Element	2008	Tuck	10,000	0 07	10,000 In Process	. 700	%0		Technology Upgrade Design Phase	10.000	0	0
						2		Q.70	8.00 0.00		Council endorsed Pending State Review	27.407	0	0

### Capital Project Status Detail Report November 2010

PROLECTITIE					Noven	November 2010								
Public Workshiftshired Document Archiving   2009   Tuck   724,000   1274   72,226   Photosess   10%   50%   AD   In Dashed System Design Plasas   10%   1274,000   1274   127,226   Photosess   10%   50%   AD   In Dashed System Design Plasas   10%   1274   127,2726   Photosess   10%   20%   AD   In Dashed System Design Plasas   10%	# dio	PROJECT ADOPTION YEAR		(A)	XPENDED SEPTION TO DATE	2000	ESTIMATED START DATE (MM/YR)	% SPENT PR	% tollect_st	ATUS	COMMENTER	Taumin dio		EXTERNAL
1, 1, 1, 1, 1, 1, 1, 1, 1, 1, 1, 1, 1,											Schuller	OIP FUNDED		FUNDING
December of the Name of the		2009	<u>.</u>	404 400	40.700									
Demoition of 400 Main Street   2009   Unix   734,000   1,274   732,728   Process   745   Pro				2, 1	10,120	93,58U IN	Process	10%	20%		Progress	009 600	•	
10   10   10   10   10   10   10   10		5002	CK	734,000	1,274	732,726 In	Process	%0	7%0		Selection Contract Co	000'56	-	
1010   Municipal Service Central English of State St	_	2009	ave.	288 000	450 953	434 447					dealed System Design Phase	0	•	732.726
Historia Resources Relating System - Phase II   2010   James   10,000   13,885   2054 Fall 2010   64%   45%   AC   Integrates   2011   James   10,000   6.316   31,824   41,830   64%   45%   AC   Integrates   3,824 Fall 2010   Mm   70,000   6.316   31,824 Fall 2010   Mm   70,000   6.316   31,824 Fall 2010   Mm   70,000   6.316   31,824 Fall 2010   Mm   70,000   6.316   31,830 Fall 2010   Mm   70,000   6.316   70,000 Fall 2010   Mm   70,000   71,940   71,940 Fall 2010   71,944	_		Print/ lim	000	50,00	131,147	ummer 2010	84.46			Iding removed site improvements underway	131 147	•	
Citif   Pubpe   Complete   Comp				240,000	13,865	226,135 Fa	all 2010	%9	30%	-	der Construction	1000	•	
11   12   12   13   14   15   15   15   15   15   15   15			amas	10,000	6.376		3   2010	64%	45%			220,133	•	
	*	2010	<u>s</u>	70.00				5	2		ologiess	3,624	0	
1,500   Annual NIVIP Projects   1,500   Annual NIVIP Projects   1,500   Annual NIVIP Projects   1,500   1,50	X			00'0	•	מ'חחח פל	pring 2011		80	_	w FY10-11 CIP. Awa Completion of SD Master Plan	70.00	•	
100	4. 04103		ames	15,000	0	15,000 Fa	all 2010		10%	Ī	W FY10-11 CIP	0000	•	
100   Annual NTMP Projects   2010	27.140	2010	uck	35,000	0	35 000 Fg	112010		7004			15,000	0	
10006   Annual Name Projects   2010   Jim   50,000   21,004   228,800   Projects   42%   AC   Committed to Intersection Design & Opp EIR Study   108,567   Projects   228,800   Projects   Proj				2 208 000	Yes Ash	7 500			200	Ì	ilvery and installation is expected in late Dec or early Jan	35,000	0	
1007 Annual Special Projects and Studies   2010   Jimm   50,000   21,403   195,007   21,402   28%   7%   AC   Committed to Interesting Conference on Design & Ope EIR Study   108,507   0   104,007   104,00		l		200,000	004,007	1,533,440		33%				800 744		730 %0
Colin Arministrate Registration   Colin Arministrate Project   Colin Arm			Ē	20,000	21,040	28,960 In	Process	42%	%0	ľ	be used as needed for NTMP projects	1000		135,12
10177 Arminal State Residencing   2010   Jim   548,000   228,050   316,850   Fall 2010   47%   36%   AC   Undercontour measuration Design & Opp Elik Study   108,567   0	0.000		ames	150,000	41,433	108.567 TF	20	28%	70%		the latest of th	78,350	5	
143,200   1,000   1,	U1101 Annual Street Resultating	2010	ju,	548 000	220 050	240 050	2000	207	2 6		minimed to mier section Design & Opp EIR Study	108,567	0	
1,000	01102 Annual Street Striping	2010	Į.	20 000		000000	2010	42.70			der Construction	149,220	0	169,730
1,107 Airclas   1,108   1,109   1,10	01103 Annual Contrate Repair	2010		000	•	000'00	0102 116				Design, Const. in Spring 2011	50.000	-	
Control of the American Support   Cont	01107 Amusi ADA Accessibility	0102	E .	000,061	0	150,000 Fa	all 2010		1%		Design, Const. in Spring 2011	150 000		
2010 Jim 75,000 0 75,000 TBD - 0% NS To be used as needed for NTMP projects 75,000 0 100,000 TBD - 0% NS Available for Studies 100,000 0 100,000 TBD - 1% AD In Design. Const. in Spring 2011 1433,000 0 225,000 0 225,000 0 225,000 0 225,000 0 225,000 0 225,000 0 225,000 0 225,000 0 225,000 0 225,000 0 225,000 0 225,000 0 225,000 0 0 225,000 0 0 225,000 0 0 225,000 0 0 225,000 0 0 225,000 0 0 225,000 0 0 225,000 0 0 225,000 0 0 225,000 0 0 0 225,000 0 0 0 0 0 0 0 0 0 0 0 0 0 0 0 0 0	Diths Armal NTMs Design	70107	Ε.	82,000	0	85,000 Fa	all 2010		1%		Design, Awaiting County Funding Support	9	9 0	
Control   Cont	graphs:	2010	E	75.000	0	75 000 TE	2		700			•	>	82,00
01110 Birthful State Suing Stell 2010 Jm 225,000 0 1000 0	01109 Annual Spacial Projects and Studies		ame	100 000		00000	2 2		8		be used as needed for NIMP projects	75,000	0	
225,000 Fall 2010 - 1% AD In Design, Const. in Spring 2011 125,000 0 1,433,000 231,522 1,141,478 20% 1% AD in Design, Const. in Spring 2011 125,000 0 1,433,000 230 231,535 5,009,230 25,788,365 19% 19% 10,111,493 6,481,348 9	01110 Blennial			000'00'	•	100,000	D.	,	%0		silable for Studies	100 000	c	
1,433,000 291,522 1,141,478 20% 786,748 0 786,748 0 10,111,493 5,909,730 25,788,365 19% 19% 10,111,493 6,481,348 9		ı	E	225,000	۰	225,000 Fe	JI 2010			_	Design, Const. in Spring 2011	125 000		0000
31,697,595 5,009,230 25,788,365 19% 10,111,493 6,481,348 9	73			1,433,000	291,522	1,141,478		20%				786 748		25.43
04°, 04,0			3	1,697,595	5,909,230	25,788,365		19%				40 444 400		2,400
										l		10,111,483	6,481,348	9,195,52

Scope - This Schedule presents those Capital projects that have been adopted in a current or prior budget years

Status Codes
NS-Not Samed
AD-Active - in Design
AC-Active - in Construction
CH-On Hold Unding preserved
CH-Compilede - Panding Frinal Review
CL-Closed: Return delians to fund balance
XX-Cancelled - Return delians to fund balance

Funding Sources

CIP Funded - Project is to be funded using the City's available Capital Improvement fund balance in line with adopted Capital projects
Sewer Funded - Project is to be funded using the City's rate driven Sewer enterprise operations
Sewer Funded - Project is to be funded using the City's rate driven Sewer enterprise operations
Restricted Funding- Project is funded through state or foderal restricted funding, grants, donations and/or contributions

## FUNDED - ON HOLD

	410 755	138 650	15.000 0	0 267.393 0	0 0 227.090	273,415 267,393 227,000
	Hold Pending Civic Center Improvements	ending Council Discussion & Action	ending park master plan project	Pending Amendment of Agreement with Los Altos Hills	inding results at County	
	£	OH Pe	OH P	OH Pe	OH Pe	
	100%	20%	%0	%0	%0	
	4 30%	%0 PI	, P	%5 PI	, P	14%
	On Hold	Funded On Hold	Funded On Hold	Funded On Hold	Funded On Hold	
	119,755	138,660 F	щ. і	-	_	909'497
	51,945			14,507	0	760'071
	171,700	198,000	15,000	282,000	963.900	College
		Dave		, .	DEVELLY	
Chr. Lat. Lay.	Deduced Consultation Color	2009 Control Grant Park Journal Trail	Parallel Sewer Main on Maddalena Ave	Dog Park (Deferred to 11-12 CIP)	SACK	and the second s
	5	, č	ŏ	ŏ	9	



### Maintenance Services Department One North San Antonio Road Los Altos, California 94022-3087 (650) 947-2785 Fax (650) 947-2739

January 3, 2011

Bruce H. Wolfe, Executive Officer

California Regional Water Quality Control Board, San Francisco Bay Region
1515 Clay Street, Suite 1400

Oakland, CA 94612

ATTN:: Michael Chee

SUBJECT: ANNUAL REPORT OF SANITARY SEWER OVERFLOWS FOR CALENDAR YEAR 2010

Dear Mr. Wolfe,

The purpose of this letter is to report the Sanitary Sewer Overflows (SSOs) that occurred in the City of Los Altos sanitary sewer system during the period January 1, 2010 through December 31, 2010. This report is submitted pursuant to the requirements included in the San Francisco Bay Regional Water Quality Control Board letter, New Requirements for Reporting Sanitary Sewer Overflows dated November 15, 2004.

### Number and Size of SSOs

The total number of SSOs for the reporting period was six. All of the SSOs were associated with gravity sewers. All SSOs were associated with dry weather conditions and none were associated with wet weather conditions. The sizes of SSOs are summarized as shown on Table 1.

Table 1

Size of SSO (gallons)	Number	Percent of Total by Number
Greater than or equal to 1,000	0	0%
From 100 to 999	2	33%
From 10 to 99	4	67%
Less than 10	0	0%
Total	6	100%

Bruce Wolfe 2010 SSO Report Page 2

The volume of spills contained and returned to the sewer system, as well as the volume reaching waters of the State is shown in Table 2.

Table 2. Volume of SSOs

	Volume (gallons)	
Total volume contained and returned to sewer system for treatment	1034	98%
Total volume reaching waters of the State	. 1	Less than 1%
Total volume not contained but not reaching waters of the State (everything else)	25	2%

Two of the SSOs exceeded 100 gallons in volume. This table does not include SSOs that occurred from private sewer laterals within the Los Altos jurisdiction that were caused by conditions in privately owned laterals or on private property. The property owners are responsible for the operation and maintenance of those sewer service laterals.

### Cause of SSOs

The predominant cause of SSOs during the period of this report was roots, grease and debris. The distribution of SSOs by cause is shown in Table 3.

Table 3. Causes of SSOs

Cause of SSO	Number	Percent of Total
Blockage:		<u> </u>
Roots	2	33.3%
Grease	2	33.3%
Debris	2	33.3%
Debris from Laterals		

Bruce Wolfe 2010 SSO Report Page 3

Vandalism		
Animal Carcass		
Construction Debris		
Multiple Causes		
Subtotal for Blockage	6	100%
Infrastructure Failure (Pump Failure)		
Inflow and Infiltration		
Electrical Power Failure		
Flow Capacity Deficiency		
Natural Disaster		
Bypass		
Cause Unknown		
Total	6	

### Location of SSOs

The six SSOs in Los Altos occurred in a variety of locations throughout our seven square miles of responsibility. Five of the blockages were in the 6" vitrified clay pipe in residential collector mainlines with the probable cause being roots, grease or debris (see table). The other SSO was in an eight inch easement collector mainline with the stoppage caused by grease.

### Status of Development of Sewer System Management Plan (SSMP)

All elements of the SSMP have been completed and approved by the City Council. We've also completed a system wide Sewer Master Plan that address the hydraulic aspects of the system and provides a 20 year capital program for sewer system improvements and maintenance.

Bruce Wolfe 2010 SSO Report Page 4

### Other Information

The City's Engineering Services Division again conducted an aggressive chemical root control program and is continuing to systematically televise the entire system to aid in our ongoing maintenance efforts. The Engineering Services Division and Maintenance Services Department have worked cooperatively to reduce the number of SSOs this past year. We have experienced fewer SSOs this year as a result of our preventative maintenance program of cleaning, inspecting and root-foaming sewer lines.

### Certification

I certify under penalty of law that this document and all attachments are prepared under my direction or supervision in accordance with a system designed to assure that qualified personnel properly gathered and evaluated the information submitted. Based on my inquiry of the person or persons who managed the system, or those persons directly responsible for gathering the information, the information submitted is, to the best of my knowledge and belief, true, accurate, and complete. I am aware that there are significant penalties for submitting false information, including the possibility of fine and imprisonment for knowing violations

Sincerely,

Brian J. McCarthy

Maintenance Services Manager

cc: MS ESM



### Maintenance Services Department One North San Antonio Road Los Altos, California 94022-3087 (650) 947-2785 Fax (650) 947-2739

March 10, 2010

Mr. Bruce H. Wolfe **REGIONAL WATER QUALITY CONTROL BOARD** San Francisco Bay Region 1515 Clay St., Suite 1400 Oakland, CA 94612

SUBJECT: CITY OF LOS ALTOS -

SANITARY SEWER MANAGEMENT PLAN (SSMP)

2009 AUDIT ANNUAL REPORT

Dear Mr. Wolfe:

This letter is submitted by the City of Los Altos, in conjunction with the Sanitary Sewer Management Plan (SSMP) Audit Report for the Year 2009.

The audit report summarizes activities performed during 2009 in accordance with the City of Los Altos' SSMP dated June of 2008. The SSMP was prepared in compliance with the requirements of the San Francisco Bay Regional Water Quality Control Board (RWQCB) pursuant to Section 13267 of the California Water Code. Also, the State Water Resources Control Board (SWRCB) requires all public wastewater collection system agencies in California with greater than one mile of sewers to be regulated under General Waste Discharge Requirements (GWDR). Therefore, City of Los Altos' SSMP is intending to meet the requirements of both the RWQCB and the Statewide GWDR.

### Contents of the Annual Audit Report

The goals of this Annual Audit Report are to: 1) document implementation of our SSMP and the year 2009 work plan; 2) evaluate program results for continuous improvements; and 3) share this information with other Co-permittees, municipal decision-makers, and the public.

### Program Highlights and Accomplishments

During the year 2009 the City of Los Altos continued to implement our Sanitary Sewer Management Plan (SSMP) to the maximum extent practicable. Some brief highlights of our many accomplishments during the year 2009 are described below.

The City continued to aggressively implement its sanitary sewer maintenance and repair program. The Sanitary Sewer Master Plan dated 2004 identified the different locations where existing sanitary sewer lines needed to be spot repaired, rehabilitated or replaced. Our Engineering Services Division list of Capital Projects related to sewers is show in Attachment 4 - City of Los Altos Capital Project Status Report, December 2009.

Some highlights of our sewer capital improvement projects include the design for relocation and upgrade of an old sanitary sewer pump station that is located close to a creek bank and will be located in a much safer position. We are also under construction for a sewer assessment district for a recently annexed neighborhood of 27 homes which will allow them to connect to sanitary system and eliminate their need for septic usage. In 2009 as part of our sewer pipeline condition assessment program, the City conducted televising inspections of approximately 194,000 feet of sanitary sewer pipe. Also, the City performed root foaming in approximately 280,000 ft of sanitary sewer pipe.

The City informs each of the property owners that may be affected by the proposed repair projects and many of their contractors initially by a letter explaining the necessity of these projects. After the property owners receive the letters, they contact the project managers and maintenance departments so they can get more information as far as schedule and impact to their properties. The City is responsive when receiving calls and letters from the residents.

In addition, the City's Sewer Maintenance Division maintained cleaning schedules of problem sewer lines on 30, 60 and 90-day periods. Also, they completed cleaning of the remaining sanitary sewer system (up to 12" lines) in the past 18-month period. Currently our Maintenance Services Department has six CWEA certified maintenance workers with three at Grade IV; two at Grade II and one at Level I.

City of Los Altos had 12 SSO's in 2009, nine that where in sewer mainlines and three in City laterals. Maintenances efforts have been increased on these lines as well repair work to prevent reoccurrences.

### **Continuous Improvement Activities**

The City continues to address challenges encountered in implementation of improvements to its SSMP operations with the existing staff. Overall, the program is being implemented consistently throughout the City and is effective in reducing SSO's.

The City's Maintenance Services Department maintains appropriate flushing schedules for sewer lines servicing commercial and restaurant areas and is able to quickly respond to blockage due to the FOG causes. A new education program has also been implemented

where maintenance personnel responding to a sewer call, hand out a brochure titled: "What Every Property Owner Needs to Know about Sewer System Maintenance and Preventing Sewer Backups". This was developed by the Association of Bay Area Governments (ABAG). A follow up letter which advises them to begin a preventative maintenance program for their lateral is also sent as well as plastic pan scraper that was developed by the Palo Alto Regional Water Quality Control Plant.

Our municipal code requires that any commercial facility that has a kitchen and where food is served shall have a grease trap. The City has concluded that a more pro-active inspection program is appropriate. Right now we are responding to grease traps on a complaint basis. The City is establishing a process to begin routine inspection and enforcement of the food service facility ordinance.

I welcome your review of this Annual Audit Report and any comments that you might have to offer that would help the City improve the managing of the program. If you have any questions, please contact me at (650) 947-2879.

Sincerely,

Brian J. McCarthy

Maintenance Services Manager

Attachment 1 – 2009 SSMP Audit

Attachment 2 – 2009 SSO's

Attachment 3 – FY09-10 Enterprise Fund Budget

Attachment 4 – FY09-10 Capital Improvement Status Report Summary

Attachment 5 – Sewer Maintenance Division 2009 Highlights

### CITY OF LOS ALTOS MAINTENANCE SERVICES DEPARTMENT Attachment 5

### **2009 Sewer Maintenance Division Highlights**

- 30 day total flushed: 183,840 ft.
  60 day total flushed: 118,878 ft.
  90 day total flushed: 92,312 ft.
- Repairs by Sewer Maintenance Division: 4 Lateral repairs, 4 Mainline repairs, 2 Manhole repairs
- **Quadrant flushing program**: 423,375 ft.
- Sanitary Sewer Manholes raised: 19
- California Water Environment Association Certificate holders and levels: Grant Gabler –Grade IV, Michael Ramon - Grade IV, Martin Herrera - Grade III, Emerio Esquivez - Grade III, Rangel Reynoso - Grade III, Matt Estrella - Grade I
- SSO Report: See attached document
- Lateral televising by Sewer Maintenance Division:: 126 total private laterals televised
- Mainline televising by Sewer Maintenance Division: 11,486 ft.

Customer service response cards (See example card below)



Our goal is to provide prompt, reliable, and professional service to our residents.

Please complete our survey so we can assist you better in the future. Thank You.

Check as Appropriate							
	Strongly Agree	Agree	Disagree	Strongly Disagree			
City employee was courteous and helpful.							
City employee was knowledgeable about my problem.							
City employee arrived in a timely manner.							

222 response cards mailed out with 99 returned. Out of the 99 returned we had 277 "Strongly Agree" responses, 12 "Agree" responses, and 3 "Disagree" responses.

### CITY OF LOS ALTOS Sewer System Management Plan (SSMP) 2009 Annual Audit Report

The purpose of the Annual SSMP Audit is to evaluate the effectiveness of the City of Los Altos SSMP and to identify deficiencies, if any, and steps to correct them. The audit is submitted pursuant to the San Francisco Bay Regional Water Quality Control Board's Sewer System Management Plan Development Guide, July 2005.

**Directions**: Please check **YES** or **NI** (needs improvement) for each question. If **NI** is answered for any question, describe the updates/changes needed and the timeline to complete those changes in the "Description of Scheduled Updates/Changes to the SSMP" section on Page 5 of this form.

		YES	NI
ELI	EMENT 1 – GOALS		
A.	Are the goals stated in the SSMP still appropriate and accurate?	$\boxtimes$	
EL	EMENT 2 ORGANIZATION		
A.	Is the Engineering and Maintenance Services Key Staff Telephone List	$\boxtimes$	
A.	current?		Ш
B.	Is the Sanitary Sewer Overflow Responder Telephone List current?	$\boxtimes$	
C.	Is Figure 1 of the SSMP, entitled "City Organization Chart," current?	$\boxtimes$	
D.	Are the position descriptions and accurate portrayal of staff	$\boxtimes$	
D.	responsibilities?		
E.	Is Table 2 of the SSMP, titled "Chain of Communication for Reporting	$\boxtimes$	
L.	and Responding to SSOs," accurate and up-to-date?		
EL	EMENT 3 – OVERFLOW EMERGENCY RESPONSE PLAN		
	Does the City's Sanitary Sewer Overflow and Backup Response Plan		
A.	establish procedures for the emergency response, notification, and	$\boxtimes$	
	reporting of sanitary sewer overflows (SSOs)?		
	Are Sewer Maintenance Division staff and contractor personnel		
B.	appropriately trained on the procedures of the Sanitary Sewer Overflow	$\boxtimes$	
	and Backup Response Plan?		
	Considering performance indicator data in the Annual SSO Report, is the		
C.	Sanitary Sewer Overflow and Backup Response Plan effective in handling	$\boxtimes$	
	SSOs in order to safeguard public health and the environment?		

EL	EMENT 4 – FATS, OILS, AND GREASE (FOG) CONTROL PROGRA	M	
A.	Does the Fats, Oils, and Grease (FOG) Control Program include efforts to	$\boxtimes$	
71.	educate the public on the proper handling and disposal of FOG?		
	Does the City's FOG Control Program identify sections of the collection		
B.	system subject to FOG blockages, establish a cleaning schedule and	$\boxtimes$	
	address source control measures to minimize these blockages?		
	Are requirements for grease removal devices, best management practices	_	
C.	(BMP), record keeping and reporting established in the City's FOG	$\boxtimes$	
	Control Program?		
D.	Does the City have sufficient legal authority to implement and enforce the		$\boxtimes$
D.	FOG Control Program?		
E.	Is the current FOG program effective in minimizing blockages of sewer	$\boxtimes$	
E.	lines resulting from discharges of FOG to the system		
EL	EMENT 5 – LEGAL AUTHORITY		
Do	es the SSMP contain excerpts from the current City of Los Altos Municipal C	ode	
	umenting the City's legal authority to:		
A.	Prevent illicit discharges?	$\boxtimes$	
B.	Require proper design and construction of sewers and connections?	$\boxtimes$	
	Ensure access for maintenance, inspection, or repairs for portions of the		
C.	lateral owned or maintained by the City?		Ш
D.	Limit discharges of fats, oil and grease?	$\boxtimes$	
E.	Enforce any violation of its sewer ordinances?		
	•		
EL	EMENT 6 – MEASURES AND ACTIVITIES		
	Collection System Maps		
	Does the SSMP reference the current process and procedures for		
A.	maintaining the City's sewer collection system maps?		
Ъ	Are the City's sewer collection system maps complete, current, and		
B.	sufficiently detailed?		
	Resources and Budget		
	Does the City allocate sufficient funds for the effective operation,		
C.	maintenance and repair of the wastewater collection system and is the	$\boxtimes$	
	current budget structure documented in the SSMP?		
	Prioritized Preventive Maintenance		
	Does the SSMP describe current preventive maintenance activities and the		
D.	system for prioritizing the cleaning of sewer lines?		
	Based upon information in the Annual SSO Report, are the City's		
E.	preventive maintenance activities sufficient and effective in minimizing	$\boxtimes$	
	SSOs and blockages?		

	Scheduled Inspections and Condition Assessments				
F.	Is there an ongoing condition assessment program sufficient to develop a capital improvement plan addressing the proper management and protection of infrastructure assets? Are the current components of this program documented in the SSMP?				
	Contingency Equipment and Replacement Inventory				
G.	Does the SSMP list the major equipment currently used in the operation and maintenance of the collection system and document the procedures of inventory management?	$\boxtimes$			
H.	Are contingency equipment and replacement parts sufficient to respond to emergencies and properly conduct regular maintenance?	$\boxtimes$			
	Training				
I.	Is the training calendar current?	$\boxtimes$			
J.	Does the SSMP document current training expectations and programs within the City's Sewer Maintenance Division?	$\boxtimes$			
	Outreach to Plumbers and Building Contractors				
K.	Does the SSMP document current outreach efforts to plumbers and building contractors?	$\boxtimes$			

		YES	NI
ELI	EMENT 7 – DESIGN AND PERFORMANCE STANDARDS		
A.	Does the SSMP contain current design and construction standards for the installation of new sanitary sewer systems, pump stations and other appurtenances and for the rehabilitation and repair of existing sanitary sewer systems?		
В.	Does the SSMP document current procedures and standards for inspecting and testing the installation of new sewers, pumps, and other appurtenances and the rehabilitation and repair of existing sewer lines?		
ELI	EMENT 8 – CAPACITY MANAGEMENT		
A.	Does the City of Los Altos Sanitary Sewer Master Plan evaluate hydraulic deficiencies in the system, establish sufficient design criteria and recommend both short and long term capacity enhancement and improvement projects?		
B.	Does the City's Capital Improvement Plan (CIP) establish a schedule of approximate completion dates for both short and long-term improvements and is the schedule reviewed and updated to reflect current budgetary capabilities and activity accomplishment?		

		YES	NI
ELI	EMENT 9 – MONITORING, MEASUREMENT, AND PROGRAM		
	MODIFICATIONS		
A.	Does the SSMP accurately portray the methods of tracking and reporting	$\boxtimes$	
A.	selected performance indicators?		
В.	Is the City able to sufficiently evaluate the effectiveness of SSMP	$\boxtimes$	
D.	elements based on relevant information?		
ELI	EMENT 10 – SSMP AUDITS		
٨	Will the SSMP Audit be submitted to the Regional Water Board by March	$\boxtimes$	
A.	15 <sup>th</sup> of the year following the end of the calendar year being audited?		
ELI	EMENT 11 – COMMUNICATION PROGRAM		
	Does the City effectively communicate with the public and other agencies		
A.	about the development and implementation of the SSMP and continue to	$\boxtimes$	
	address any feedback?		

### CITY OF LOS ALTOS Sewer System Management Plan (SSMP) 2009 Annual Audit Report

### **Description of Scheduled Updates/Changes to the SSMP**

Directions: For each NI answer, please describe the planned revision and indicate the date the revision will be completed. Reference the SSMP element and question number with each explanation.

Element 4 – Fats, Oils and Grease Control Program: Although our Municipal Code Section: is sufficient in regulating the FOG program, the City has concluded that a more pro-active inspection program is appropriate. Right now we are responding to grease traps problems on a complaint basis. The City is establishing a process to begin routine inspection and enforcement of the food service facility ordinance.

Appendix J
Communication Program
Element Supporting Documents

### **Appendix J Documents**

1. Partners Contact List

Partner Agency	Name	Title	Address	Tel. No.	Fax No.
Mountain View Public Works Department 903-6311	Michael Fuller	Director of Public Works Email: mike.fuller@mountainview.gov	City of Mountain View 500 Castro Street P.O. Box 7540 Mountain View, CA 94039	903-6311	962-8503
Public Services	Gregg Hosfeldt	Assistant Director of Public Works Email: gregg.hosfeldt@mountainview.gov	City of Mountain View 231 N Whisman Road Mountain View, CA 94043	903-6329	962-8079
Division 903-6329	Alison Turner	Utilities Services Manager Email: <u>alison.turner@mountainview.gov</u>	City of Mountain View 231 N Whisman Road Mountain View, CA 94043	903-6329	962-8079
Finance Department 903-6317	Suzy Niederhofer	Assistant Director Finance & Administrative Services Dept. Email: suzy.niederhofer@mountainview.gov	City of Mountain View 500 Castro Street P.O. Box 7540 Mountain View, CA 94039	903-6317	968-1786
	Patty Kong	Director Finance & Administrative Services Dept. Email:patty.kong@mountainview.gov	City of Mountain View 500 Castro Street P.O. Box 7540 Mountain View, CA 94039	903-6316	968-1786
	Jaymae Wentker	Fire Marshall Fire Department Email: jaymae.wentker@mountainview.gov	City of Mountain View 1000 Villa Street P.O. Box 7540 Mountain View, CA 94041	903-6378	962-1430

Partner Agency	Name	Title	Address	Tel. No.	Fax No.
City of Los Altos	Susanna Chan	Public Works Director/ Transportation Services Manager Email: <a href="mailto:schan@losaltosca.gov">schan@losaltosca.gov</a>	City of Los Altos 1 N. San Antonio Road Los Altos, Ca 94022-3087	947-2621	947-2732
Main Tel 947-2700		Terryann Galvan Executive Assistant, Public Works - Engineering Division Email: tgalvan@losaltosca.gov		947-2780	947-2732
Main Fax 947-2701	Christopher Lamm	Engineering Services Manager/ City Engineer Email: clamm@losaltosca.gov	City of Los Altos 1 N. San Antonio Road Los Altos, Ca 94022	947-2624	947-2732
	Kim Juran- Karageorgiou	Finance Director Email: kjuran@losaltosca.gov	City of Los Altos 1 N. San Antonio Road Los Altos, Ca 94022	947-2836	947-2731
	Aida Fairman	Associate Civil Engineer Email: afairman@losaltosca.gov	City of Los Altos 1 N. San Antonio Road Los Altos, Ca 94022	947-2603	947-2732
Stanford	Marty Laporte	Manager of Water Resources & Environmental Quality Email: martyl@bonair.stanford.edu (Cell 868-1847) http://lbre.stanford.edu/sem/Environmental_WaterEfficiency	Stanford University Facilities Operations-Utilities Division 327 Bonair Siding, 2 <sup>nd</sup> Floor MS-7270 Stanford, Ca 94305-7272	725-7864	723-3191
	Julia Nussbaum	Senior Environmental Engineer Email: juliann@stanford.edu	Stanford University Facilities Operations-Util. 327 Bonair Siding MS-7270 Stanford, Ca 94305-7270	723-9747	723-3191

Partner Agency	Name	Title	Address	Tel. No.	Fax No.
Town of Los Altos Hills	Richard Chiu	Public Works Director/City Engineer Email: rchiu@losaltoshills.ca.gov	Town of Los Altos Hills 26379 Fremont Road Los Altos Hills, Ca 94022	947-2516	941-3160
Main Tel. 941-7222	Suzanne Avila	Planning Director Email: savila@losaltoshills.ca.gov	Town of Los Altos Hills 26379 Fremont Road Los Altos Hills, Ca 94022	947-2507	941-3160
	Pak Lin	Finance Manager Email: plin@losaltoshills.ca.gov	Town of Los Altos Hills 26379 Fremont Road Los Altos Hills, Ca 94022	947-2512	941-3160
	Yulia Carter	Administrative Services Director Email: <a href="mailto:ycarter@losaltoshills.ca.gov">ycarter@losaltoshills.ca.gov</a>	Town of Los Altos Hills 26379 Fremont Road Los Altos Hills, Ca 94022	947-2515	941-3160
East Palo Alto Sanitary District Main Tel.	Kenneth C. Jones	General Manager Email: kjones@epasd.com  Moneisa Carson – Receptionist/ Administrative Assistant Email: mcarson@epasd.com	East Palo Alto Sanitary Dist 901 Weeks Street East Palo Alto, Ca 94303	325-9021	325-5173
325-9021	Rodney Ryce	Office Manager Email: <a href="mailto:rryce@epasd.com">rryce@epasd.com</a>	East Palo Alto Sanitary Dist 901 Weeks Street East Palo Alto, Ca 94303	325-9021	325-5173

Partner Agency	Name	Title	Address	Tel. No.	Fax No.
Palo Alto	Jamie Allen	Plant Manager Regional Water Quality Control Plant	City of Palo Alto 2501 Embarcadero Way Palo Alto, Ca 94303	329-2243	494-3531
	Vacant	Watershed Protection Manager	City of Palo Alto 2501 Embarcadero Way Palo Alto, Ca 94303	329-2285	494-3531
	Phil Bobel	Assistant Director, Environmental Service	City of Palo Alto 250 Hamilton Ave, Sixth Flr P.O. Box 10250 Palo Alto, Ca 94301	496-6951	494-3531
	Mike Sartor	Director of Public Works/City Engineering	City of Palo Alto 250 Hamilton Ave, Sixth Flr P.O. Box 10250 Palo Alto, Ca 94301	329-2270	329-2299
	Jackie Agustin	Senior Accountant Administrative Services Department	City of Palo Alto 250 Hamilton Ave, Fourth Flr P.O. Box 10250 Palo Alto, Ca 94301	329-2583	323-8356
	Larry Hartmann	Accountant Administrative Services Department	City of Palo Alto 250 Hamilton Ave, Fourth Flr P.O. Box 10250 Palo Alto, Ca 94301	329-2132	323-8356